

 \bigcirc

General Election	REPUBLICAI Column 1	N	DEMOCRAT Column 2	NOMINATION BY PETITION Column 3	
Governor and Lieutenant Governor Vote for One Slate	Chris CHRISTIE Kimberly M. Guadagno	7	Barbara BUONO Milly Silva	7	William ARAUJO Maria Salamanca Peace and Freedom
State Senate 23rd Legislative District Vote for One	Michael J. DOHERTY	9	Gerard R. BOWERS	9	Daniel Z. SEYLER Seyler. US
New Jersey Assembly 23rd Legislative District	Erik PETERSON	10	John VALENTINE	10	
Vote for Two	John DiMAIO	11	Ralph DRAKE	11	
Sheriff Vote for One	Frank PROVENZANO	12	Richard E. ARLINE	12	
Board of Chosen Freeholders Vote for One	Patricia WALSH	13	Keiona R. MILLER	13	
Township Committee	Bernard PANE	14	Basil SCAPERDAS	14	
Vote for Two	Staci SANTUCCI	15	Laura E. RILEY	15	


PUBLIC QUESTIONS	TO BE VOTED UPON
<section-header><section-header><text><text><section-header><text></text></section-header></text></text></section-header></section-header>	<section-header><section-header><section-header><text><text><text></text></text></text></section-header></section-header></section-header>
YES 26 NO 26	YES 26 NO

SCHOOL ELECTION - BEDMINSTER SCHOOL DISTRICT

School Election	NOMINATION BY PETITION	NOMINATION BY PETITION	NOMINATION BY PETITION	NOMINATION BY PETITION	PERSONAL CHOICE		
For Membership to the Board of Education Full Three Year Term Vote for Three	Judy CREELMAN 34	Julie GOETZ 34	Monica BURCH 34	Howard WOLKOW 34	Write In (Use keyboard below)34Write In (Use keyboard below)35		
					Write In (Use keyboard below)		


OFFICIAL MACHINE BALLOT - GENERAL ELECTION TUESDAY, NOVEMBER 5, 2013, SOMERSET COUNTY, NEW JERSEY TOWNSHIP OF BEDMINSTER

	NOMINATION BY PETITION Column 4	NOMINATION BY PETITION Column 5	NOMINATION BY PETITION Column 6	NOMINATION BY PETITION Column 7
7	Kenneth R. 7 KAPLAN Brenda Bell Libertarian Party	Jeff 7 BOSS Robert B. Thorne NSA Did 911	Steven 7 WELZER Patricia Alessandrini Green Party	Diane W. SARE Bruce Todd Glass-Steagall Now
9				



	NOMINATION BY PETITION Column 8	PERSONAL CHOICE	
7	Hank SCHROEDER Patricia Moschella Don't Look Back	7 Write In (Use keyboard below)	7
		Write In (Use keyboard below)	,
		Write In (Use keyboard below)	0
		Write In (Use keyboard below)1	1
		Write In (Use keyboard below)	2
		Write In (Use keyboard below)	3
		Write In (Use keyboard below)	4
		Write In (Use keyboard below)	5

1 Press the square \Box to the right of the candidate of your choice. A green arrow will appear					
1 Press the square □ to the right of the candidate of your choice. A green arrow will appear signifying your selection.					
2 To vote in favor of a question, press the square □ to the right of the word "YES." To vote against it, press the square □ to the right of the word "NO." A green arrow ← will appear next to your selection.					
3 To change any selection, press the square □ again. The green arrow will disappear and you may make a new selection.					
4 After you have completed all your selections, then press the cast vote button located in the lower right hand corner of the machine. This electronically records all of your votes.					
5 Part the curtains and exit the voting booth.					
WARNING that an improperly cast write-in vote will be void and not counted. When choosing a personal choice (write-in), whatever office you choose to put in a personal choice for, that is the only office to which the vote will be counted. Any improperly cast vote will not be counted. Please read the face of the ballot carefully before taking this option. Should you have any questions regarding the personal choice, please ask the district board worker before entering the voting booth.					
PERSONAL CHOICE (WRITE-IN) INSTRUCTIONS The following is a step-by-step procedure for casting a write-in vote.					
1 UPON ENTERING THE VOTING BOOTH, LOCATE THE OFFICE YOU WISH TO VOTE FOR (OFFICES WILL BE LISTED TO THE LEFT OF THE BALLOT) AND FOLLOW THIS ROW ACROSS TO THE PERSONAL CHOICE COLUMN AND PRESS THE BUTTON.					
2 A GREEN ARROW ← WILL BEGIN TO FLASH. (NOTE: THE "←" WILL CONTINUE TO FLASH UNTIL THE WRITE-IN IS COMPLETED).					
3 AT THE BOTTOM OF THE BALLOT IS THE MAROON WRITE-IN KEYPAD, WHICH IS APPROXIMATELY WAIST HIGH. TYPE IN THE FIRST NAME OF THE CANDIDATE FOR WHOM YOU WISH TO VOTE. USE THE ARROW KEY FOR THE SPACE. THEN TYPE IN THE LAST NAME. NOW PRESS "ENTER" WHICH IS LOCATED ON THE PAD.					
IF AN ERROR ON THE WRITE-IN IS MADE - BEFORE YOU PRESS "ENTER" ON THE WRITE-IN KEYPAD - PRESS THE ARROW KEY TO THE LEFT UNTIL THE ERROR IS CLEARED AND THEN RE-TYPE THE NAME. TO MAKE A SPACE, PRESS THE ARROW KEY TO THE RIGHT.					
AFTER YOU HAVE COMPLETED VOTING THE ENTIRE BALLOT, PRESS THE ORANGE					







 \bigcirc

General Election	REPUBLICAI Column 1	N	DEMOCRAT Column 2	_	NOMINATIO BY PETITIO Column 3	N	NOMINATI BY PETITIC Column 4	ON	NOMINATIO BY PETITIC Column 5	N	NOMINATIO BY PETITIO Column 6		NOMINATI BY PETITI Column	ON	NOMINATION BY PETITION Column 8		PERSONAL CHOICE
Governor and Lieutenant Governor Vote for One Slate	Chris CHRISTIE Kimberly M. Guadagno	7	Barbara BUONO Milly Silva	7	William ARAUJO Maria Salamanca Peace and Freedom	7	Kenneth R. KAPLAN Brenda Bell Libertarian Party	7	Jeff BOSS Robert B. Thorne NSA Did 911	7	Steven WELZER Patricia Alessandrini Green Party	7	Diane W. SARE Bruce Todd Glass-Steagall Now	7	Hank SCHROEDER Patricia Moschella Don't Look Back	7	7 Write In (Use keyboard below)
State Senate 21st Legislative District Vote for One	Thomas H. KEAN, Jr.	9	Michael KOMONDY	9													Write In (Use keyboard below)
New Jersey Assembly 21st Legislative District Vote for Two	Jon BRAMNICK	10	Norman W. ALBERT	10													Write In10(Use keyboard below)
Vote for Two	Nancy MUNOZ	11	Jill Anne LAZARE	11													Write In (Use keyboard below)
Sheriff Vote for One	Frank PROVENZANO	12	Richard E. ARLINE	12													Write In (Use keyboard below)
Board of Chosen Freeholders Vote for One	Patricia WALSH	13	Keiona R. MILLER	13													Write In (Use keyboard below)
Township Committee Vote for One	Carol BIANCHI	14	David FERDINAND	14	Bill CONNORS Independent	14											Write In14(Use keyboard below)

PUBLIC QUESTIONS TO BE VOTED UPON								
<section-header><section-header><text><text><section-header><text></text></section-header></text></text></section-header></section-header>	State Public Question No. 2 Constitutional Amendment To Set A State Minimum Vacage With Annual Cost Of Living Increases Obvious approve amending the State Constitution to set a State minimum varate of at least \$8.25 per hour? The amendment also requires annual increases in that rate if there are annual increases in the cost of living. District and the State Constitution sets the State minimum vacage at least in the State Constitution sets the State minimum vacage at level in effect under current law, or \$8.25 per hour, whichever is more. Colving increases would be added each year. Also, if the federal minimum vacage at level is raised above the State rate, the State rate would be raised to match federal rate. Future cost of living increases then would be added to that rate is raised above the State rate, the State rate would be added to that rate is raised above the State rate.							
YES 26 NO 26	YES 26 NO							

SCHOOL ELECTION - BERNARDS SCHOOL DISTRICT


School Election	NOMINATION BY PETITION	NOMINATION BY PETITION	NOMINATION BY PETITION	NOMINATION BY PETITION	PERSONAL CHOICE
For Membership to the Board of Education Full Three Year Term Vote for Three	Christopher VIERECK 34	John GROOT 34	Elaine KUSEL 34	Michael J. BYRNE 34	Write In (Use keyboard below)34Write In (Use keyboard below)35
					Write In (Use keyboard below)

OFFICIAL MACHINE BALLOT - GENERAL ELECTION TUESDAY, NOVEMBER 5, 2013, SOMERSET COUNTY, NEW JERSEY TOWNSHIP OF BERNARDS



1 Press the square □ to the right of the candidate of your choice. A green arrow will appear signifying your selection.						
2 To vote in favor of a question, press the square □ to the right of the word "YES." To vote against it, press the square □ to the right of the word "NO." A green arrow ← will appear next to your selection.						
3 To change any selection, press the square □ again. The green arrow will disappear and you may make a new selection.						
4 After you have completed all your selections, then press the cast vote button vote located in the lower right hand corner of the machine. This electronically records all of your votes.						
5 Part the curtains and exit the voting booth.						
WARNING that an improperly cast write-in vote will be void and not counted. When choosing a personal choice (write-in), whatever office you choose to put in a personal choice for, that is the only office to which the vote will be counted. Any improperly cast vote will not be counted. Please read the face of the ballot carefully before taking this option. Should you have any questions regarding the personal choice, please ask the district board worker before entering the voting booth.						
PERSONAL CHOICE (WRITE-IN) INSTRUCTIONS						
 The following is a step-by-step procedure for casting a write-in vote. UPON ENTERING THE VOTING BOOTH, LOCATE THE OFFICE YOU WISH TO VOTE FOR (OFFICES WILL BE LISTED TO THE LEFT OF THE BALLOT) AND FOLLOW THIS ROW ACROSS TO THE PERSONAL CHOICE COLUMN AND PRESS THE BUTTON. 						
2 A GREEN ARROW ← WILL BEGIN TO FLASH. (NOTE: THE "←" WILL CONTINUE TO FLASH UNTIL THE WRITE-IN IS COMPLETED).						
3 AT THE BOTTOM OF THE BALLOT IS THE MAROON WRITE-IN KEYPAD, WHICH IS APPROXIMATELY WAIST HIGH. TYPE IN THE FIRST NAME OF THE CANDIDATE FOR WHOM YOU WISH TO VOTE. USE THE ARROW KEY FOR THE SPACE. THEN TYPE IN THE LAST NAME. NOW PRESS "ENTER" WHICH IS LOCATED ON THE PAD.						
IF AN ERROR ON THE WRITE-IN IS MADE - BEFORE YOU PRESS "ENTER" ON THE WRITE-IN KEYPAD - PRESS THE ARROW KEY TO THE LEFT UNTIL THE ERROR IS CLEARED AND THEN RE-TYPE THE NAME. TO MAKE A SPACE, PRESS THE ARROW KEY TO THE RIGHT.						
CLEARED AND THEN RE-TYPE THE NAME. TO MAKE A SPACE, PRESS THE ARROW						
CLEARED AND THEN RE-TYPE THE NAME. TO MAKE A SPACE, PRESS THE ARROW						
CLEARED AND THEN RE-TYPE THE NAME. TO MAKE A SPACE, PRESS THE ARROW KEY TO THE RIGHT. AFTER YOU HAVE COMPLETED VOTING THE ENTIRE BALLOT, PRESS THE ORANGE						

INSTRUCTIONS FOR VOTING







 \bigcirc

General Election	REPUBLICAN Column 1	N	DEMOCRATI Column 2	С	NOMINATION BY PETITION Column 3	
Governor and Lieutenant Governor Vote for One Slate	Chris CHRISTIE Kimberly M. Guadagno	7	Barbara BUONO Milly Silva	7	William ARAUJO Maria Salamanca Peace and Freedom	7
State Senate 25th Legislative District Vote for One	Anthony "Tony" BUCCO	9	No Nomination Made)	Maureen CASTRIOTTA Buck The Parties	9
New Jersey Assembly 25th Legislative District	Michael Patrick CARROLL	10	No Nomination Made)	Jack CURTIS Principle Before Politics	10
Vote for Two	Anthony M. BUCCO	11	No Nomination Made	;	Rebecca FELDMAN Listen, Lead, Succeed	11
Sheriff Vote for One	Frank PROVENZANO	12	Richard E. ARLINE	12		
Board of Chosen Freeholders Vote for One	Patricia WALSH	13	Keiona R. MILLER	13		
Borough Council	Janet C. WAITE	14	Robert D. FRAWLEY	14	Craig LAWRENCE Best for Bernardsville	14
Vote for Two	Chris SCHMIDT	15	No Nomination Made	;		

PUBLIC QUESTIONS TO BE VOTED UPON							
<section-header><section-header><section-header><text><text><text></text></text></text></section-header></section-header></section-header>	<section-header><section-header><section-header><section-header><section-header></section-header></section-header></section-header></section-header></section-header>						
YES 26 NO 26	YES 26 NO						

SCHOOL ELECTION - SOMERSET HILLS SCHOOL DISTRICT

School Election	NOMINATION BY PETITION	NOMINATION BY PETITION	NOMINATION BY PETITION	NOMINATION BY PETITION	PERSONAL CHOICE
For Membership to the Board of Education	Donna COONS 34	Paula KURSCHUS 34	Robert J. BAKER 34	Gregory DIGIOACCHINO 34	Write In (Use keyboard below) 34 Write In
Full Three Year Term Vote for Three					Write In 35 (Use keyboard below) Write In 36
					(Use keyboard below)

OFFICIAL MACHINE BALLOT - GENERAL ELECTION TUESDAY, NOVEMBER 5, 2013, SOMERSET COUNTY, NEW JERSEY BOROUGH OF BERNARDSVILLE

	NOMINATION BY PETITION Column 4	NOMINATION BY PETITION Column 5	NOMINATION BY PETITION Column 6	NOMINATION BY PETITION Column 7
7	Kenneth R. KAPLAN Brenda Bell Libertarian Party	Jeff BOSS Robert B. Thorne NSA Did 911	Steven WELZER Patricia Alessandrini Green Party	Diane W. SARE Bruce Todd Glass-Steagall Now
9				
10				
11				
14				



	NOMINATION BY PETITION Column 8	PERSONAL CHOICE
7	Hank SCHROEDER Patricia Moschella Don't Look Back	7 Write In (Use keyboard below)
		Write In9(Use keyboard below)
		Write In (Use keyboard below)
		Write In (Use keyboard below)
		Write In (Use keyboard below)12
		Write In (Use keyboard below)
		Write In (Use keyboard below)
		Write In (Use keyboard below)

 INSTRUCTIONS FOR VOTING Press the square to the right of the candidate of your choice. A green arrow will appear signifying your selection. 								
2 To vote in favor of a question, press the square □ to the right of the word "YES." To vote against it, press the square □ to the right of the word "NO." A green arrow ← will appear next to your selection.								
3 To change any selection, press the square □ again. The green arrow will disappear and you may make a new selection.								
4 After you have completed all your selections, then press the cast vote button located in the lower right hand corner of the machine. This electronically records all of your votes.								
5 Part the curtains and exit the voting booth.								
WARNING that an improperly cast write-in vote will be void and not counted. When choosing a personal choice (write-in), whatever office you choose to put in a personal choice for, that is the only office to which the vote will be counted. Any improperly cast vote will not be counted. Please read the face of the ballot carefully before taking this option. Should you have any questions regarding the personal choice, please ask the district board worker before entering the voting booth.								
PERSONAL CHOICE (WRITE-IN) INSTRUCTIONS								
 The following is a step-by-step procedure for casting a write-in vote. UPON ENTERING THE VOTING BOOTH, LOCATE THE OFFICE YOU WISH TO VOTE FOR (OFFICES WILL BE LISTED TO THE LEFT OF THE BALLOT) AND FOLLOW THIS ROW ACROSS TO THE PERSONAL CHOICE COLUMN AND PRESS THE BUTTON. 								
2 A GREEN ARROW ← WILL BEGIN TO FLASH. (NOTE: THE "←" WILL CONTINUE TO FLASH UNTIL THE WRITE-IN IS COMPLETED).								
3 AT THE BOTTOM OF THE BALLOT IS THE MAROON WRITE-IN KEYPAD, WHICH IS APPROXIMATELY WAIST HIGH. TYPE IN THE FIRST NAME OF THE CANDIDATE FOR WHOM YOU WISH TO VOTE. USE THE ARROW KEY FOR THE SPACE. THEN TYPE IN THE LAST NAME. NOW PRESS "ENTER" WHICH IS LOCATED ON THE PAD.								
IF AN ERROR ON THE WRITE-IN IS MADE - BEFORE YOU PRESS "ENTER" ON THE WRITE-IN KEYPAD - PRESS THE ARROW KEY TO THE LEFT UNTIL THE ERROR IS CLEARED AND THEN RE-TYPE THE NAME. TO MAKE A SPACE, PRESS THE ARROW KEY TO THE RIGHT.								
AFTER YOU HAVE COMPLETED VOTING THE ENTIRE BALLOT, PRESS THE ORANGE								
DO NOT PRESS THE CAST VOTE BUTTON UNTIL YOU ARE SURE YOU ARE FINISHED VOTING.								
Image: A matrix A								
ENTER N O P Q R S T U V W X Y Z O O								







Brett A Radi Brett A. Radi, County Clerk

 \bigcirc

General Election	REPUBLICAN Column 1		DEMOCRATIC Column 2		NOMINATION BY PETITION Column 3
Governor and Lieutenant Governor Vote for One Slate	Chris CHRISTIE Kimberly M. Guadagno	7	Barbara BUONO Milly Silva	7	William ARAUJO Maria Salamanca Peace and Freedom
State Senate 23rd Legislative District Vote for OneMichael J. DOHERTY		9	Gerard R. BOWERS	9	Daniel Z. SEYLER Seyler. US
New Jersey Assembly 23rd Legislative District	Erik PETERSON	10	John VALENTINE	10	
Vote for Two	John DiMAIO	11	Ralph DRAKE	11	
Sheriff Vote for One	Frank PROVENZANO	12	Richard E. ARLINE	12	
Board of Chosen Freeholders Vote for One	Patricia WALSH	13	Keiona R. MILLER	13	
Borough Council	Howard WAGNER	14	Beverly PRANZATELLI	14	
Vote for Two	Mark HASTING	15	Peter LAZZARO	15	

PUBLIC QUESTIONS	TO BE VOTED UPON
<section-header><section-header><text><text><section-header><text></text></section-header></text></text></section-header></section-header>	<section-header><section-header><section-header><text><text><text></text></text></text></section-header></section-header></section-header>
YES 26 NO 26	YES 26 NO

SCHOOL ELECTION - BOUND BROOK SCHOOL DISTRICT

School Election	NOMINATIO BY PETITIO		NOMINATIO BY PETITIO		NOMINATIO BY PETITIO		PERSONAL CHC	DICE
For Membership to the Board of Education Full Three Year Term Vote for Three	Martin A. GLEASON	34	Terrence HOBEN	34	Nicholas DeIVECCHIO	34	Write In (Use keyboard below) Write In (Use keyboard below)	34
							Write In (Use keyboard below)	36

\bigcirc \bigcirc **OFFICIAL MACHINE BALLOT - GENERAL ELECTION** TUESDAY, NOVEMBER 5, 2013, SOMERSET COUNTY, NEW JERSEY **BOROUGH OF BOUND BROOK**


NOMINATION BY PETITION Column 4	NOMINATION BY PETITION Column 5	NOMINATION BY PETITION Column 6	NOMINATION BY PETITION Column 7
Kenneth R. KAPLAN Brenda Bell Libertarian Party	Jeff BOSS Robert B. Thorne NSA Did 911	Steven WELZER Patricia Alessandrini Green Party	Diane W. SARE Bruce Todd Glass-Steagall Now
	BY PETITION Column 4 Kenneth R. KAPLAN Brenda Bell	BY PETITION Column 4BY PETITION Column 5Kenneth R. KAPLAN Brenda Bell77Jeff BOSS Robert B. Thome7	BY PETITION Column 4BY PETITION Column 5BY PETITION Column 6Kenneth R. KAPLAN Brenda Bell7Jeff BOSS Robert B. Thome7Steven VELZER Patricia Alessandrini7





	NOMINATION BY PETITION Column 8	PERSONAL CHOICE	
7	Hank SCHROEDER Patricia Moschella Don't Look Back	7 Write In (Use keyboard below)	7
		Write In (Use keyboard below)	,
		Write In (Use keyboard below)	0
		Write In (Use keyboard below)1	1
		Write In (Use keyboard below)	2
		Write In (Use keyboard below)	3
		Write In (Use keyboard below)	4
		Write In (Use keyboard below)	5

1 Press the square □ to the right of the candidate of your choice. A green arrow will appear signifying your selection.							
2 To vote in favor of a question, press the square □ to the right of the word "YES." To vote against it, press the square □ to the right of the word "NO." A green arrow ← will appear next to your selection.							
3 To change any selection, press the square □ again. The green arrow will disappear and you may make a new selection.							
4 After you have completed all your selections, then press the cast vote button located in the lower right hand corner of the machine. This electronically records all of your votes.							
5 Part the curtains and exit the voting booth.							
WARNING that an improperly cast write-in vote will be void and not counted. When choosing a personal choice (write-in), whatever office you choose to put in a personal choice for, that is the only office to which the vote will be counted. Any improperly cast vote will not be counted. Please read the face of the ballot carefully before taking this option. Should you have any questions regarding the personal choice, please ask the district board worker before entering the voting booth.							
PERSONAL CHOICE (WRITE-IN) INSTRUCTIONS The following is a step-by-step procedure for casting a write-in vote.							
1 UPON ENTERING THE VOTING BOOTH, LOCATE THE OFFICE YOU WISH TO VOTE FOR (OFFICES WILL BE LISTED TO THE LEFT OF THE BALLOT) AND FOLLOW THIS ROW ACROSS TO THE PERSONAL CHOICE COLUMN AND PRESS THE BUTTON.							
2 A GREEN ARROW ← WILL BEGIN TO FLASH. (NOTE: THE "←" WILL CONTINUE TO FLASH UNTIL THE WRITE-IN IS COMPLETED).							
3 AT THE BOTTOM OF THE BALLOT IS THE MAROON WRITE-IN KEYPAD, WHICH IS APPROXIMATELY WAIST HIGH. TYPE IN THE FIRST NAME OF THE CANDIDATE FOR WHOM YOU WISH TO VOTE. USE THE ARROW KEY FOR THE SPACE. THEN TYPE IN THE LAST NAME. NOW PRESS "ENTER" WHICH IS LOCATED ON THE PAD.							
WHOM YOU WISH TO VOTE. USE THE ARROW KEY FOR THE SPACE. THEN TYPE IN							
WHOM YOU WISH TO VOTE. USE THE ARROW KEY FOR THE SPACE. THEN TYPE IN							
WHOM YOU WISH TO VOTE. USE THE ARROW KEY FOR THE SPACE. THEN TYPE IN THE LAST NAME. NOW PRESS "ENTER" WHICH IS LOCATED ON THE PAD. IF AN ERROR ON THE WRITE-IN IS MADE - BEFORE YOU PRESS "ENTER" ON THE WRITE-IN KEYPAD - PRESS THE ARROW KEY TO THE LEFT UNTIL THE ERROR IS CLEARED AND THEN RE-TYPE THE NAME. TO MAKE A SPACE, PRESS THE ARROW							
 WHOM YOU WISH TO VOTE. USE THE ARROW KEY FOR THE SPACE. THEN TYPE IN THE LAST NAME. NOW PRESS "ENTER" WHICH IS LOCATED ON THE PAD. IF AN ERROR ON THE WRITE-IN IS MADE - BEFORE YOU PRESS "ENTER" ON THE WRITE-IN KEYPAD - PRESS THE ARROW KEY TO THE LEFT UNTIL THE ERROR IS CLEARED AND THEN RE-TYPE THE NAME. TO MAKE A SPACE, PRESS THE ARROW KEY TO THE RIGHT. AFTER YOU HAVE COMPLETED VOTING THE ENTIRE BALLOT, PRESS THE ORANGE CAST 							
 WHOM YOU WISH TO VOTE. USE THE ARROW KEY FOR THE SPACE. THEN TYPE IN THE LAST NAME. NOW PRESS "ENTER" WHICH IS LOCATED ON THE PAD. IF AN ERROR ON THE WRITE-IN IS MADE - BEFORE YOU PRESS "ENTER" ON THE WRITE-IN KEYPAD - PRESS THE ARROW KEY TO THE LEFT UNTIL THE ERROR IS CLEARED AND THEN RE-TYPE THE NAME. TO MAKE A SPACE, PRESS THE ARROW KEY TO THE RIGHT. AFTER YOU HAVE COMPLETED VOTING THE ENTIRE BALLOT, PRESS THE ORANGE CAST VOTE" BUTTON LOCATED ON YOUR LOWER RIGHT-HAND SIDE. DO NOT PRESS THE CAST VOTE BUTTON UNTIL YOU ARE SURE YOU ARE FINISHED 							







Brett A Radi Brett A. Radi, County Clerk

 \bigcirc

General Election	REPUBLICAN Column 1		DEMOCRATIC Column 2		NOMINATION BY PETITION Column 3
Governor and Lieutenant Governor Vote for One Slate	Chris CHRISTIE Kimberly M. Guadagno	7	Barbara BUONO Milly Silva	7	William ARAUJO Maria Salamanca Peace and Freedom
State Senate 16th District Vote for One	Christopher "Kip" BATEMAN	9	Christian R. MASTONDREA	9	
New Jersey Assembly 16th District	Jack M. CIATTARELLI	10	Marie CORFIELD	10	
Vote for Two	Donna M. SIMON	11	Ida OCHOTECO	11	
Sheriff Vote for One	Frank PROVENZANO	12	Richard E. ARLINE	12	
Board of Chosen Freeholders Vote for One	Patricia WALSH	13	Keiona R. MILLER	13	
Township Committee	Thomas YOUNG	14	No Nomination Made		
Vote for Two	Robert PETRELLI	15	No Nomination Made		

PUBLIC QUESTIONS TO BE VOTED UPON					
<section-header><section-header><text><text><section-header><text></text></section-header></text></text></section-header></section-header>	<section-header><section-header><section-header><text><text><text></text></text></text></section-header></section-header></section-header>				
YES 26 NO 26	YES 26 NO				

SCHOOL ELECTION - BRANCHBURG SCHOOL DISTRICT

School Election	NOMINATIO BY PETITIO		NOMINATIC BY PETITIC		NOMINATIO BY PETITIO		PERSONAL CHO	DICE
For Membership to the	Olga PHELPS	34	Zoltan AMBRUS	34	Jose-Ramon SUAREZ	34	Write In (Use keyboard below)	34
Full Three Year Term Vote for Three							Write In (Use keyboard below)	35
							Write In (Use keyboard below)	36
For Membership to the Board of Education	John DEMPSEY	37					Write In (Use keyboard below)	37
One Year Unexpired Term Vote for One								

\bigcirc \bigcirc **OFFICIAL MACHINE BALLOT - GENERAL ELECTION** TUESDAY, NOVEMBER 5, 2013, SOMERSET COUNTY, NEW JERSEY **TOWNSHIP OF BRANCHBURG**


	NOMINATION BY PETITION Column 4	NOMINATION BY PETITION Column 5	NOMINATION BY PETITION Column 6	NOMINATION BY PETITION Column 7
7	Kenneth R. KAPLAN Brenda Bell Libertarian Party	T Jeff 7 BOSS Robert B. Thorne NSA Did 911	Steven WELZER Patricia Alessandrini Green Party	Diane W. SARE Bruce Todd Glass-Steagall Now
	Patrick McKNIGHT Libertarian Party	2		





	NOMINATION BY PETITION Column 8	PERSONAL CHOICE	
7	Hank SCHROEDER Patricia Moschella Don't Look Back	7 Write In (Use keyboard below)	7
		Write In (Use keyboard below)	,
		Write In (Use keyboard below)	0
		Write In (Use keyboard below)1	1
		Write In (Use keyboard below)	2
		Write In (Use keyboard below)	3
		Write In (Use keyboard below)	4
		Write In (Use keyboard below)	5

1 Press the square \Box to the right of the candidate of your choice. A green arrow will appear					
1 Press the square □ to the right of the candidate of your choice. A green arrow will appear signifying your selection.					
2 To vote in favor of a question, press the square □ to the right of the word "YES." To vote against it, press the square □ to the right of the word "NO." A green arrow ← will appear next to your selection.					
3 To change any selection, press the square □ again. The green arrow will disappear and you may make a new selection.					
4 After you have completed all your selections, then press the cast vote button located in the lower right hand corner of the machine. This electronically records all of your votes.					
5 Part the curtains and exit the voting booth.					
WARNING that an improperly cast write-in vote will be void and not counted. When choosing a personal choice (write-in), whatever office you choose to put in a personal choice for, that is the only office to which the vote will be counted. Any improperly cast vote will not be counted. Please read the face of the ballot carefully before taking this option. Should you have any questions regarding the personal choice, please ask the district board worker before entering the voting booth.					
PERSONAL CHOICE (WRITE-IN) INSTRUCTIONS The following is a step-by-step procedure for casting a write-in vote.					
1 UPON ENTERING THE VOTING BOOTH, LOCATE THE OFFICE YOU WISH TO VOTE FOR (OFFICES WILL BE LISTED TO THE LEFT OF THE BALLOT) AND FOLLOW THIS ROW ACROSS TO THE PERSONAL CHOICE COLUMN AND PRESS THE BUTTON.					
2 A GREEN ARROW ← WILL BEGIN TO FLASH. (NOTE: THE "←" WILL CONTINUE TO FLASH UNTIL THE WRITE-IN IS COMPLETED).					
3 AT THE BOTTOM OF THE BALLOT IS THE MAROON WRITE-IN KEYPAD, WHICH IS APPROXIMATELY WAIST HIGH. TYPE IN THE FIRST NAME OF THE CANDIDATE FOR WHOM YOU WISH TO VOTE. USE THE ARROW KEY FOR THE SPACE. THEN TYPE IN THE LAST NAME. NOW PRESS "ENTER" WHICH IS LOCATED ON THE PAD.					
IF AN ERROR ON THE WRITE-IN IS MADE - BEFORE YOU PRESS "ENTER" ON THE WRITE-IN KEYPAD - PRESS THE ARROW KEY TO THE LEFT UNTIL THE ERROR IS CLEARED AND THEN RE-TYPE THE NAME. TO MAKE A SPACE, PRESS THE ARROW KEY TO THE RIGHT.					
AFTER YOU HAVE COMPLETED VOTING THE ENTIRE BALLOT, PRESS THE ORANGE					







 \bigcirc

General Election	REPUBLICA Column 1	N	DEMOCRAT Column 2	_	NOMINATION BY PETITION Column 3
Governor and Lieutenant Governor Vote for One Slate	Chris CHRISTIE Kimberly M. Guadagno	7	Barbara BUONO Milly Silva	7	William ARAUJO Maria Salamanca Peace and Freedom
State Senate 23rd Legislative District Vote for One	Michael J. DOHERTY	9	Gerard R. BOWERS	9	Daniel Z. SEYLER Seyler. US
New Jersey Assembly 23rd Legislative District Vote for Two	Erik PETERSON	10	John VALENTINE	10	
	John DiMAIO	11	Ralph DRAKE	11	
Sheriff Vote for One	Frank PROVENZANO	12	Richard E. ARLINE	12	
Board of Chosen Freeholders Vote for One	Patricia WALSH	13	Keiona R. MILLER	13	
	Allen F. KURDYLA	14	George E. JONES	14	
Township Council Vote for Three	Filipe PEDROSO	15	Mary PRANZATELLI	15	
	Howard V. NORGALIS	16	Bill METZ	16	

PUBLIC QUESTIONS	TO BE VOTED UPON
<section-header><section-header><text><text><section-header><text></text></section-header></text></text></section-header></section-header>	State Public Question No. 2 Constitutional Amendment To Set A State Minimum Wate of at least \$8.25 per hour? The amendment also requires annual increases in that rate if there are annual increases in the cost of living. Difference of the State Constitution to set a State minimum wate of at least \$8.25 per hour? The amendment also requires annual increases in that rate if there are annual increases in the cost of living. Difference of the State Constitution sets the State minimum wate of the State Constitution sets the State minimum wate of living increases would be added each year. Also, if the federal minimum wate is raised above the State rate, the State rate would be raised to match federal rate. Future cost of living increases then would be added to that rate is raised above the State rate, the State rate would be added to that rate.
YES 26 NO 26	YES 26 NO

SCHOOL ELECTION - BRIDGEWATER-RARITAN SCHOOL DISTRICT

School Election	NOMINATION BY PETITION	NOMINATION BY PETITION	NOMINATION BY PETITION	PERSONAL CHOICE
For Membership to the Board of Education Full Three Year Term Vote for Three	Jeffrey J. BROOKNER 34	Jill T. GLADSTONE 34	Lynne HURLEY 34	Write In (Use keyboard below)34Write In (Use keyboard below)35
				Write In (Use keyboard below) 36

OFFICIAL MACHINE BALLOT - GENERAL ELECTION TUESDAY, NOVEMBER 5, 2013, SOMERSET COUNTY, NEW JERSEY TOWNSHIP OF BRIDGEWATER

	NOMINATION BY PETITION Column 4	NOMINATION BY PETITION Column 5	NOMINATION BY PETITION Column 6	NOMINATION BY PETITION Column 7
7	Kenneth R. KAPLAN Brenda Bell Libertarian Party	Jeff BOSS Robert B. Thorne NSA Did 911	Steven WELZER Patricia Alessandrini Green Party	Diane W. SARE Bruce Todd Glass-Steagall Now
9				



	NOMINATION BY PETITION Column 8	PERSONAL CHOICE
7	Hank SCHROEDER Patricia Moschella Don't Look Back	Write In (Use keyboard below)
		Write In (Use keyboard below)9
		Write In (Use keyboard below)10
		Write In (Use keyboard below)11
		Write In (Use keyboard below)
		Write In (Use keyboard below)16

 INSTRUCTIONS FOR VOTING Press the square to the right of the candidate of your choice. A green arrow will appear significant your selection 						
 signifying your selection. 2 To vote in favor of a question, press the square □ to the right of the word "YES." To vote against it, press the square □ to the right of the word "NO." A green arrow ← will appear next to your selection. 						
3 To change any selection, press the square □ again. The green arrow will disappear and you may make a new selection.						
4 After you have completed all your selections, then press the cast vote button located in the lower right hand corner of the machine. This electronically records all of your votes.						
5 Part the curtains and exit the voting booth.						
WARNING that an improperly cast write-in vote will be void and not counted. When choosing a personal choice (write-in), whatever office you choose to put in a personal choice for, that is the only office to which the vote will be counted. Any improperly cast vote will not be counted. Please read the face of the ballot carefully before taking this option. Should you have any questions regarding the personal choice, please ask the district board worker before entering the voting booth.						
PERSONAL CHOICE (WRITE-IN) INSTRUCTIONS The following is a step-by-step procedure for casting a write-in vote.						
1 UPON ENTERING THE VOTING BOOTH, LOCATE THE OFFICE YOU WISH TO VOTE FOR (OFFICES WILL BE LISTED TO THE LEFT OF THE BALLOT) AND FOLLOW THIS ROW ACROSS TO THE PERSONAL CHOICE COLUMN AND PRESS THE BUTTON.						
2 A GREEN ARROW ← WILL BEGIN TO FLASH. (NOTE: THE "←" WILL CONTINUE TO FLASH UNTIL THE WRITE-IN IS COMPLETED).						
3 AT THE BOTTOM OF THE BALLOT IS THE MAROON WRITE-IN KEYPAD, WHICH IS APPROXIMATELY WAIST HIGH. TYPE IN THE FIRST NAME OF THE CANDIDATE FOR WHOM YOU WISH TO VOTE. USE THE ARROW KEY FOR THE SPACE. THEN TYPE IN THE LAST NAME. NOW PRESS "ENTER" WHICH IS LOCATED ON THE PAD.						
IF AN ERROR ON THE WRITE-IN IS MADE - BEFORE YOU PRESS "ENTER" ON THE WRITE-IN KEYPAD - PRESS THE ARROW KEY TO THE LEFT UNTIL THE ERROR IS CLEARED AND THEN RE-TYPE THE NAME. TO MAKE A SPACE, PRESS THE ARROW KEY TO THE RIGHT.						
AFTER YOU HAVE COMPLETED VOTING THE ENTIRE BALLOT, PRESS THE ORANGE						
DO NOT PRESS THE CAST VOTE BUTTON UNTIL YOU ARE SURE YOU ARE FINISHED VOTING.						
III A B C D E F G H I J K L M O O						
ENTER N O P Q R S T U V W X Y Z O O						







 \bigcirc

General Election	REPUBLICA Column 1	N	DEMOCRATIC Column 2	C	NOMINATION BY PETITION Column 3
Governor and Lieutenant Governor Vote for One Slate	Chris CHRISTIE Kimberly M. Guadagno	7	Barbara BUONO Milly Silva	7	William ARAUJO Maria Salamanca Peace and Freedom
State Senate 21st Legislative District Vote for One	Thomas H. KEAN, Jr.	9	Michael KOMONDY	9	
New Jersey Assembly	Jon BRAMNICK	10	Norman W. ALBERT	10	
21st Legislative District Vote for Two	Nancy MUNOZ	11	Jill Anne LAZARE	11	
Sheriff Vote for One	Frank PROVENZANO	12	Richard E. ARLINE	12	
Board of Chosen Freeholders Vote for One	Patricia WALSH	13	Keiona R. MILLER	13	
Borough Council	David R. SURKS	14	No Nomination Made		
Vote for Two	David KARNER	15	No Nomination Made		

PUBLIC QUESTIONS TO BE VOTED UPON				
<section-header><section-header><text><text><section-header><text></text></section-header></text></text></section-header></section-header>	State Public Question No. 2 Constitutional Amendment To Set A State Minimum Wage With Annual Cost Of Living Increases Do you approve amending the State Constitution to set a State minimum warate of at least \$8.25 per hour? The amendment also requires annual increase in that rate if there are annual increases in the cost of living. Interpretive State Minimum Wage at the rate if there are annual increases in the cost of living. Interpretive State Minimum Wage at the rate if there are annual increases in the cost of living. Interpretive State Minimum Wage at the rate if there are annual increases in the cost of living. Interpretive State Minimum Wage at the flow of the State Constitution sets the State minimum wage at level in effect under current law, or \$8.25 per hour, whichever is more. Cost living increases would be added each year. Also, if the federal minimum warate is raised above the State rate, the State rate would be raised to match federal rate. Future cost of living increases then would be added to that rai rate.			
YES 26 NO 26	YES 26 NO			


OFFICIAL MACHINE BALLOT - GENERAL ELECTION TUESDAY, NOVEMBER 5, 2013, SOMERSET COUNTY, NEW JERSEY BOROUGH OF FAR HILLS

	NOMINATION BY PETITION Column 4	NOMINATION BY PETITION Column 5	NOMINATION BY PETITION Column 6	NOMINATION BY PETITION Column 7
7	Kenneth R. KAPLAN Brenda Bell Libertarian Party	Jeff 7 BOSS Robert B. Thorne NSA Did 911	Steven WELZER Patricia Alessandrini Green Party	Diane W. SARE Bruce Todd Glass-Steagall Now



	NOMINATION BY PETITION Column 8	PERSONAL CHOICE	
7	Hank SCHROEDER Patricia Moschella Don't Look Back	7 Write In (Use keyboard below)	7
		Write In (Use keyboard below)	,
		Write In (Use keyboard below)	0
		Write In (Use keyboard below)1	1
		Write In (Use keyboard below)	2
		Write In (Use keyboard below)	3
		Write In (Use keyboard below)	4
		Write In (Use keyboard below)	5

1 Press the square □ to the right of the candidate of your choice. A green arrow will appear signifying your selection.												
2 To vote in favor of a question, press the square □ to the right of the word "YES." To vote against it, press the square □ to the right of the word "NO." A green arrow ← will appear next to your selection.												
3 To change any selection, press the square □ again. The green arrow will disappear and you may make a new selection.												
4 After you have completed all your selections, then press the cast vote button located in the lower right hand corner of the machine. This electronically records all of your votes.												
5 Part the curtains and exit the voting booth.												
WARNING that an improperly cast write-in vote will be void and not counted. When choosing a personal choice (write-in), whatever office you choose to put in a personal choice for, that is the only office to which the vote will be counted. Any improperly cast vote will not be counted. Please read the face of the ballot carefully before taking this option. Should you have any questions regarding the personal choice, please ask the district board worker before entering the voting booth.												
PERSONAL CHOICE (WRITE-IN) INSTRUCTIONS The following is a step-by-step procedure for casting a write-in vote.												
1 UPON ENTERING THE VOTING BOOTH, LOCATE THE OFFICE YOU WISH TO VOTE FOR (OFFICES WILL BE LISTED TO THE LEFT OF THE BALLOT) AND FOLLOW THIS ROW ACROSS TO THE PERSONAL CHOICE COLUMN AND PRESS THE BUTTON.												
2 A GREEN ARROW ← WILL BEGIN TO FLASH. (NOTE: THE "←" WILL CONTINUE TO FLASH UNTIL THE WRITE-IN IS COMPLETED).												
3 AT THE BOTTOM OF THE BALLOT IS THE MAROON WRITE-IN KEYPAD, WHICH IS APPROXIMATELY WAIST HIGH. TYPE IN THE FIRST NAME OF THE CANDIDATE FOR WHOM YOU WISH TO VOTE. USE THE ARROW KEY FOR THE SPACE. THEN TYPE IN												
WHOM YOU WISH TO VOTE. USE THE ARROW KEY FOR THE SPACE. THEN TYPE IN												
WHOM YOU WISH TO VOTE. USE THE ARROW KEY FOR THE SPACE. THEN TYPE IN THE LAST NAME. NOW PRESS "ENTER" WHICH IS LOCATED ON THE PAD. IF AN ERROR ON THE WRITE-IN IS MADE - BEFORE YOU PRESS "ENTER" ON THE WRITE-IN KEYPAD - PRESS THE ARROW KEY TO THE LEFT UNTIL THE ERROR IS CLEARED AND THEN RE-TYPE THE NAME. TO MAKE A SPACE, PRESS THE ARROW												
 WHOM YOU WISH TO VOTE. USE THE ARROW KEY FOR THE SPACE. THEN TYPE IN THE LAST NAME. NOW PRESS "ENTER" WHICH IS LOCATED ON THE PAD. IF AN ERROR ON THE WRITE-IN IS MADE - BEFORE YOU PRESS "ENTER" ON THE WRITE-IN KEYPAD - PRESS THE ARROW KEY TO THE LEFT UNTIL THE ERROR IS CLEARED AND THEN RE-TYPE THE NAME. TO MAKE A SPACE, PRESS THE ARROW KEY TO THE RIGHT. AFTER YOU HAVE COMPLETED VOTING THE ENTIRE BALLOT, PRESS THE ORANGE CAST 												
 WHOM YOU WISH TO VOTE. USE THE ARROW KEY FOR THE SPACE. THEN TYPE IN THE LAST NAME. NOW PRESS "ENTER" WHICH IS LOCATED ON THE PAD. IF AN ERROR ON THE WRITE-IN IS MADE - BEFORE YOU PRESS "ENTER" ON THE WRITE-IN KEYPAD - PRESS THE ARROW KEY TO THE LEFT UNTIL THE ERROR IS CLEARED AND THEN RE-TYPE THE NAME. TO MAKE A SPACE, PRESS THE ARROW KEY TO THE RIGHT. AFTER YOU HAVE COMPLETED VOTING THE ENTIRE BALLOT, PRESS THE ORANGE CAST VOTE" BUTTON LOCATED ON YOUR LOWER RIGHT-HAND SIDE. DO NOT PRESS THE CAST VOTE BUTTON UNTIL YOU ARE SURE YOU ARE FINISHED 												







 \bigcirc

General Election	REPUBLICAN Column 1				DEMOCRATI Column 2	DEMOCRATIC Column 2		NOMINATION BY PETITION Column 3		NOMINATION BY PETITION Column 4		NOMINATION BY PETITION Column 5		NOMINATION BY PETITION Column 6		ON ON	NOMINATION BY PETITION Column 8		PERSONAL CHOICE	
Governor and Lieutenant Governor Vote for One Slate	Chris CHRISTIE Kimberly M. Guadagno	7	Barbara BUONO Milly Silva	7	William ARAUJO Maria Salamanca Peace and Freedom	7	Kenneth R. KAPLAN Brenda Bell Libertarian Party	7	Jeff BOSS Robert B. Thorne NSA Did 911	7	Steven WELZER Patricia Alessandrini Green Party	7	Diane W. SARE Bruce Todd Glass-Steagall Now	7	Hank SCHROEDER Patricia Moschella Don't Look Back	7 Write In (Use keyboard bel	7 Iow)			
State Senate 17th Legislative District Vote for One	Brian D. LEVINE	9	Bob SMITH	9												Write In (Use keyboard bel	low) 9			
New Jersey Assembly 17th Legislative District Vote for Two	Carlo DiLALLA	10	Joseph V. EGAN	10												Write In (Use keyboard bel	low) 10			
Vote for Two	Sanjay PATEL	11	Upendra CHIVUKULA	11												Write In (Use keyboard bel	low)			
Sheriff Vote for One	Frank PROVENZANO	12	Richard E. ARLINE	12												Write In (Use keyboard bel	low) 12			
Board of Chosen Freeholders Vote for One	Patricia WALSH	13	Keiona R. MILLER	13												Write In (Use keyboard bel	low)			
Township Council Ward 1 Vote for One	George M. ALBERT	14	Theodore CHASE, Jr.	14												Write In (Use keyboard bel	low) [14]			

PUBLIC QUESTIONS	TO BE VOTED UPON
<section-header><section-header><section-header><text><text><text></text></text></text></section-header></section-header></section-header>	State Public Question No. 2 Constitutional Amendment To Set A State Minimum Mage With Annual Cost Of Living Increases Do you approve amending the State Constitution to set a State minimum with the east \$8.25 per hour? The amendment also requires annual increases in the cost of living. Difference are annual increases in the cost of living. Difference are annual increases in the cost of living. Difference are annual increases in the cost of living. Difference are annual increases in the cost of living. Difference are annual increases in the cost of living. Difference are annual increases in the cost of living. Difference are annual increases in the cost of living. Difference are annual increases in the cost of living. Difference are annual increases in the cost of living. Difference are annual increases in the cost of living. Difference are annual increases in the cost of living. Difference are annual increases in the cost of living increases would be added each year. Also, if the federal minimum we rate is raised above the State rate, the State rate would be added to that rate is raised above the State rate, the State rate would be added to that rate is raised.
YES 26 NO 26	YES 26 NO

SCHOOL ELECTION - FRANKLIN SCHOOL DISTRICT


School Election	NOMINATION BY PETITION	NOMINATION BY PETITION	NOMINATION BY PETITION	NOMINATION BY PETITION	PERSONAL CHOICE		
For Membership to the	Nancy LaCORTE 34	Christine 34	Richard 34	Julia M. PRESLEY 34	Write In (Use keyboard below) 34		
Board of Education Full Three Year Term Vote for Three					Write In (Use keyboard below) 35		
					Write In (Use keyboard below)		

OFFICIAL MACHINE BALLOT - GENERAL ELECTION TUESDAY, NOVEMBER 5, 2013, SOMERSET COUNTY, NEW JERSEY TOWNSHIP OF FRANKLIN, 1ST WARD



1 Press the square □ to the right of the candidate of your choice. A green arrow will appear signifying your selection.	r											
2 To vote in favor of a question, press the square □ to the right of the word "YES." To vote against it, press the square □ to the right of the word "NO." A green arrow ← will appear next to your selection.												
3 To change any selection, press the square □ again. The green arrow will disappear and you may make a new selection.	ı											
4 After you have completed all your selections, then press the cast vote button vote located in the lower right hand corner of the machine. This electronically records all of your votes.												
5 Part the curtains and exit the voting booth.												
WARNING that an improperly cast write-in vote will be void and not counted. When choosing a personal choice (write-in), whatever office you choose to put in a personal choice for, that is the only office to which the vote will be counted. Any improperly cast vote will not be counted. Please read the face of the ballot carefully before taking this option. Should you have any questions regarding the personal choice, please ask the district board worker before entering the voting booth.												
PERSONAL CHOICE (WRITE-IN) INSTRUCTIONS The following is a step-by-step procedure for casting a write-in vote.												
1 UPON ENTERING THE VOTING BOOTH, LOCATE THE OFFICE YOU WISH TO VOTE FOR (OFFICES WILL BE LISTED TO THE LEFT OF THE BALLOT) AND FOLLOW THIS ROW ACROSS TO THE PERSONAL CHOICE COLUMN AND PRESS THE BUTTON.												
2 A GREEN ARROW ← WILL BEGIN TO FLASH. (NOTE: THE "←" WILL CONTINUE TO FLASH UNTIL THE WRITE-IN IS COMPLETED).)											
3 AT THE BOTTOM OF THE BALLOT IS THE MAROON WRITE-IN KEYPAD, WHICH IS APPROXIMATELY WAIST HIGH. TYPE IN THE FIRST NAME OF THE CANDIDATE FOR WHOM YOU WISH TO VOTE. USE THE ARROW KEY FOR THE SPACE. THEN TYPE IN THE LAST NAME. NOW PRESS "ENTER" WHICH IS LOCATED ON THE PAD.	R											
IF AN ERROR ON THE WRITE-IN IS MADE - BEFORE YOU PRESS "ENTER" ON THE WRITE-IN KEYPAD - PRESS THE ARROW KEY TO THE LEFT UNTIL THE ERROR IS CLEARED AND THEN RE-TYPE THE NAME. TO MAKE A SPACE, PRESS THE ARROW KEY TO THE RIGHT.	S											
AFTER YOU HAVE COMPLETED VOTING THE ENTIRE BALLOT, PRESS THE ORANGE	Ξ											
DO NOT PRESS THE CAST VOTE BUTTON UNTIL YOU ARE SURE YOU ARE FINISHED VOTING.)											
Image: A B C D E F G H I J K L M O O												
ENTER N O P Q R S T U V W X Y Z O												

INSTRUCTIONS FOR VOTING







Brett A Rach. Brett A. Radi, County Clerk

 \bigcirc

General Election	REPUBLICAN Column 1		DEMOCRATI Column 2	C	NOMINATIO BY PETITIO Column 3		NOMINATIO BY PETITIC Column 4	ON	NOMINATIO BY PETITIC Column 5	DN	NOMINATIO BY PETITIO Column 6	N	NOMINATIO BY PETITIO Column 7		NOMINATION BY PETITION Column 8	PER	SONAL CH	OICE
Governor and Lieutenant Governor Vote for One Slate	Chris CHRISTIE Kimberly M. Guadagno	7	Barbara BUONO Milly Silva	7	William ARAUJO Maria Salamanca Peace and Freedom	7	Kenneth R. KAPLAN Brenda Bell Libertarian Party	7	Jeff BOSS Robert B. Thome NSA Did 911	7	Steven WELZER Patricia Alessandrini Green Party	7	Diane W. SARE Bruce Todd Glass-Steagall Now	7	Hank SCHROEDER Patricia Moschella Don't Look Back	7 (Us	Write In e keyboard below)	7
State Senate 17th Legislative District Vote for One	Brian D. LEVINE	9	Bob SMITH	9												(Us	Write In e keyboard below)	9
New Jersey Assembly 17th Legislative District Vote for Two	Carlo DiLALLA	10	Joseph V. EGAN	10												(Us	Write In e keyboard below)	10
Vote for Two	Sanjay PATEL	11	Upendra CHIVUKULA	11												(Us	Write In e keyboard below)	11
Sheriff Vote for One	Frank PROVENZANO	12	Richard E. ARLINE	12												(Us	Write In e keyboard below)	12
Board of Chosen Freeholders Vote for One	Patricia WALSH	13	Keiona R. MILLER	13												(Us	Write In e keyboard below)	13
Township Council Ward 2 Vote for One	Edward TRAINOR	14	Rozalyn SHERMAN	14												(Us	Write In e keyboard below)	14

PUBLIC QUESTIONS	TO BE VOTED UPON
<section-header><section-header><section-header><text><text><text></text></text></text></section-header></section-header></section-header>	State Public Question No. 2 Constitutional Amendment To Set A State Minimum Mage With Annual Cost Of Living Increases Do you approve amending the State Constitution to set a State minimum we rate of at least \$8.25 per hour? The amendment also requires annual increases in that rate if there are annual increases in the cost of living. Disamendment to the State Constitution sets the State minimum was a fivel in effect under current law, or \$8.25 per hour, whichever is more. Constituting increases would be added each year. Also, if the federal minimum was rate is raised above the State rate, the State rate would be raised to match federal rate. Future cost of living increases then would be added to that rate rate.
YES 26 NO 26	YES 26 NO

SCHOOL ELECTION - FRANKLIN SCHOOL DISTRICT


School Election	NOMINATION BY PETITION	NOMINATION BY PETITION	NOMINATION BY PETITION	NOMINATION BY PETITION	PERSONAL CHOICE
For Membership to the	Nancy LaCORTE 34	Christine 34	Richard 34	Julia M. PRESLEY	Write In (Use keyboard below)34
Full Three Year Term Vote for Three					Write In (Use keyboard below) 35
					Write In (Use keyboard below) 36

\bigcirc \bigcirc **OFFICIAL MACHINE BALLOT - GENERAL ELECTION** TUESDAY, NOVEMBER 5, 2013, SOMERSET COUNTY, NEW JERSEY **TOWNSHIP OF FRANKLIN, 2ND WARD**



Press the square I to the right of the candidate of your choice. A green arrow will app signifying your selection.	ear											
2 To vote in favor of a question, press the square □ to the right of the word "YES." To v against it, press the square □ to the right of the word "NO." A green arrow ← will app next to your selection.												
3 To change any selection, press the square □ again. The green arrow will disappear and y may make a new selection.	you											
4 After you have completed all your selections, then press the cast vote button located the lower right hand corner of the machine. This electronically records all of your votes.	d in											
5 Part the curtains and exit the voting booth.												
WARNING that an improperly cast write-in vote will be void and not counted. When choosing a personal choice (write-in), whatever office you choose to put in a personal choice for, that is the only office to which the vote will be counted. Any improperly cast vote will not be counted. Please read the face of the ballot carefully before taking this option. Should you have any questions regarding the personal choice, please ask the district board worker before entering the voting booth.												
PERSONAL CHOICE (WRITE-IN) INSTRUCTIONS												
 The following is a step-by-step procedure for casting a write-in vote. 1 UPON ENTERING THE VOTING BOOTH, LOCATE THE OFFICE YOU WISH TO VOFFICE (OFFICES WILL BE LISTED TO THE LEFT OF THE BALLOT) AND FOLLOW THE ROW ACROSS TO THE PERSONAL CHOICE COLUMN AND PRESS THE BUTTON. 												
2 A GREEN ARROW – WILL BEGIN TO FLASH. (NOTE: THE "–" WILL CONTINUE FLASH UNTIL THE WRITE-IN IS COMPLETED).	то											
3 AT THE BOTTOM OF THE BALLOT IS THE MAROON WRITE-IN KEYPAD, WHICH APPROXIMATELY WAIST HIGH. TYPE IN THE FIRST NAME OF THE CANDIDATE F WHOM YOU WISH TO VOTE. USE THE ARROW KEY FOR THE SPACE. THEN TYPE THE LAST NAME. NOW PRESS "ENTER" WHICH IS LOCATED ON THE PAD.	OR											
IF AN ERROR ON THE WRITE-IN IS MADE - BEFORE YOU PRESS "ENTER" ON THE WRITE-IN KEYPAD - PRESS THE ARROW KEY TO THE LEFT UNTIL THE ERROR IS CLEARED AND THEN RE-TYPE THE NAME. TO MAKE A SPACE, PRESS THE ARROW												
KEY TO THE RIGHT.												
KEY TO THE RIGHT. AFTER YOU HAVE COMPLETED VOTING THE ENTIRE BALLOT, PRESS THE ORAN CAST VOTE" BUTTON LOCATED ON YOUR LOWER RIGHT-HAND SIDE.	GE											
AFTER YOU HAVE COMPLETED VOTING THE ENTIRE BALLOT, PRESS THE ORAN												

INSTRUCTIONS FOR VOTING







Brett A Rach. Brett A. Radi, County Clerk

 \bigcirc

General Election	REPUBLICAN Column 1				DEMOCRATI Column 2	DEMOCRATIC Column 2		NOMINATION BY PETITION Column 3		NOMINATION BY PETITION Column 4		NOMINATION BY PETITION Column 5		NOMINATION BY PETITION Column 6		ON ON	NOMINATION BY PETITION Column 8	PERSONAL	CHOICE
Governor and Lieutenant Governor Vote for One Slate	Chris CHRISTIE Kimberly M. Guadagno	7	Barbara BUONO Milly Silva	7	William ARAUJO Maria Salamanca Peace and Freedom	7	Kenneth R. KAPLAN Brenda Bell Libertarian Party	7	Jeff BOSS Robert B. Thorne NSA Did 911	7	Steven WELZER Patricia Alessandrini Green Party	7	Diane W. SARE Bruce Todd Glass-Steagall Now	7	Hank SCHROEDER Patricia Moschella Don't Look Back	7 Write In (Use keyboard belo	7 'ow)		
State Senate 17th Legislative District Vote for One	Brian D. LEVINE	9	Bob SMITH	9												Write In (Use keyboard bel	<i>'ow)</i> 9		
New Jersey Assembly 17th Legislative District Vote for Two	Carlo DiLALLA	10	Joseph V. EGAN	10												Write In (Use keyboard bel	<i>low)</i> 10		
Vote for Two	Sanjay PATEL	11	Upendra CHIVUKULA	11												Write In (Use keyboard bel	'ow)		
Sheriff Vote for One	Frank PROVENZANO	12	Richard E. ARLINE	12												Write In (Use keyboard bel	/ow)		
Board of Chosen Freeholders Vote for One	Patricia WALSH	13	Keiona R. MILLER	13												Write In (Use keyboard bel	/ow)		
Township Council Ward 3 Vote for One	Anthony MAZZOLA	14	Phillip "Phil" KRAMER	14												Write In (Use keyboard bel	<i>low)</i>		

PUBLIC QUESTIONS	TO BE VOTED UPON
<section-header><section-header><text><text><section-header><text></text></section-header></text></text></section-header></section-header>	State Public Question No. 2 Constitutional Amendment To Set A State Minimum Mage With Annual Cost Of Living Increases Do you approve amending the State Constitution to set a State minimum we rate of at least \$8.25 per hour? The amendment also requires annual increases in that rate if there are annual increases in the cost of living. Disamendment to the State Constitution sets the State minimum was a fivel in effect under current law, or \$8.25 per hour, whichever is more. Constituting increases would be added each year. Also, if the federal minimum was rate is raised above the State rate, the State rate would be raised to match federal rate. Future cost of living increases then would be added to that rate rate.
YES 26 NO 26	YES 26 NO

SCHOOL ELECTION - FRANKLIN SCHOOL DISTRICT


School Election	NOMINATION BY PETITION	NOMINATION BY PETITION	NOMINATION BY PETITION	NOMINATION BY PETITION	PERSONAL CHOICE
For Membership to the	Nancy LaCORTE 34	Christine 34	Richard 34	Julia M. PRESLEY	Write In (Use keyboard below)34
Full Three Year Term Vote for Three					Write In (Use keyboard below) 35
					Write In (Use keyboard below) 36

\bigcirc \bigcirc **OFFICIAL MACHINE BALLOT - GENERAL ELECTION** TUESDAY, NOVEMBER 5, 2013, SOMERSET COUNTY, NEW JERSEY **TOWNSHIP OF FRANKLIN, 3RD WARD**



Press the square I to the right of the candidate of your choice. A green arrow will app signifying your selection.	ear
2 To vote in favor of a question, press the square □ to the right of the word "YES." To v against it, press the square □ to the right of the word "NO." A green arrow ← will app next to your selection.	
3 To change any selection, press the square □ again. The green arrow will disappear and y may make a new selection.	you
4 After you have completed all your selections, then press the cast vote button located the lower right hand corner of the machine. This electronically records all of your votes.	d in
5 Part the curtains and exit the voting booth.	
WARNING that an improperly cast write-in vote will be void and not counted. When choosin personal choice (write-in), whatever office you choose to put in a personal choice for, that is only office to which the vote will be counted. Any improperly cast vote will not be counted Please read the face of the ballot carefully before taking this option. Should you have a questions regarding the personal choice, please ask the district board worker before enter the voting booth.	the ted. any
PERSONAL CHOICE (WRITE-IN) INSTRUCTIONS	
 The following is a step-by-step procedure for casting a write-in vote. 1 UPON ENTERING THE VOTING BOOTH, LOCATE THE OFFICE YOU WISH TO VOFFICE (OFFICES WILL BE LISTED TO THE LEFT OF THE BALLOT) AND FOLLOW THE ROW ACROSS TO THE PERSONAL CHOICE COLUMN AND PRESS THE BUTTON. 	
2 A GREEN ARROW – WILL BEGIN TO FLASH. (NOTE: THE "–" WILL CONTINUE FLASH UNTIL THE WRITE-IN IS COMPLETED).	то
3 AT THE BOTTOM OF THE BALLOT IS THE MAROON WRITE-IN KEYPAD, WHICH APPROXIMATELY WAIST HIGH. TYPE IN THE FIRST NAME OF THE CANDIDATE F WHOM YOU WISH TO VOTE. USE THE ARROW KEY FOR THE SPACE. THEN TYPE THE LAST NAME. NOW PRESS "ENTER" WHICH IS LOCATED ON THE PAD.	OR
IF AN ERROR ON THE WRITE-IN IS MADE - BEFORE YOU PRESS "ENTER" ON T WRITE-IN KEYPAD - PRESS THE ARROW KEY TO THE LEFT UNTIL THE ERROR CLEARED AND THEN RE-TYPE THE NAME. TO MAKE A SPACE, PRESS THE ARRO	IS
KEY TO THE RIGHT.	
KEY TO THE RIGHT. AFTER YOU HAVE COMPLETED VOTING THE ENTIRE BALLOT, PRESS THE ORAN CAST VOTE" BUTTON LOCATED ON YOUR LOWER RIGHT-HAND SIDE.	GE
AFTER YOU HAVE COMPLETED VOTING THE ENTIRE BALLOT, PRESS THE ORAN	

INSTRUCTIONS FOR VOTING







 \bigcirc

General Election	REPUBLICA Column 1	N	DEMOCRATI Column 2	IC	NOMINATIO BY PETITIO Column 3	N	NOMINATIO BY PETITIO Column 4	DN	NOMINATIO BY PETITIO Column 5	DN	NOMINATION BY PETITION Column 6		NOMINATIO BY PETITIO Column 7		NOMINATION BY PETITION Column 8		SONAL CHO	DICE
Governor and Lieutenant Governor Vote for One Slate	Chris CHRISTIE Kimberly M. Guadagno	7	Barbara BUONO Milly Silva	7	William ARAUJO Maria Salamanca Peace and Freedom	7	Kenneth R. KAPLAN Brenda Bell Libertarian Party	7	Jeff BOSS Robert B. Thorne NSA Did 911	7	Steven WELZER Patricia Alessandrini Green Party	7	Diane W. SARE Bruce Todd Glass-Steagall Now	7	Hank SCHROEDER Patricia Moschella Don't Look Back	7 (Use	Write In e keyboard below)	7
State Senate 17th Legislative District Vote for One	Brian D. LEVINE	9	Bob SMITH	9												(Use	Write In e keyboard below)	9
New Jersey Assembly 17th Legislative District Vote for Two	Carlo DiLALLA	10	Joseph V. EGAN	10												(Use	Write In e keyboard below)	10
Vote for Two	Sanjay PATEL	11	Upendra CHIVUKULA	11												(Use	Write In e keyboard below)	11
Sheriff Vote for One	Frank PROVENZANO	12	Richard E. ARLINE	12												(Use	Write In e keyboard below)	12
Board of Chosen Freeholders Vote for One	Patricia WALSH	13	Keiona R. MILLER	13												(Use	Write In e keyboard below)	13
Township Council Ward 4 Vote for One	Michael ROTHBERG	14	Carl R.A. WRIGHT	14												(Use	Write In e keyboard below)	14

PUBLIC QUESTIONS	TO BE VOTED UPON
<section-header><section-header><text><text><section-header><text></text></section-header></text></text></section-header></section-header>	State Public Question No. 2 Constitutional Amendment To Set A State Minimum Mage With Annual Cost Of Living Increases Do you approve amending the State Constitution to set a State minimum we rate of at least \$8.25 per hour? The amendment also requires annual increases in that rate if there are annual increases in the cost of living. Disamendment to the State Constitution sets the State minimum was a fivel in effect under current law, or \$8.25 per hour, whichever is more. Constituting increases would be added each year. Also, if the federal minimum was rate is raised above the State rate, the State rate would be raised to match federal rate. Future cost of living increases then would be added to that rate rate.
YES 26 NO 26	YES 26 NO

SCHOOL ELECTION - FRANKLIN SCHOOL DISTRICT

School Election	NOMINATION BY PETITION	NOMINATION BY PETITION	NOMINATION BY PETITION	NOMINATION BY PETITION	PERSONAL CHOICE
For Membership to the	Nancy LaCORTE 34	Christine 34	Richard 34	Julia M. PRESLEY	Write In (Use keyboard below)34
Full Three Year Term Vote for Three					Write In (Use keyboard below) 35
					Write In (Use keyboard below) 36

OFFICIAL MACHINE BALLOT - GENERAL ELECTION TUESDAY, NOVEMBER 5, 2013, SOMERSET COUNTY, NEW JERSEY TOWNSHIP OF FRANKLIN, 4TH WARD



AFTER YOU HAVE COMPLETED VOTING THE ENTIRE BALLOT, PRESS THE ORAN ^{CAST} ^{VOTE} "CAST VOTE" BUTTON LOCATED ON YOUR LOWER RIGHT-HAND SIDE. DO NOT PRESS THE CAST VOTE BUTTON UNTIL YOU ARE SURE YOU ARE FINISH VOTING. ▲ B C D E F G H I J K L M O	NGE
CAST VOTE" BUTTON LOCATED ON YOUR LOWER RIGHT-HAND SIDE.	NGE
CAST VOTE" BUTTON LOCATED ON YOUR LOWER RIGHT-HAND SIDE.	NGE
CAST	
KEY TO THE RIGHT.	ROM
CLEARED AND THEN RE-TYPE THE NAME. TO MAKE A SPACE, PRESS THE ARR	r is
IF AN ERROR ON THE WRITE-IN IS MADE - BEFORE YOU PRESS "ENTER" ON WRITE-IN KEYPAD - PRESS THE ARROW KEY TO THE LEFT UNTIL THE ERRO	
WHOM YOU WISH TO VOTE. USE THE ARROW KEY FOR THE SPACE. THEN TYP THE LAST NAME. NOW PRESS "ENTER" WHICH IS LOCATED ON THE PAD.	-
3 AT THE BOTTOM OF THE BALLOT IS THE MAROON WRITE-IN KEYPAD, WHICH APPROXIMATELY WAIST HIGH. TYPE IN THE FIRST NAME OF THE CANDIDATE I	
2 A GREEN ARROW ← WILL BEGIN TO FLASH. (NOTE: THE "←" WILL CONTINUE FLASH UNTIL THE WRITE-IN IS COMPLETED).	IU
FOR (OFFICES WILL BE LISTED TO THE LEFT OF THE BALLOT) AND FOLLOW 1 ROW ACROSS TO THE PERSONAL CHOICE COLUMN AND PRESS THE BUTTON.	
UPON ENTERING THE VOTING BOOTH, LOCATE THE OFFICE YOU WISH TO VO	
PERSONAL CHOICE (WRITE-IN) INSTRUCTIONS The following is a step-by-step procedure for casting a write-in vote.	
WARNING that an improperly cast write-in vote will be void and not counted. When choosi personal choice (write-in), whatever office you choose to put in a personal choice for, that is only office to which the vote will be counted. Any improperly cast vote will not be cour Please read the face of the ballot carefully before taking this option. Should you have questions regarding the personal choice, please ask the district board worker before enter the voting booth.	s the nted. any
5 Part the curtains and exit the voting booth.	
the lower right hand corner of the machine. This electronically records all of your votes.	
may make a new selection. 4 After you have completed all your selections, then press the cast vote button OTE locate	-
$f 3$ To change any selection, press the square \Box again. The green arrow will disappear and	vou
	pear
against it, press the square \Box to the right of the word "NO." A green arrow \leftarrow will ap next to your selection.	vote
next to your selection.	-

INSTRUCTIONS FOR VOTING





Brett A Radi. Brett A. Radi, County Clerk

 \bigcirc

General Election	REPUBLICAI Column 1	N	DEMOCRATIC Column 2	C	NOMINATIO BY PETITIO Column 3		NOMINATIO BY PETITIO Column 4	ON	NOMINATIO BY PETITIO Column 5	DN	NOMINATION BY PETITION Column 6		NOMINATIC BY PETITIC Column 7	N	NOMINATION BY PETITION Column 8		RSONAL CH	OICE
Governor and Lieutenant Governor Vote for One Slate	Chris CHRISTIE Kimberly M. Guadagno	7	Barbara BUONO Milly Silva	7	William ARAUJO Maria Salamanca Peace and Freedom	7	Kenneth R. KAPLAN Brenda Bell Libertarian Party	7	Jeff BOSS Robert B. Thorne NSA Did 911	7	Steven WELZER Patricia Alessandrini Green Party	7	Diane W. SARE Bruce Todd Glass-Steagall Now	7	Hank SCHROEDER Patricia Moschella Don't Look Back	7	Write In (Use keyboard below)	7
State Senate 17th Legislative District Vote for One	Brian D. LEVINE	9	Bob SMITH	9												(Write In (Use keyboard below)	9
New Jersey Assembly 17th Legislative District Vote for Two	Carlo DiLALLA	10	Joseph V. EGAN	10												(Write In (Use keyboard below)	10
Vote for Two	Sanjay PATEL	11	Upendra CHIVUKULA	11												(Write In (Use keyboard below)	11
Sheriff Vote for One	Frank PROVENZANO	12	Richard E. ARLINE	12												(Write In (Use keyboard below)	12
Board of Chosen Freeholders Vote for One	Patricia WALSH	13	Keiona R. MILLER	13												(Write In (Use keyboard below)	13
Township Council Ward 5 Vote for One	Raleigh STEINHAUER	14	James VASSANELLA	14												(Write In (Use keyboard below)	14

PUBLIC QUESTIONS	TO BE VOTED UPON
<section-header><section-header><section-header><text><text><text></text></text></text></section-header></section-header></section-header>	STATE PUBLIC QUESTION NO. 2 CONSTITUTIONAL AMENDMENT TO SET A STATE MINIMUM WAGE WITH ANNUAL COST OF LIVING INCREASES Do you approve amending the State Constitution to set a State minimum we rate of at least \$8.25 per hour? The amendment also requires annual increases in that rate if there are annual increases in the cost of living. INTERPRETIVE STATEMENT This amendment to the State Constitution sets the State minimum wage and level in effect under current law, or \$8.25 per hour, whichever is more. Co- living increases would be added each year. Also, if the federal minimum we rate is raised above the State rate, the State rate would be raised to match federal rate. Future cost of living increases then would be added to that ra- rate.
YES 26 NO 26	YES 26 NO

SCHOOL ELECTION - FRANKLIN SCHOOL DISTRICT

School Election	NOMINATION BY PETITION	NOMINATION BY PETITION	NOMINATION BY PETITION	NOMINATION BY PETITION	PERSONAL CHOICE
For Membership to the	Nancy LaCORTE 34	Christine 34	Richard 34	Julia M. PRESLEY 34	Write In (Use keyboard below) 34
Board of Education Full Three Year Term Vote for Three					Write In (Use keyboard below) 35
					Write In (Use keyboard below)

\bigcirc \bigcirc **OFFICIAL MACHINE BALLOT - GENERAL ELECTION** TUESDAY, NOVEMBER 5, 2013, SOMERSET COUNTY, NEW JERSEY **TOWNSHIP OF FRANKLIN, 5TH WARD**



AFTER YOU HAVE COMPLETED VOTING THE ENTIRE BALLOT, PRESS THE ORAN ^{CAST} ^{VOTE} "CAST VOTE" BUTTON LOCATED ON YOUR LOWER RIGHT-HAND SIDE. DO NOT PRESS THE CAST VOTE BUTTON UNTIL YOU ARE SURE YOU ARE FINISH VOTING. ▲ B C D E F G H I J K L M O	NGE
CAST VOTE" BUTTON LOCATED ON YOUR LOWER RIGHT-HAND SIDE.	NGE
CAST VOTE" BUTTON LOCATED ON YOUR LOWER RIGHT-HAND SIDE.	NGE
CAST	
KEY TO THE RIGHT.	ROM
CLEARED AND THEN RE-TYPE THE NAME. TO MAKE A SPACE, PRESS THE ARR	r is
IF AN ERROR ON THE WRITE-IN IS MADE - BEFORE YOU PRESS "ENTER" ON WRITE-IN KEYPAD - PRESS THE ARROW KEY TO THE LEFT UNTIL THE ERRO	
WHOM YOU WISH TO VOTE. USE THE ARROW KEY FOR THE SPACE. THEN TYP THE LAST NAME. NOW PRESS "ENTER" WHICH IS LOCATED ON THE PAD.	-
3 AT THE BOTTOM OF THE BALLOT IS THE MAROON WRITE-IN KEYPAD, WHICH APPROXIMATELY WAIST HIGH. TYPE IN THE FIRST NAME OF THE CANDIDATE I	
2 A GREEN ARROW ← WILL BEGIN TO FLASH. (NOTE: THE "←" WILL CONTINUE FLASH UNTIL THE WRITE-IN IS COMPLETED).	IU
FOR (OFFICES WILL BE LISTED TO THE LEFT OF THE BALLOT) AND FOLLOW 1 ROW ACROSS TO THE PERSONAL CHOICE COLUMN AND PRESS THE BUTTON.	
UPON ENTERING THE VOTING BOOTH, LOCATE THE OFFICE YOU WISH TO VO	
PERSONAL CHOICE (WRITE-IN) INSTRUCTIONS The following is a step-by-step procedure for casting a write-in vote.	
WARNING that an improperly cast write-in vote will be void and not counted. When choosi personal choice (write-in), whatever office you choose to put in a personal choice for, that is only office to which the vote will be counted. Any improperly cast vote will not be cour Please read the face of the ballot carefully before taking this option. Should you have questions regarding the personal choice, please ask the district board worker before enter the voting booth.	s the nted. any
5 Part the curtains and exit the voting booth.	
the lower right hand corner of the machine. This electronically records all of your votes.	
may make a new selection. 4 After you have completed all your selections, then press the cast vote button OTE locate	-
$f 3$ To change any selection, press the square \Box again. The green arrow will disappear and	vou
	pear
against it, press the square \Box to the right of the word "NO." A green arrow \leftarrow will ap next to your selection.	vote
next to your selection.	-

INSTRUCTIONS FOR VOTING





Brett A Rah. Brett A. Radi, County Clerk

 \bigcirc


General Election	REPUBLICAN Column 1		DEMOCRAT Column 2		NOMINATIC BY PETITIC Column 3	N	NOMINATIO BY PETITIO Column 4	ON	NOMINATIO BY PETITIO Column 5	N	NOMINATIO BY PETITIO Column 6	N	NOMINATIO BY PETITIO Column 7	ON	NOMINATION BY PETITION Column 8		PERSONAL CHOICE
Governor and Lieutenant Governor Vote for One Slate	Chris CHRISTIE Kimberly M. Guadagno	7	Barbara BUONO Milly Silva	7	William ARAUJO Maria Salamanca Peace and Freedom	7	Kenneth R. KAPLAN Brenda Bell Libertarian Party	7	Jeff BOSS Robert B. Thorne NSA Did 911	7	Steven WELZER Patricia Alessandrini Green Party	7	Diane W. SARE Bruce Todd Glass-Steagall Now	7	Hank SCHROEDER Patricia Moschella Don't Look Back	7	7 Write In (Use keyboard below)
State Senate 22nd Legislative District Vote for One	Robert SHERR	9	Nicholas P. SCUTARI	9													Write In (Use keyboard below)
New Jersey Assembly 22nd Legislative District Vote for Two	Jeffrey D. FIRST	10	Gerald "Jerry" GREEN	10													Write In (Use keyboard below)10
Vote for Two	John CAMPBELL	11	Linda STENDER	11													Write In (Use keyboard below)
Sheriff Vote for One	Frank PROVENZANO	12	Richard E. ARLINE	12													Write In (Use keyboard below)
Board of Chosen Freeholders Vote for One	Patricia WALSH	13	Keiona R. MILLER	13													Write In (Use keyboard below)
Township Committee Vote for One	Gerard SEARFOSS	14	David BREEN	14													Write In (Use keyboard below)

PUBLIC QUESTIONS	TO BE VOTED UPON
<section-header><section-header><text><text><section-header><text></text></section-header></text></text></section-header></section-header>	<section-header><section-header><section-header><text><text><text></text></text></text></section-header></section-header></section-header>
YES 26 NO 26	YES 26 NO

SCHOOL ELECTION - GREEN BROOK SCHOOL DISTRICT

School Election	NOMINATION BY PETITION	NOMINATION BY PETITION	NOMINATION BY PETITION
For Membership to the Board of Education Full Three Year Term Vote for Three	James BENSCOTER 34	Gerald E. BINDER 34	No Petition Filed
For Membership to the Board of Education One Year Unexpired Term Vote for One	No Petition Filed		

\bigcirc \bigcirc **OFFICIAL MACHINE BALLOT - GENERAL ELECTION** TUESDAY, NOVEMBER 5, 2013, SOMERSET COUNTY, NEW JERSEY **TOWNSHIP OF GREEN BROOK**






PERSONAL CHC	DICE
Write In (Use keyboard below)	34
Write In (Use keyboard below)	35
Write In (Use keyboard below)	36
Write In (Use keyboard below)	37

1 Press the square □ to the right of the candidate of your choice. A green arrow will appear signifying your selection.						
2 To vote in favor of a question, press the square □ to the right of the word "YES." To vote against it, press the square □ to the right of the word "NO." A green arrow ← will appear next to your selection.						
3 To change any selection, press the square \Box again. The green arrow will disappear and you may make a new selection.						
4 After you have completed all your selections, then press the cast vote button vote located in the lower right hand corner of the machine. This electronically records all of your votes.						
5 Part the curtains and exit the voting booth.						
WARNING that an improperly cast write-in vote will be void and not counted. When choosing a personal choice (write-in), whatever office you choose to put in a personal choice for, that is the only office to which the vote will be counted. Any improperly cast vote will not be counted. Please read the face of the ballot carefully before taking this option. Should you have any questions regarding the personal choice, please ask the district board worker before entering the voting booth.						
PERSONAL CHOICE (WRITE-IN) INSTRUCTIONS						
 The following is a step-by-step procedure for casting a write-in vote. UPON ENTERING THE VOTING BOOTH, LOCATE THE OFFICE YOU WISH TO VOTE FOR (OFFICES WILL BE LISTED TO THE LEFT OF THE BALLOT) AND FOLLOW THIS ROW ACROSS TO THE PERSONAL CHOICE COLUMN AND PRESS THE BUTTON. 						
2 A GREEN ARROW ← WILL BEGIN TO FLASH. (NOTE: THE "←" WILL CONTINUE TO FLASH UNTIL THE WRITE-IN IS COMPLETED).						
3 AT THE BOTTOM OF THE BALLOT IS THE MAROON WRITE-IN KEYPAD, WHICH IS APPROXIMATELY WAIST HIGH. TYPE IN THE FIRST NAME OF THE CANDIDATE FOR WHOM YOU WISH TO VOTE. USE THE ARROW KEY FOR THE SPACE. THEN TYPE IN THE LAST NAME. NOW PRESS "ENTER" WHICH IS LOCATED ON THE PAD.						
IF AN ERROR ON THE WRITE-IN IS MADE - BEFORE YOU PRESS "ENTER" ON THE WRITE-IN KEYPAD - PRESS THE ARROW KEY TO THE LEFT UNTIL THE ERROR IS CLEARED AND THEN RE-TYPE THE NAME. TO MAKE A SPACE, PRESS THE ARROW KEY TO THE RIGHT.						
CLEARED AND THEN RE-TYPE THE NAME. TO MAKE A SPACE, PRESS THE ARROW						
CLEARED AND THEN RE-TYPE THE NAME. TO MAKE A SPACE, PRESS THE ARROW						
CLEARED AND THEN RE-TYPE THE NAME. TO MAKE A SPACE, PRESS THE ARROW KEY TO THE RIGHT. AFTER YOU HAVE COMPLETED VOTING THE ENTIRE BALLOT, PRESS THE ORANGE						

INSTRUCTIONS FOR VOTING







Brett A Radi

Brett A. Radi, County Clerk

 \bigcirc

General Election	REPUBLICA Column 1	N	DEMOCRAT Column 2	NOMINATION BY PETITION Column 3	
Governor and Lieutenant Governor Vote for One Slate	Chris CHRISTIE Kimberly M. Guadagno	7	Barbara BUONO Milly Silva	7	William ARAUJO Maria Salamanca Peace and Freedom
State Senate 16th District Vote for One	Christopher "Kip" BATEMAN	9	Christian R. MASTONDREA	9	
New Jersey Assembly 16th District	Jack M. CIATTARELLI	10	Marie CORFIELD	10	
Vote for Two	Donna M. SIMON	11	Ida OCHOTECO	11	
Sheriff Vote for One	Frank PROVENZANO	12	Richard E. ARLINE	12	
Board of Chosen Freeholders Vote for One	Patricia WALSH	13	Keiona R. MILLER	13	
Township Committee Vote for One	Frank DelCORE	14	Arthur "Art" SKAAR	14	

	PUBLIC QUESTIONS TO BE VOTED UP
<section-header><section-header><section-header><text><text><text></text></text></text></section-header></section-header></section-header>	State Public Question No. 2 Constitutional Amendment To Set A State Minimum Mage With Annual Cost Of Living Increases Or you approve amending the State Constitution to set a State minimum we rate of at least \$8.25 per hour? The amendment also requires annual increases in that rate if there are annual increases in the cost of living. District The amendment also requires annual increases in that rate if there are annual increases in the cost of living. District The Amendment also requires annual increases in the cost of living. District The Amendment also requires annual increases in the cost of living. District The Amendment also requires annual increases in the cost of living. District The Amendment also requires annual increases in the cost of living. District The Amendment to the State Constitution sets the State minimum was a flevel in effect under current law, or \$8.25 per hour, whichever is more. Cost living increases would be added each year. Also, if the federal minimum was rate is raised above the State rate, the State rate would be raised to match federal rate. Future cost of living increases then would be added to that rate rate.
YES 26 NO 26	YES 26 NO

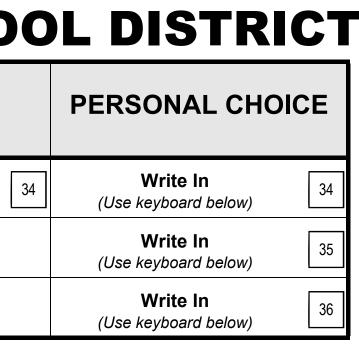
SCHOOL ELECTION - HILLSBOROUGH SCHOOL DISTRICT

School Election	NOMINATION	NOMINATION	NOMINATION		
	BY PETITION	BY PETITION	BY PETITION		
For Membership to the Board of Education Full Three Year Term Vote for Three	Gregory W. GILLETTE 34	Debashis "Dev" DUTTA 34	Thomas KINST		

OFFICIAL MACHINE BALLOT - GENERAL ELECTION TUESDAY, NOVEMBER 5, 2013, SOMERSET COUNTY, NEW JERSEY TOWNSHIP OF HILLSBOROUGH

	NOMINATION BY PETITION Column 4	NOMINATION BY PETITION Column 5	NOMINATION BY PETITION Column 6	NOMINATION BY PETITION Column 7
7	Kenneth R. 7 KAPLAN Brenda Bell Libertarian Party	Jeff BOSS Robert B. Thorne NSA Did 911	Steven WELZER Patricia Alessandrini Green Party	Diane W. SARE Bruce Todd Glass-Steagall Now
	Patrick McKNIGHT <i>Libertarian Party</i> 10			


PON								
JM wage eases	TOWNSHIP OF HILLSBOROUGH MUNICIPAL PUBLIC QUESTION Shall the Township Committee of the Township of Hillsborough modify and expand the uses and purposes of the Open Space Trust Fund to allow for not more than 20% of the Open Space Trust Fund tax collected in any one year to be utilized for the development and, or improvement of park and recreation facilities that are located on property within the open space and park inventory							
at the ost of wage ch the raised	for recreation, conservation and general open space purposes? INTERPRETIVE STATEMENT A yes vote will enable the Township of Hillsborough to appropriate up to 20% of funds collected in 2014 and thereafter from the Open Space Fund for the development and/or improvement of Park and Recreation Facilities on Township-owned property or property that has been purchased with proceeds from the Open Space Fund. A yes vote will not impact the existing balance of the Open Space Fund and will not raise the Township's open space tax. A yes vote does not mandate improvements be made but allows for the appropriation of funds for development or improvements.							
26	YES 26 NO	26						



	NOMINATION BY PETITION Column 8	PERSONAL CHOICE
7	Hank SCHROEDER Patricia Moschella Don't Look Back	7 Write In (Use keyboard below)
		Write In (Use keyboard below)9
		Write In (Use keyboard below)10
		Write In11(Use keyboard below)11
		Write In12(Use keyboard below)12
		Write In13(Use keyboard below)13
		Write In (Use keyboard below)

1 Press the square □ to the right of the candidate of your choice. A green arrow will appear signifying your selection.								
2 To vote in favor of a question, press the square □ to the right of the word "YES." To vote against it, press the square □ to the right of the word "NO." A green arrow ← will appear next to your selection.								
3 To change any selection, press the square \Box again. The green arrow will disappear and you may make a new selection.								
4 After you have completed all your selections, then press the cast vote button located in the lower right hand corner of the machine. This electronically records all of your votes.								
5 Part the curtains and exit the voting booth.								
WARNING that an improperly cast write-in vote will be void and not counted. When choosing a personal choice (write-in), whatever office you choose to put in a personal choice for, that is the only office to which the vote will be counted. Any improperly cast vote will not be counted. Please read the face of the ballot carefully before taking this option. Should you have any questions regarding the personal choice, please ask the district board worker before entering the voting booth.								
PERSONAL CHOICE (WRITE-IN) INSTRUCTIONS								
 The following is a step-by-step procedure for casting a write-in vote. UPON ENTERING THE VOTING BOOTH, LOCATE THE OFFICE YOU WISH TO VOTE FOR (OFFICES WILL BE LISTED TO THE LEFT OF THE BALLOT) AND FOLLOW THIS ROW ACROSS TO THE PERSONAL CHOICE COLUMN AND PRESS THE BUTTON. 								
2 A GREEN ARROW ← WILL BEGIN TO FLASH. (NOTE: THE "←" WILL CONTINUE TO FLASH UNTIL THE WRITE-IN IS COMPLETED).								
3 AT THE BOTTOM OF THE BALLOT IS THE MAROON WRITE-IN KEYPAD, WHICH IS APPROXIMATELY WAIST HIGH. TYPE IN THE FIRST NAME OF THE CANDIDATE FOR WHOM YOU WISH TO VOTE. USE THE ARROW KEY FOR THE SPACE. THEN TYPE IN THE LAST NAME. NOW PRESS "ENTER" WHICH IS LOCATED ON THE PAD.								
IF AN ERROR ON THE WRITE-IN IS MADE - BEFORE YOU PRESS "ENTER" ON THE WRITE-IN KEYPAD - PRESS THE ARROW KEY TO THE LEFT UNTIL THE ERROR IS CLEARED AND THEN RE-TYPE THE NAME. TO MAKE A SPACE, PRESS THE ARROW KEY TO THE RIGHT.								
CLEARED AND THEN RE-TYPE THE NAME. TO MAKE A SPACE, PRESS THE ARROW								
CLEARED AND THEN RE-TYPE THE NAME. TO MAKE A SPACE, PRESS THE ARROW								
CLEARED AND THEN RE-TYPE THE NAME. TO MAKE A SPACE, PRESS THE ARROW KEY TO THE RIGHT. AFTER YOU HAVE COMPLETED VOTING THE ENTIRE BALLOT, PRESS THE ORANGE								

INSTRUCTIONS FOR VOTING







Brett A Radi Brett A. Radi, County Clerk

 \bigcirc

General Election	REPUBLICAI Column 1	N	DEMOCRAT Column 2		NOMINATION BY PETITION Column 3
Governor and Lieutenant Governor Vote for One Slate	Chris CHRISTIE Kimberly M. Guadagno	7	Barbara BUONO Milly Silva	7	William ARAUJO Maria Salamanca Peace and Freedom
State Senate 16th District Vote for One	Christopher "Kip" BATEMAN	9	Christian R. MASTONDREA	9	
New Jersey Assembly 16th District	Jack M. CIATTARELLI	10	Marie CORFIELD	10	
Vote for Two	Donna M. SIMON	11	Ida OCHOTECO	11	
Sheriff Vote for One	Frank PROVENZANO	12	Richard E. ARLINE	12	
Board of Chosen Freeholders Vote for One	Patricia WALSH	13	Keiona R. MILLER	13	
Borough Council Vote for Two	Richard M. ONDERKO	14	Frank JUREWICZ	14	Sherri A. LYNN Citizens for Manville
	Susan ASHER	15	Harry P. BUGAL, Jr.	15	Lou PETZINGER Citizens for Manville


PUBLIC QUESTIONS	TO BE VOTED UPON
<section-header><section-header><text><text><section-header><text></text></section-header></text></text></section-header></section-header>	State Public Question No. 2 Constitutional Amendment To Set A State Minimum Wate of a upprove amending the State Constitution to set a State minimum wate of at least \$8.25 per hour? The amendment also requires annual increases in that rate if there are annual increases in the cost of living. District The amendment also requires annual increases in that rate if there are annual increases in the cost of living. District The Amendment also requires annual increases in the cost of living. District The Amendment also requires annual increases in the cost of living. District The Amendment also requires annual increases in the cost of living. District The Amendment to the State Constitution sets the State minimum wage at level in effect under current law, or \$8.25 per hour, whichever is more. Cost living increases would be added each year. Also, if the federal minimum ware to is raised above the State rate, the State rate would be raised to match federal rate. Future cost of living increases then would be added to that rate is raised above the State rate, the State rate would be added to that rate is raised above the State rate.
YES 26 NO 26	YES 26 NO

SCHOOL ELECTION - MANVILLE SCHOOL DISTRICT

School Election	NOMINATIO BY PETITIC		NOMINATI BY PETITI		NOMINATIO BY PETITIO		PERSONAL CHC	DICE
For Membership to the Board of Education Full Three Year Term Vote for Three	Kelly HARABIN	34	Sharon LUKAC	34	Arthur Thomas CORNELSON	34	Write In (Use keyboard below) Write In (Use keyboard below)	34
							Write In (Use keyboard below)	36


\bigcirc \bigcirc **OFFICIAL MACHINE BALLOT - GENERAL ELECTION** TUESDAY, NOVEMBER 5, 2013, SOMERSET COUNTY, NEW JERSEY **BOROUGH OF MANVILLE**

	NOMINATION BY PETITION Column 4	NOMINATION BY PETITION Column 5	NOMINATION BY PETITION Column 6	NOMINATION BY PETITION Column 7
7	Kenneth R. KAPLAN Brenda Bell Libertarian Party	Jeff 7 BOSS Robert B. Thorne NSA Did 911	Steven WELZER Patricia Alessandrini Green Party	Diane W. SARE Bruce Todd Glass-Steagall Now
	Patrick McKNIGHT Libertarian Party			
14				
15				



	NOMINATION BY PETITION Column 8	PERSONAL CHOICE	
7	Hank SCHROEDER Patricia Moschella Don't Look Back	7 Write In (Use keyboard below)	7
		Write In (Use keyboard below)	,
		Write In (Use keyboard below)	0
		Write In (Use keyboard below)1	1
		Write In (Use keyboard below)	2
		Write In (Use keyboard below)	3
		Write In (Use keyboard below)	4
		Write In (Use keyboard below)	5

INSTRUCTIONS FOR VOTING							
1 Press the square □ to the right of the candidate of your choice. A green arrow will appear signifying your selection.							
2 To vote in favor of a question, press the square □ to the right of the word "YES." To vote against it, press the square □ to the right of the word "NO." A green arrow ← will appear next to your selection.							
3 To change any selection, press the square □ again. The green arrow will disappear and you may make a new selection.							
4 After you have completed all your selections, then press the cast vote button located in the lower right hand corner of the machine. This electronically records all of your votes.							
5 Part the curtains and exit the voting booth.							
WARNING that an improperly cast write-in vote will be void and not counted. When choosing a personal choice (write-in), whatever office you choose to put in a personal choice for, that is the only office to which the vote will be counted. Any improperly cast vote will not be counted. Please read the face of the ballot carefully before taking this option. Should you have any questions regarding the personal choice, please ask the district board worker before entering the voting booth.							
PERSONAL CHOICE (WRITE-IN) INSTRUCTIONS The following is a step-by-step procedure for casting a write-in vote.							
1 UPON ENTERING THE VOTING BOOTH, LOCATE THE OFFICE YOU WISH TO VOTE FOR (OFFICES WILL BE LISTED TO THE LEFT OF THE BALLOT) AND FOLLOW THIS ROW ACROSS TO THE PERSONAL CHOICE COLUMN AND PRESS THE BUTTON.							
2 A GREEN ARROW ← WILL BEGIN TO FLASH. (NOTE: THE "←" WILL CONTINUE TO FLASH UNTIL THE WRITE-IN IS COMPLETED).							
3 AT THE BOTTOM OF THE BALLOT IS THE MAROON WRITE-IN KEYPAD, WHICH IS APPROXIMATELY WAIST HIGH. TYPE IN THE FIRST NAME OF THE CANDIDATE FOR WHOM YOU WISH TO VOTE. USE THE ARROW KEY FOR THE SPACE. THEN TYPE IN THE LAST NAME. NOW PRESS "ENTER" WHICH IS LOCATED ON THE PAD.							
WHOM YOU WISH TO VOTE. USE THE ARROW KEY FOR THE SPACE. THEN TYPE IN							
WHOM YOU WISH TO VOTE. USE THE ARROW KEY FOR THE SPACE. THEN TYPE IN							
WHOM YOU WISH TO VOTE. USE THE ARROW KEY FOR THE SPACE. THEN TYPE IN THE LAST NAME. NOW PRESS "ENTER" WHICH IS LOCATED ON THE PAD. IF AN ERROR ON THE WRITE-IN IS MADE - BEFORE YOU PRESS "ENTER" ON THE WRITE-IN KEYPAD - PRESS THE ARROW KEY TO THE LEFT UNTIL THE ERROR IS CLEARED AND THEN RE-TYPE THE NAME. TO MAKE A SPACE, PRESS THE ARROW							
 WHOM YOU WISH TO VOTE. USE THE ARROW KEY FOR THE SPACE. THEN TYPE IN THE LAST NAME. NOW PRESS "ENTER" WHICH IS LOCATED ON THE PAD. IF AN ERROR ON THE WRITE-IN IS MADE - BEFORE YOU PRESS "ENTER" ON THE WRITE-IN KEYPAD - PRESS THE ARROW KEY TO THE LEFT UNTIL THE ERROR IS CLEARED AND THEN RE-TYPE THE NAME. TO MAKE A SPACE, PRESS THE ARROW KEY TO THE RIGHT. AFTER YOU HAVE COMPLETED VOTING THE ENTIRE BALLOT, PRESS THE ORANGE CAST 							
 WHOM YOU WISH TO VOTE. USE THE ARROW KEY FOR THE SPACE. THEN TYPE IN THE LAST NAME. NOW PRESS "ENTER" WHICH IS LOCATED ON THE PAD. IF AN ERROR ON THE WRITE-IN IS MADE - BEFORE YOU PRESS "ENTER" ON THE WRITE-IN KEYPAD - PRESS THE ARROW KEY TO THE LEFT UNTIL THE ERROR IS CLEARED AND THEN RE-TYPE THE NAME. TO MAKE A SPACE, PRESS THE ARROW KEY TO THE RIGHT. AFTER YOU HAVE COMPLETED VOTING THE ENTIRE BALLOT, PRESS THE ORANGE CAST VOTE" BUTTON LOCATED ON YOUR LOWER RIGHT-HAND SIDE. DO NOT PRESS THE CAST VOTE BUTTON UNTIL YOU ARE SURE YOU ARE FINISHED 							







 \bigcirc

General Election	REPUBLICAN Column 1		DEMOCRATIC Column 2	C	NOMINATION BY PETITION Column 3
Governor and Lieutenant Governor Vote for One Slate	Chris CHRISTIE Kimberly M. Guadagno	7	Barbara BUONO Milly Silva	7	William ARAUJO Maria Salamanca Peace and Freedom
State Senate 16th District Vote for One	Christopher "Kip" BATEMAN	9	Christian R. MASTONDREA	9	
New Jersey Assembly 16th District	Jack M. CIATTARELLI	10	Marie CORFIELD	10	
Vote for Two	Donna M. SIMON	11	Ida OCHOTECO	11	
Sheriff Vote for One	Frank PROVENZANO	12	Richard E. ARLINE	12	
Board of Chosen Freeholders Vote for One	Patricia WALSH	13	Keiona R. MILLER	13	
Borough Council	Denene SMERDON	14	Sal CIURLEO	14	
Vote for Two	No Nomination Made		No Nomination Made		


PUBLIC QUESTIONS TO BE VOTED UPON						
<section-header><section-header><section-header><text><text><text></text></text></text></section-header></section-header></section-header>	State Public Question No. 2 Constitution A Mendment To Set A State Minimum Mage With Annual Cost Of Living Increases Do you approve amending the State Constitution to set a State minimum was at e of at least \$8.25 per hour? The amendment also requires annual increases in the cost of living. Difference are annual increases in the cost of living. Difference are annual increases in the cost of living. Difference are annual increases in the cost of living. Difference are annual increases in the cost of living. Difference are annual increases in the cost of living. Difference are annual increases in the cost of living. Difference are annual increases in the cost of living. Difference are annual increases in the cost of living. Difference are annual increases in the cost of living. Difference are annual increases in the cost of living increases would be added each year. Also, if the federal minimum was at the state rate. Future cost of living increases then would be raised to match at each an at the state rate. Future cost of living increases then would be added to that rate at each and at the state.					
YES 26 NO 26	YES 26 NO					

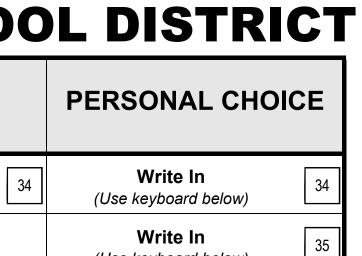
SCHOOL ELECTION - HILLSBOROUGH SCHOOL DISTRICT

School Election	NOMINATION	NOMINATION	NOMINATION
	BY PETITION	BY PETITION	BY PETITION
For Membership to the Board of Education Full Three Year Term Vote for Three	Gregory W. GILLETTE 34	Debashis "Dev" DUTTA 34	Thomas KINST

OFFICIAL MACHINE BALLOT - GENERAL ELECTION TUESDAY, NOVEMBER 5, 2013, SOMERSET COUNTY, NEW JERSEY BOROUGH OF MILLSTONE

	NOMINATION BY PETITION Column 4	NOMINATION BY PETITION Column 5	NOMINATION BY PETITION Column 6	NOMINATION BY PETITION Column 7
7	Kenneth R. KAPLAN Brenda Bell Libertarian Party	Jeff BOSS Robert B. Thorne NSA Did 911	Steven WELZER Patricia Alessandrini Green Party	Diane W. SARE Bruce Todd Glass-Steagall Now
	Patrick McKNIGHT 10 <i>Libertarian Party</i>			





(Use keyboard below)


Write In

(Use keyboard below)

36

	NOMINATION BY PETITION Column 8	PERSONAL CHOICE	
7	Hank SCHROEDER Patricia Moschella Don't Look Back	7 Write In (Use keyboard below)	7
		Write In (Use keyboard below)	,
		Write In (Use keyboard below)	0
		Write In (Use keyboard below)1	1
		Write In (Use keyboard below)	2
		Write In (Use keyboard below)	3
		Write In (Use keyboard below)	4
		Write In (Use keyboard below)	5

Press the square □ to the right of the candidate of your choice. A green arrow will appear signifying your selection.					
2 To vote in favor of a question, press the square □ to the right of the word "YES." To vote against it, press the square □ to the right of the word "NO." A green arrow ← will appear next to your selection.					
3 To change any selection, press the square □ again. The green arrow will disappear and you may make a new selection.					
4 After you have completed all your selections, then press the cast vote button located in the lower right hand corner of the machine. This electronically records all of your votes.					
5 Part the curtains and exit the voting booth.					
WARNING that an improperly cast write-in vote will be void and not counted. When choosing a personal choice (write-in), whatever office you choose to put in a personal choice for, that is the only office to which the vote will be counted. Any improperly cast vote will not be counted. Please read the face of the ballot carefully before taking this option. Should you have any questions regarding the personal choice, please ask the district board worker before entering the voting booth.					
PERSONAL CHOICE (WRITE-IN) INSTRUCTIONS The following is a step-by-step procedure for casting a write-in vote.					
1 UPON ENTERING THE VOTING BOOTH, LOCATE THE OFFICE YOU WISH TO VOTE FOR (OFFICES WILL BE LISTED TO THE LEFT OF THE BALLOT) AND FOLLOW THIS ROW ACROSS TO THE PERSONAL CHOICE COLUMN AND PRESS THE BUTTON.					
2 A GREEN ARROW ← WILL BEGIN TO FLASH. (NOTE: THE "←" WILL CONTINUE TO FLASH UNTIL THE WRITE-IN IS COMPLETED).					
${f 3}$ at the bottom of the ballot is the maroon write-in Keypad, which is					
APPROXIMATELY WAIST HIGH. TYPE IN THE FIRST NAME OF THE CANDIDATE FOR WHOM YOU WISH TO VOTE. USE THE ARROW KEY FOR THE SPACE. THEN TYPE IN THE LAST NAME. NOW PRESS "ENTER" WHICH IS LOCATED ON THE PAD.					
WHOM YOU WISH TO VOTE. USE THE ARROW KEY FOR THE SPACE. THEN TYPE IN					
WHOM YOU WISH TO VOTE. USE THE ARROW KEY FOR THE SPACE. THEN TYPE IN THE LAST NAME. NOW PRESS "ENTER" WHICH IS LOCATED ON THE PAD. IF AN ERROR ON THE WRITE-IN IS MADE - BEFORE YOU PRESS "ENTER" ON THE WRITE-IN KEYPAD - PRESS THE ARROW KEY TO THE LEFT UNTIL THE ERROR IS CLEARED AND THEN RE-TYPE THE NAME. TO MAKE A SPACE, PRESS THE ARROW					
 WHOM YOU WISH TO VOTE. USE THE ARROW KEY FOR THE SPACE. THEN TYPE IN THE LAST NAME. NOW PRESS "ENTER" WHICH IS LOCATED ON THE PAD. IF AN ERROR ON THE WRITE-IN IS MADE - BEFORE YOU PRESS "ENTER" ON THE WRITE-IN KEYPAD - PRESS THE ARROW KEY TO THE LEFT UNTIL THE ERROR IS CLEARED AND THEN RE-TYPE THE NAME. TO MAKE A SPACE, PRESS THE ARROW KEY TO THE RIGHT. AFTER YOU HAVE COMPLETED VOTING THE ENTIRE BALLOT, PRESS THE ORANGE CAST 					
 WHOM YOU WISH TO VOTE. USE THE ARROW KEY FOR THE SPACE. THEN TYPE IN THE LAST NAME. NOW PRESS "ENTER" WHICH IS LOCATED ON THE PAD. IF AN ERROR ON THE WRITE-IN IS MADE - BEFORE YOU PRESS "ENTER" ON THE WRITE-IN KEYPAD - PRESS THE ARROW KEY TO THE LEFT UNTIL THE ERROR IS CLEARED AND THEN RE-TYPE THE NAME. TO MAKE A SPACE, PRESS THE ARROW KEY TO THE RIGHT. AFTER YOU HAVE COMPLETED VOTING THE ENTIRE BALLOT, PRESS THE ORANGE CAST VOTE" BUTTON LOCATED ON YOUR LOWER RIGHT-HAND SIDE. DO NOT PRESS THE CAST VOTE BUTTON UNTIL YOU ARE SURE YOU ARE FINISHED 					







 \bigcirc

General Election	REPUBLICAN Column 1				NOMINATION BY PETITION Column 3
Governor and Lieutenant Governor Vote for One Slate	Chris CHRISTIE Kimberly M. Guadagno	7	Barbara BUONO Milly Silva	7	William ARAUJO Maria Salamanca Peace and Freedom
State Senate 16th District Vote for One	Christopher "Kip" BATEMAN	9	Christian R. MASTONDREA	9	
New Jersey Assembly 16th District	Jack M. CIATTARELLI	10	Marie CORFIELD	10	
Vote for Two	Donna M. SIMON	11	Ida OCHOTECO	11	
Sheriff Vote for One	Frank PROVENZANO	12	Richard E. ARLINE	12	
Board of Chosen Freeholders Vote for One	Patricia WALSH	13	Keiona R. MILLER	13	
Township Committee	Ed TRZASKA	14	Ernest J. WILLSON	14	
Vote for Two	Patricia GRAHAM	15	Sarah ROBERTS	15	

PUBLIC QUESTIONS	TO BE VOTED UPON
<section-header><section-header><text><text><section-header><text></text></section-header></text></text></section-header></section-header>	<section-header><section-header><section-header><text><text><text></text></text></text></section-header></section-header></section-header>
YES 26 NO 26	YES 26 NO

SCHOOL ELECTION - MONTGOMERY SCHOOL DISTRICT

School Election	NOMINATION BY PETITION	NOMINATION BY PETITION	NOMINATION BY PETITION
For Membership to the	Dharmesh DOSHI 34	Shalini BHARGAVA 34	Nicholas HLADICK
Board of Education Full Three Year Term Vote for Three			
For Membership to the Board of Education	Lei YU 37		
One Year Unexpired Term Vote for One			

OFFICIAL MACHINE BALLOT - GENERAL ELECTION TUESDAY, NOVEMBER 5, 2013, SOMERSET COUNTY, NEW JERSEY TOWNSHIP OF MONTGOMERY


	NOMINATION BY PETITION Column 4	NOMINATION BY PETITION Column 5	NOMINATION BY PETITION Column 6	NOMINATION BY PETITION Column 7
7	Kenneth R. KAPLAN Brenda Bell Libertarian Party	7 Jeff 7 BOSS Robert B. Thorne NSA Did 911	Steven WELZER Patricia Alessandrini Green Party	Diane W. SARE Bruce Todd Glass-Steagall Now
	Patrick McKNIGHT Libertarian Party	0		



	NOMINATION BY PETITION	NOMINATION BY PETITION	PERSONAL CHOICE
34	Ramesh DURVASULA 34	Sandra M. DONNAY 34	Write In (Use keyboard below)
			Write In (Use keyboard below)
			Write In (Use keyboard below)
			Write In (Use keyboard below)

	NOMINATION BY PETITION Column 8	PERSONAL CHOICE	
7	Hank SCHROEDER Patricia Moschella Don't Look Back	7 Write In (Use keyboard below)	7
		Write In (Use keyboard below)	,
		Write In (Use keyboard below)	0
		Write In (Use keyboard below)1	1
		Write In (Use keyboard below)	2
		Write In (Use keyboard below)	3
		Write In (Use keyboard below)	4
		Write In (Use keyboard below)	5

Press the square □ to the right of the candidate of your choice. A green arrow will appear signifying your selection.					
2 To vote in favor of a question, press the square □ to the right of the word "YES." To vote against it, press the square □ to the right of the word "NO." A green arrow ← will appear next to your selection.					
3 To change any selection, press the square □ again. The green arrow will disappear and you may make a new selection.					
4 After you have completed all your selections, then press the cast vote button located in the lower right hand corner of the machine. This electronically records all of your votes.					
5 Part the curtains and exit the voting booth.					
WARNING that an improperly cast write-in vote will be void and not counted. When choosing a personal choice (write-in), whatever office you choose to put in a personal choice for, that is the only office to which the vote will be counted. Any improperly cast vote will not be counted. Please read the face of the ballot carefully before taking this option. Should you have any questions regarding the personal choice, please ask the district board worker before entering the voting booth.					
PERSONAL CHOICE (WRITE-IN) INSTRUCTIONS The following is a step-by-step procedure for casting a write-in vote.					
1 UPON ENTERING THE VOTING BOOTH, LOCATE THE OFFICE YOU WISH TO VOTE FOR (OFFICES WILL BE LISTED TO THE LEFT OF THE BALLOT) AND FOLLOW THIS ROW ACROSS TO THE PERSONAL CHOICE COLUMN AND PRESS THE BUTTON.					
2 A GREEN ARROW ← WILL BEGIN TO FLASH. (NOTE: THE "←" WILL CONTINUE TO FLASH UNTIL THE WRITE-IN IS COMPLETED).					
${f 3}$ at the bottom of the ballot is the maroon write-in Keypad, which is					
APPROXIMATELY WAIST HIGH. TYPE IN THE FIRST NAME OF THE CANDIDATE FOR WHOM YOU WISH TO VOTE. USE THE ARROW KEY FOR THE SPACE. THEN TYPE IN THE LAST NAME. NOW PRESS "ENTER" WHICH IS LOCATED ON THE PAD.					
WHOM YOU WISH TO VOTE. USE THE ARROW KEY FOR THE SPACE. THEN TYPE IN					
WHOM YOU WISH TO VOTE. USE THE ARROW KEY FOR THE SPACE. THEN TYPE IN THE LAST NAME. NOW PRESS "ENTER" WHICH IS LOCATED ON THE PAD. IF AN ERROR ON THE WRITE-IN IS MADE - BEFORE YOU PRESS "ENTER" ON THE WRITE-IN KEYPAD - PRESS THE ARROW KEY TO THE LEFT UNTIL THE ERROR IS CLEARED AND THEN RE-TYPE THE NAME. TO MAKE A SPACE, PRESS THE ARROW					
 WHOM YOU WISH TO VOTE. USE THE ARROW KEY FOR THE SPACE. THEN TYPE IN THE LAST NAME. NOW PRESS "ENTER" WHICH IS LOCATED ON THE PAD. IF AN ERROR ON THE WRITE-IN IS MADE - BEFORE YOU PRESS "ENTER" ON THE WRITE-IN KEYPAD - PRESS THE ARROW KEY TO THE LEFT UNTIL THE ERROR IS CLEARED AND THEN RE-TYPE THE NAME. TO MAKE A SPACE, PRESS THE ARROW KEY TO THE RIGHT. AFTER YOU HAVE COMPLETED VOTING THE ENTIRE BALLOT, PRESS THE ORANGE CAST 					
 WHOM YOU WISH TO VOTE. USE THE ARROW KEY FOR THE SPACE. THEN TYPE IN THE LAST NAME. NOW PRESS "ENTER" WHICH IS LOCATED ON THE PAD. IF AN ERROR ON THE WRITE-IN IS MADE - BEFORE YOU PRESS "ENTER" ON THE WRITE-IN KEYPAD - PRESS THE ARROW KEY TO THE LEFT UNTIL THE ERROR IS CLEARED AND THEN RE-TYPE THE NAME. TO MAKE A SPACE, PRESS THE ARROW KEY TO THE RIGHT. AFTER YOU HAVE COMPLETED VOTING THE ENTIRE BALLOT, PRESS THE ORANGE CAST VOTE" BUTTON LOCATED ON YOUR LOWER RIGHT-HAND SIDE. DO NOT PRESS THE CAST VOTE BUTTON UNTIL YOU ARE SURE YOU ARE FINISHED 					







Brett A Radi.

Brett A. Radi, County Clerk

 \bigcirc

General Election	REPUBLICA Column 1	N	DEMOCRAT Column 2		NOMINATIO BY PETITIO Column 3	ON	NOMINATIO BY PETITIO Column 4	ON	NOMINATIO BY PETITIO Column 5		NOMINATIO BY PETITIO Column 6	N	NOMINATIO BY PETITIO Column 7	N	NOMINATIO BY PETITIO Column 8	N	PERSONAL CH	IOICE
Governor and Lieutenant Governor Vote for One Slate	Chris CHRISTIE Kimberly M. Guadagno	7	Barbara BUONO Milly Silva	7	William ARAUJO Maria Salamanca Peace and Freedom	7	Kenneth R. KAPLAN Brenda Bell Libertarian Party	7	Jeff BOSS Robert B. Thorne NSA Did 911	7	Steven WELZER Patricia Alessandrini Green Party	7	Diane W. SARE Bruce Todd Glass-Steagall Now	7	Hank SCHROEDER Patricia Moschella Don't Look Back	7	Write In (Use keyboard below)	7
State Senate 22nd Legislative District Vote for One	Robert SHERR	9	Nicholas P. SCUTARI	9													Write In (Use keyboard below)	9
New Jersey Assembly 22nd Legislative District Vote for Two	Jeffrey D. FIRST	10	Gerald "Jerry" GREEN	10													Write In (Use keyboard below)	10
Vote for Two	John CAMPBELL	11	Linda STENDER	11													Write In (Use keyboard below)	11
Sheriff Vote for One	Frank PROVENZANO	12	Richard E. ARLINE	12													Write In (Use keyboard below)	12
Board of Chosen Freeholders Vote for One	Patricia WALSH	13	Keiona R. MILLER	13													Write In (Use keyboard below)	13

PUBLIC QUESTIONS	TO BE VOTED UPON
<section-header><section-header><text><text><section-header><text></text></section-header></text></text></section-header></section-header>	State Public Question No. 2 Constitutional Amendment To Set A State Minimum Wage With Annual Cost Of Living Increases Do you approve amending the State Constitution to set a State minimum we rate of at least \$8.25 per hour? The amendment also requires annual increases in that rate if there are annual increases in the cost of living. Interpretive State Minimum wage at level in effect under current law, or \$8.25 per hour, whichever is more. Co- living increases would be added each year. Also, if the federal minimum we rate is raised above the State rate, the State rate would be raised to match federal rate. Future cost of living increases then would be added to that rate rate.
YES 26 NO 26	YES 26 NO

SCHOOL ELECTION - NORTH PLAINFIELD SCHOOL DISTRICT

School Election	NOMINATION BY PETITION	NOMINATION BY PETITION	NOMINATION BY PETITION	NOMINATION BY PETITION	NOMINATION BY PETITION	PERSONAL CHOICE
For Membership to the Board of Education Full Three Year Term Vote for Three	Thomas N. KASPER 34	Heather R. NGOMA 34	John A. FELLIN, Jr.	34 Linda L. BOND-NELSON 34	Nancy Maynard SZAROLETA 34	Write In (Use keyboard below)34Write In (Use keyboard below)35
						Write In (Use keyboard below) 36

\bigcirc \bigcirc **OFFICIAL MACHINE BALLOT - GENERAL ELECTION** TUESDAY, NOVEMBER 5, 2013, SOMERSET COUNTY, NEW JERSEY **BOROUGH OF NORTH PLAINFIELD**



 1 Press the square □ to the right of the candidate of your choice. A green arrow will appear signifying your selection. 2 To vote in favor of a question, press the square □ to the right of the word "YES." To vote against it, press the square □ to the right of the word "NO." A green arrow - will appear next to your selection. 3 To change any selection, press the square □ again. The green arrow will disappear and you may make a new selection. 4 After you have completed all your selections, then press the cast vote button control to the lower right hand corner of the machine. This electronically records all of your votes. 5 Part the curtains and exit the voting booth. WARNING that an improperly cast write-in vote will be void and not counted. When choosing a personal choice (write-in), whatever office you choose to put in a personal choice for, that is the only office to which the vote will be counted. Any improperly cast vote will not be counted. Please read the face of the ballot carefully before taking this option. Should you have any questions regarding the personal choice, please ask the district board worker before entering the voting booth. PERSONAL CHOICE (WRITE-IN) INSTRUCTIONS The following is a step-by-step procedure for casting a write-in vote. 1 UPON ENTERING THE VOTING BOOTH, LOCATE THE OFFICE YOU WISH TO VOTE FOR (OFFICES WILL BE LISTED TO THE LEFT OF THE BALLOT) AND FOLLOW THIS ROW ACROSS TO THE PERSONAL CHOICE COLUMN AND PRESS THE BUTTON. 2 A GREEN ARROW - WILL BEGIN TO FLASH. (NOTE: THE "-" WILL CONTINUE TO FLASH UNTIL THE WRITE-IN IS COMPLETED). 3 AT THE BOTTOM OF THE BALLOT IS THE MAROON WRITE-IN KEYPAD, WHICH IS APPROXIMATELY WAIST HIGH. TYPE IN THE FIRST NAME OF THE CANDIDATE FOR WHOM YOU WISH TO VOTE. SHE ARROW KEY FOR THE SPACE. THEN TYPE IN THE LAST NAME. NOW PRESS "ENTER" WHICH IS LOCATED ON THE PAD. IF AN ERROR ON THE WRITE-IN IS MADE - BEFORE YOU PRESS "THE RON THE WRITE-IN WEY PAD -	INSTRUCTIONS FOR VOTING
against it, press the square □ to the right of the word "NO." A green arrow - will appear next to your selection. 3 To change any selection, press the square □ again. The green arrow will disappear and you may make a new selection. 4 After you have completed all your selections, then press the cast vote button	
 may make a new selection. 4 After you have completed all your selections, then press the cast vote button with a located in the lower right hand comer of the machine. This electronically records all of your votes. 5 Part the curtains and exit the voting booth. WARNING that an improperly cast write-in vote will be void and not counted. When choosing a personal choice (write-in), whatever office you choose to put in a personal choice for, that is the only office to which the vote will be counted. Any improperly cast vote will not be counted. Please read the face of the ballot carefully before taking this option. Should you have any questions regarding the personal choice, please ask the district board worker before entering the voting booth. PERSONAL CHOICE (WRITE-IN) INSTRUCTIONS The following is a step-by-step procedure for casting a write-in vote. 1 UPON ENTERING THE VOTING BOOTH, LOCATE THE OFFICE YOU WISH TO VOTE FOR (OFFICES WILL BE LISTED TO THE LEFT OF THE BALLOT) AND FOLLOW THIS ROW ACROSS TO THE PERSONAL CHOICE COLUMN AND PRESS THE BUTTON. 2 A GREEN ARROW - WILL BEGIN TO FLASH. (NOTE: THE "-" WILL CONTINUE TO FLASH UNTIL THE WRITE-IN IS COMPLETED). 3 AT THE BOTTOM OF THE BALLOT IS THE MAROON WRITE-IN KEYPAD, WHICH IS APPROXIMATELY WAIST HIGH. TYPE IN THE FIRST NAME OF THE SPACE. THEN TYPE IN THE LAST NAME. NOW PRESS "ENTER" WHICH IS LOCATED ON THE PAD. IF AN ERROR ON THE WRITE-IN IS MADE - BEFORE YOU PRESS "ENTER" ON THE WRITE-IN KEYPAD - PRESS THE ARROW KEY TO THE LEFT UNTIL THE ERROR IS CLEARED AND THEN RE-TYPE THE NAME. TO MAKE A SPACE, PRESS THE ARROW KEY TO THE LEFT ON THE WRITE-IN KEYPAD - PRESS THE ARROW KEY TO THE LEFT UNTIL THE ERROR IS CLEARED AND THEN RE-TYPE THE NAME. TO MAKE A SPACE, PRESS THE ARROW KEY TO THE RIGHT. AFTER YOU HAVE COMPLETED VOTING THE ENTIRE BALLOT, PRESS THE ARROW KEY TO THE RIGHT. AFTER YOU HAVE COMPLETED VOTING THE ENTIRE BALLOT, PRESS THE ARROW KEY TO THE RIGHT.	against it, press the square \Box to the right of the word "NO." A green arrow \leftarrow will appear
 4 After you have completed all your selections, then press the cast vote button ^[vore] located in the lower right hand corner of the machine. This electronically records all of your votes. 5 Part the curtains and exit the voting booth. WARNING that an improperly cast write-in vote will be void and not counted. When choosing a personal choice (write-in), whatever office you choose to put in a personal choice for, that is the only office to which the vote will be counted. Any improperly cast vote will not be counted. Please read the face of the ballot carefully before taking this option. Should you have any questions regarding the personal choice, please ask the district board worker before entering the voting booth. PERSONAL CHOICE (WRITE-IN) INSTRUCTIONS The following is a step-by-step procedure for casting a write-in vote. 1 UPON ENTERING THE VOTING BOOTH, LOCATE THE OFFICE YOU WISH TO VOTE FOR (OFFICES WILL BE LISTED TO THE LEFT OF THE BALLOT) AND FOLLOW THIS ROW ACROSS TO THE PERSONAL CHOICE COLUMN AND PRESS THE BUTTON. 2 A GREEN ARROW → WILL BEGIN TO FLASH. (NOTE: THE "→" WILL CONTINUE TO FLASH UNTIL THE WRITE-IN IS COMPLETED). 3 AT THE BOTTOM OF THE BALLOT IS THE MAROON WRITE-IN KEYPAD, WHICH IS APPROXIMATELY WAIST HIGH. TYPE IN THE FIRST NAME OF THE SANDIDATE FOR WHOM YOU WISH TO VOTE. USE THE ARROW KEY FOR THE SPACE. THEN TYPE IN THE LAST NAME. NOW PRESS "ENTER" WHICH IS LOCATED ON THE PAD. IF AN ERROR ON THE WRITE-IN IS MADE - BEFORE YOU PRESS "ENTER" ON THE WRITE-IN KEYPAD - PRESS THE ARROW KEY TO THE LEFT UNTIL THE ERROR IS CLEARED AND THEN RE-TYPE THE NAME. TO MAKE A SPACE, PRESS THE ARROW KEY TO THE RIGHT. AFTER YOU HAVE COMPLETED VOTING THE ENTIRE BALLOT, PRESS THE ARROW KEY TO THE RIGHT. AFTER YOU HAVE COMPLETED VOTING THE ENTIRE BALLOT, PRESS THE ARROW KEY TO THE RIGHT. AFTER YOU HAVE COMPLETED VOTING THE ENTIRE BALLOT, PRESS THE ARROW KEY TO THE RIGHT. AFTER YOU HAVE COMPLETED	may make a new selection.
 5 Part the curtains and exit the voting booth. WARNING that an improperly cast write-in vote will be void and not counted. When choosing a personal choice (write-in), whatever office you choose to put in a personal choice for, that is the only office to which the vote will be counted. Any improperly cast vote will not be counted. Please read the face of the ballot carefully before taking this option. Should you have any questions regarding the personal choice, please ask the district board worker before entering the voting booth. PERSONAL CHOICE (WRITE-IN) INSTRUCTIONS worker before entering the voting booth. DPON ENTERING THE VOTING BOOTH, LOCATE THE OFFICE YOU WISH TO VOTE FOR (OFFICES WILL BE LISTED TO THE LEFT OF THE BALLOT) AND FOLLOW THIS ROW ACROSS TO THE PERSONAL CHOICE COLUMN AND PRESS THE BUTTON. A GREEN ARROW → WILL BEGIN TO FLASH. (NOTE: THE "-" WILL CONTINUE TO FLASH UNTIL THE WRITE-IN IS COMPLETED). AT THE BOTTOM OF THE BALLOT IS THE MAROON WRITE-IN KEYPAD, WHICH IS APPROXIMATELY WAIST HIGH. TYPE IN THE FIRST NAME OF THE CANDIDATE FOR WHOM YOU WISH TO VOTE. USE THE ARROW KEY FOR THE SPACE. THEN TYPE IN THE LAST NAME. NOW PRESS "ENTER" WHICH IS LOCATED ON THE PAD. IF AN ERROR ON THE WRITE-IN IS MADE - BEFORE YOU PRESS THEARROW KEY TO THE LEFT UNTIL THE ERROR IS CLEARED AND THEN RE-TYPE THE NAME. TO MAKE A SPACE, PRESS THE ARROW KEY TO THE LEFT UNTIL THE ERROR IS CLEARED AND THEN RE-TYPE THE NAME. TO MAKE A SPACE, PRESS THE ARROW KEY TO THE RIGHT. AFTER YOU HAVE COMPLETED VOTING THE ENTIRE BALLOT, PRESS THE ORANGE INTER THE VIEW IS TO LOCATED ON YOUR LOWER RIGHT-HAND SIDE. DO NOT PRESS THE CAST VOTE BUTTON UNTIL YOU ARE SURE YOU ARE FINISHED VOTING. I II ► A B C D E F G H I J K L M O O 	4 After you have completed all your selections, then press the cast vote button vote located in
 WARNING that an improperly cast write-in vote will be void and not counted. When choosing a personal choice (write-in), whatever office you choose to put in a personal choice for, that is the only office to which the vote will be counted. Any improperly cast vote will not be counted. Please read the face of the ballot carefully before taking this option. Should you have any questions regarding the personal choice, please ask the district board worker before entering the voting booth. PERSONAL CHOICE (WRITE-IN) INSTRUCTIONS The following is a step-by-step procedure for casting a write-in vote. YUPON ENTERING THE VOTING BOOTH, LOCATE THE OFFICE YOU WISH TO VOTE FOR (OFFICES WILL BE LISTED TO THE LEFT OF THE BALLOT) AND FOLLOW THIS ROW ACROSS TO THE PERSONAL CHOICE COLUMN AND PRESS THE BUTTON. A GREEN ARROW – WILL BEGIN TO FLASH. (NOTE: THE "-" WILL CONTINUE TO FLASH UNTIL THE WRITE-IN IS COMPLETED). AT THE BOTTOM OF THE BALLOT IS THE MAROON WRITE-IN KEYPAD, WHICH IS APPROXIMATELY WAIST HIGH. TYPE IN THE FIRST NAME OF THE CANDIDATE FOR WHOM YOU WISH TO VOTE. USE THE ARROW KEY FOR THE SPACE. THEN TYPE IN THE LAST NAME. NOW PRESS "ENTER" WHICH IS LOCATED ON THE PAD. IF AN ERROR ON THE WRITE-IN IS MADE - BEFORE YOU PRESS "ENTER" ON THE WRITE-IN KEYPAD - PRESS THE ARROW KEY TO THE LEFT UNTIL THE ERROR IS CLEARED AND THEN RE-TYPE THE NAME. TO MAKE A SPACE, PRESS THE ARROW KEY TO THE RIGHT. AFTER YOU HAVE COMPLETED VOTING THE ENTIRE BALLOT, PRESS THE ORANGE [
 personal choice (write-in), whatever office you choose to put in a personal choice for, that is the only office to which the vote will be counted. Any improperly cast vote will not be counted. Please read the face of the ballot carefully before taking this option. Should you have any questions regarding the personal choice, please ask the district board worker before entering the voting booth. PERSONAL CHOICE (WRITE-IN) INSTRUCTIONS The following is a step-by-step procedure for casting a write-in vote. UPON ENTERING THE VOTING BOOTH, LOCATE THE OFFICE YOU WISH TO VOTE FOR (OFFICES WILL BE LISTED TO THE LEFT OF THE BALLOT) AND FOLLOW THIS ROW ACROSS TO THE PERSONAL CHOICE COLUMN AND PRESS THE BUTTON. A GREEN ARROW – WILL BEGIN TO FLASH. (NOTE: THE "-" WILL CONTINUE TO FLASH UNTIL THE WRITE-IN IS COMPLETED). At THE BOTTOM OF THE BALLOT IS THE MAROON WRITE-IN KEYPAD, WHICH IS APPROXIMATELY WAIST HIGH. TYPE IN THE FIRST NAME OF THE CANDIDATE FOR WHOM YOU WISH TO VOTE. USE THE ARROW KEY FOR THE SPACE. THEN TYPE IN THE LAST NAME. NOW PRESS "ENTER" WHICH IS LOCATED ON THE PAD. IF AN ERROR ON THE WRITE-IN IS MADE - BEFORE YOU PRESS "ENTER" ON THE WRITE-IN KEYPAD - PRESS THE ARROW KEY TO THE LEFT UNTIL THE ERROR IS CLEARED AND THEN RE-TYPE THE NAME. TO MAKE A SPACE, PRESS THE ARROW KEY TO THE LEFT UNTIL THE ERROR IS CLEARED AND THEN RE-TYPE THE NAME. TO MAKE A SPACE, PRESS THE ARROW KEY TO THE RIGHT. AFTER YOU HAVE COMPLETED VOTING THE ENTIRE BALLOT, PRESS THE ORANGE [CAST VOTE" BUTTON LOCATED ON YOUR LOWER RIGHT-HAND SIDE. DO NOT PRESS THE CAST VOTE BUTTON UNTIL YOU ARE SURE YOU ARE FINISHED VOTING. I II A B C D E F G H I J K L M O O 	5 Part the curtains and exit the voting booth.
The following is a step-by-step procedure for casting a write-in vote. 1 UPON ENTERING THE VOTING BOOTH, LOCATE THE OFFICE YOU WISH TO VOTE FOR (OFFICES WILL BE LISTED TO THE LEFT OF THE BALLOT) AND FOLLOW THIS ROW ACROSS TO THE PERSONAL CHOICE COLUMN AND PRESS THE BUTTON. 2 A GREEN ARROW → WILL BEGIN TO FLASH. (NOTE: THE "→" WILL CONTINUE TO FLASH UNTIL THE WRITE-IN IS COMPLETED). 3 AT THE BOTTOM OF THE BALLOT IS THE MAROON WRITE-IN KEYPAD, WHICH IS APPROXIMATELY WAIST HIGH. TYPE IN THE FIRST NAME OF THE CANDIDATE FOR WHOM YOU WISH TO VOTE. USE THE ARROW KEY FOR THE SPACE. THEN TYPE IN THE LAST NAME. NOW PRESS "ENTER" WHICH IS LOCATED ON THE PAD. IF AN ERROR ON THE WRITE-IN IS MADE - BEFORE YOU PRESS "ENTER" ON THE WRITE-IN KEYPAD - PRESS THE ARROW KEY TO THE LEFT UNTIL THE ERROR IS CLEARED AND THEN RE-TYPE THE NAME. TO MAKE A SPACE, PRESS THE ARROW KEY TO THE RIGHT. AFTER YOU HAVE COMPLETED VOTING THE ENTIRE BALLOT, PRESS THE ORANGE Image: The cast vote BUTTON UNTIL YOU ARE SURE YOU ARE FINISHED VOTING. Image: Image: The cast vote BUTTON UNTIL YOU ARE SURE YOU ARE FINISHED VOTING.	personal choice (write-in), whatever office you choose to put in a personal choice for, that is the only office to which the vote will be counted. Any improperly cast vote will not be counted. Please read the face of the ballot carefully before taking this option. Should you have any questions regarding the personal choice, please ask the district board worker before entering
 2 A GREEN ARROW → WILL BEGIN TO FLASH. (NOTE: THE "→" WILL CONTINUE TO FLASH UNTIL THE WRITE-IN IS COMPLETED). 3 AT THE BOTTOM OF THE BALLOT IS THE MAROON WRITE-IN KEYPAD, WHICH IS APPROXIMATELY WAIST HIGH. TYPE IN THE FIRST NAME OF THE CANDIDATE FOR WHOM YOU WISH TO VOTE. USE THE ARROW KEY FOR THE SPACE. THEN TYPE IN THE LAST NAME. NOW PRESS "ENTER" WHICH IS LOCATED ON THE PAD. IF AN ERROR ON THE WRITE-IN IS MADE - BEFORE YOU PRESS "ENTER" ON THE WRITE-IN KEYPAD - PRESS THE ARROW KEY TO THE LEFT UNTIL THE ERROR IS CLEARED AND THEN RE-TYPE THE NAME. TO MAKE A SPACE, PRESS THE ARROW KEY TO THE RIGHT. AFTER YOU HAVE COMPLETED VOTING THE ENTIRE BALLOT, PRESS THE ORANGE ON NOT PRESS THE CAST VOTE BUTTON UNTIL YOU ARE SURE YOU ARE FINISHED VOTING. I II A B C D E F G H I J K L M O O 	 The following is a step-by-step procedure for casting a write-in vote. 1 UPON ENTERING THE VOTING BOOTH, LOCATE THE OFFICE YOU WISH TO VOTE FOR (OFFICES WILL BE LISTED TO THE LEFT OF THE BALLOT) AND FOLLOW THIS
 AT THE BOTTOM OF THE BALLOT IS THE MAROON WRITE-IN KEYPAD, WHICH IS APPROXIMATELY WAIST HIGH. TYPE IN THE FIRST NAME OF THE CANDIDATE FOR WHOM YOU WISH TO VOTE. USE THE ARROW KEY FOR THE SPACE. THEN TYPE IN THE LAST NAME. NOW PRESS "ENTER" WHICH IS LOCATED ON THE PAD. IF AN ERROR ON THE WRITE-IN IS MADE - BEFORE YOU PRESS "ENTER" ON THE WRITE-IN KEYPAD - PRESS THE ARROW KEY TO THE LEFT UNTIL THE ERROR IS CLEARED AND THEN RE-TYPE THE NAME. TO MAKE A SPACE, PRESS THE ARROW KEY TO THE RIGHT. AFTER YOU HAVE COMPLETED VOTING THE ENTIRE BALLOT, PRESS THE ORANGE "CAST VOTE" BUTTON LOCATED ON YOUR LOWER RIGHT-HAND SIDE. DO NOT PRESS THE CAST VOTE BUTTON UNTIL YOU ARE SURE YOU ARE FINISHED VOTING. 	2 A GREEN ARROW ← WILL BEGIN TO FLASH. (NOTE: THE "←" WILL CONTINUE TO
WRITE-IN KEYPAD - PRESS THE ARROW KEY TO THE LEFT UNTIL THE ERROR IS CLEARED AND THEN RE-TYPE THE NAME. TO MAKE A SPACE, PRESS THE ARROW KEY TO THE RIGHT.AFTER YOU HAVE COMPLETED VOTING THE ENTIRE BALLOT, PRESS THE ORANGE $\begin{bmatrix} CAST \\ VOTE \end{bmatrix}$ "CAST VOTE" BUTTON LOCATED ON YOUR LOWER RIGHT-HAND SIDE.DO NOT PRESS THE CAST VOTE BUTTON UNTIL YOU ARE SURE YOU ARE FINISHED VOTING. \P II > A B C D E F G H I J K L MO	3 AT THE BOTTOM OF THE BALLOT IS THE MAROON WRITE-IN KEYPAD, WHICH IS APPROXIMATELY WAIST HIGH. TYPE IN THE FIRST NAME OF THE CANDIDATE FOR WHOM YOU WISH TO VOTE. USE THE ARROW KEY FOR THE SPACE. THEN TYPE IN
CAST VOTE "CAST VOTE" BUTTON LOCATED ON YOUR LOWER RIGHT-HAND SIDE. DO NOT PRESS THE CAST VOTE BUTTON UNTIL YOU ARE SURE YOU ARE FINISHED VOTING. Image: I	WRITE-IN KEYPAD - PRESS THE ARROW KEY TO THE LEFT UNTIL THE ERROR IS CLEARED AND THEN RE-TYPE THE NAME. TO MAKE A SPACE, PRESS THE ARROW
VOTING. Image: A B C D E F G H I J K L M O O	CAST
ENTER N O P Q R S T U V W X Y Z O O	▲ II ▶ A B C D E F G H I J K L M O O
	ENTER N O P Q R S T U V W X Y Z O O







Drett A Radi. Brett A. Radi, County Clerk

 \bigcirc

General Election	REPUBLICAN Column 1	1	DEMOCRATIC Column 2		NOMINATION BY PETITION Column 3		NOMINATIO BY PETITIO Column 4		NOMINATIO BY PETITIO Column 5		NOMINATION BY PETITION Column 6	NOMINAT BY PETITI Column	ON	NOMINATION BY PETITION Column 8	PERSONAL CHOICE
Governor and Lieutenant Governor Vote for One Slate	Chris CHRISTIE Kimberly M. Guadagno	7	Barbara BUONO Milly Silva	7	William ARAUJO Maria Salamanca Peace and Freedom	7	Kenneth R. KAPLAN Brenda Bell Libertarian Party	7	Jeff BOSS Robert B. Thorne NSA Did 911	7	Steven WELZER Patricia Alessandrini Green Party	Diane W. SARE Bruce Todd Glass-Steagall Now	7	Hank SCHROEDER Patricia Moschella Don't Look Back	7 Write In (Use keyboard below)
State Senate 23rd Legislative District Vote for One	Michael J. DOHERTY	9	Gerard R. BOWERS	9	Daniel Z. SEYLER Seyler. US	9									Write In (Use keyboard below)9
New Jersey Assembly 23rd Legislative District	Erik PETERSON	10	John VALENTINE	10											Write In (Use keyboard below)10
Vote for Two	John DiMAIO	11	Ralph DRAKE	11											Write In (Use keyboard below)11
Sheriff Vote for One	Frank PROVENZANO	12	Richard E. ARLINE	12											Write In (Use keyboard below)12
Board of Chosen Freeholders Vote for One	Patricia WALSH	13	Keiona R. MILLER	13											Write In (Use keyboard below)
Borough Council Vote for Two	Mark CORIGLIANO	14	No Nomination Made												Write In (Use keyboard below)
Vote for Two	Gian-Paolo CAMINITI	15	No Nomination Made												Write In (Use keyboard below)15

	PUBLIC QUESTIONS	TO BE VOTED UPON	
<section-header><section-header><section-header><text><text><text></text></text></text></section-header></section-header></section-header>	State Public Question No. 2Optimized State Public Question No. 2Constitution Amendment To Set A State Minimum wage (mage With Annual Cost Of Living Increases)Do you approve amending the State Constitution to set a State minimum wage rate of at least \$8.25 per hour? The amendment also requires annual increases in that rate if there are annual increases in the cost of living.Interpretended State Constitution sets the State minimum wage at the level in effect under current law, or \$8.25 per hour, whichever is more. Cost of living increases would be added each year. Also, if the federal minimum wage rate is raised above the State rate, the State rate would be raised to match the federal rate. Future cost of living increases then would be added to that raised rate.	Borough of Peapack-Gladstone amend its ordinance (Section 3-3.1 of the Revised Genera Preservation Trust Fund (the "Fund") to clarify the purposes for which monies from the "Fund" can be (a) acquisition of lands for recreation and conservation purposes; (b) development of lands acquired for recreation and conservation purposes; (c) maintenance of lands acquired for recreation and conservation purposes; (d) acquisition of farmland for farmland preservation purposes; (e) historic preservation of historic properties, structures, facilities, sites, areas, or objects, and the a historic preservation purposes; (f) payment of debt service on indebtedness issued or incurred by the municipality for any of the purp INTERPRETIVE STATEM The residents of the Borough of Peapack and Gladstone voted by referendum in 1998 to establish th Fund. These choices were enacted and codified by the Borough Council. The purpose of this referend of the governing state statute and to avoid in the future potential controversy regarding the lawful use This referendum does not seek to change the tax levy, which is three cents (\$0.03) per one hundred A "yes" vote on this question would make clear that the Fund could be used by the Borough of Peapa and conservation purposes; acquire farmland for farmland preservation purposes; acquire and preservation debt service on indebtedness issued or incurred by the Borough for Peapa and conservation purposes; acquire farmland for farmland preservation purposes; acquire and preservation debt service on indebtedness issued or incurred by the Borough for any of these purposes. A "no" vote would not affect the existence of the Fund, but would continue to allow the Borough to use sition, development and maintenance of land for the purpose of preserving open space, conservation	ESTION ral Ordinances) governing the Open Space, Recreation, Farmland and Historic be used, to include the following purposes, as defined in <u>N.J.S.A.</u> 40:12-15.7: e acquisition of such properties, structures, facilities, sites, areas, or objects for urposes set forth in subparagraph (a), (b), (d) or (e) of this paragraph. MENT the Fund, and later, in 2002, to increase the tax dedicated to the support of the ndum is to clarify the uses fo the existing Fund, so as to conform to the language uses of the Fund. ed dollars (\$100.00) of assessed real property value. back and Gladstone to maintain, improve, develop or acquire land for recreation eserve historic properties, structures, facilities, sites, areas or objects; and pay
YES 26 NO 26	YES 26 NO 26		YES 26 NO 26

\bigcirc \bigcirc **OFFICIAL MACHINE BALLOT - GENERAL ELECTION** TUESDAY, NOVEMBER 5, 2013, SOMERSET COUNTY, NEW JERSEY **BOROUGH OF PEAPACK GLADSTONE**

INSTRUCTIONS FOR VOTING

- **1** Press the square \Box to the right of the candidate of your choice. A green arrow will appear signifying your selection. **2** To vote in favor of a question, press the square \Box to the right of the word "YES." To vote
- against it, press the square \Box to the right of the word "NO." A green arrow will appear next to your selection.
- **3** To change any selection, press the square \Box again. The green arrow will disappear and you may make a new selection.
- 4 After you have completed all your selections, then press the cast vote button vote located in the lower right hand corner of the machine. This electronically records all of your votes. **5** Part the curtains and exit the voting booth.

WARNING that an improperly cast write-in vote will be void and not counted. When choosing a personal choice (write-in), whatever office you choose to put in a personal choice for, that is the only office to which the vote will be counted. Any improperly cast vote will not be counted. Please read the face of the ballot carefully before taking this option. Should you have any questions regarding the personal choice, please ask the district board worker before entering the voting booth.

PERSONAL CHOICE (WRITE-IN) INSTRUCTIONS

- The following is a step-by-step procedure for casting a write-in vote. **1** UPON ENTERING THE VOTING BOOTH, LOCATE THE OFFICE YOU WISH TO VOTE FOR (OFFICES WILL BE LISTED TO THE LEFT OF THE BALLOT) AND FOLLOW THIS ROW ACROSS TO THE PERSONAL CHOICE COLUMN AND PRESS THE BUTTON.
- 2 A GREEN ARROW ← WILL BEGIN TO FLASH. (NOTE: THE "←" WILL CONTINUE TO FLASH UNTIL THE WRITE-IN IS COMPLETED).

3 AT THE BOTTOM OF THE BALLOT IS THE MAROON WRITE-IN KEYPAD, WHICH IS APPROXIMATELY WAIST HIGH. TYPE IN THE FIRST NAME OF THE CANDIDATE FOR WHOM YOU WISH TO VOTE. USE THE ARROW KEY FOR THE SPACE. THEN TYPE IN THE LAST NAME. NOW PRESS "ENTER" WHICH IS LOCATED ON THE PAD.

IF AN ERROR ON THE WRITE-IN IS MADE - BEFORE YOU PRESS "ENTER" ON THE WRITE-IN KEYPAD - PRESS THE ARROW KEY TO THE LEFT UNTIL THE ERROR IS CLEARED AND THEN RE-TYPE THE NAME. TO MAKE A SPACE, PRESS THE ARROW KEY TO THE RIGHT.

AFTER YOU HAVE COMPLETED VOTING THE ENTIRE BALLOT, PRESS THE ORANGE CAST VOTE" BUTTON LOCATED ON YOUR LOWER RIGHT-HAND SIDE.

DO NOT PRESS THE CAST VOTE BUTTON UNTIL YOU ARE SURE YOU ARE FINISHED VOTING.

↓ ▶	Α	В	С	D	E	F	G	Н	I	J	K	L	Μ	\odot	\bigcirc
ENTER	Ν	0	Ρ	Q	R	S	Τ	U	V	W	X	Y	Ζ	Θ	Ċ







 \bigcirc

General Election	REPUBLICAI Column 1	N	DEMOCRAT Column 2	-	NOMINATIO BY PETITIO Column 3	
Governor and Lieutenant Governor Vote for One Slate	Chris CHRISTIE Kimberly M. Guadagno	7	Barbara BUONO Milly Silva	7	William ARAUJO Maria Salamanca Peace and Freedom	Ī
State Senate 23rd Legislative District Vote for One	Michael J. DOHERTY	9	Gerard R. BOWERS	9	Daniel Z. SEYLER Seyler. US	(
New Jersey Assembly 23rd Legislative District	Erik PETERSON	10	John VALENTINE	10		
Vote for Two	John DiMAIO	11	Ralph DRAKE	11		
Sheriff Vote for One	Frank PROVENZANO	12	Richard E. ARLINE	12		
Board of Chosen Freeholders Vote for One	Patricia WALSH	13	Keiona R. MILLER	13		
Borough Council	Paul GIRALDI	14	Jennifer C. CAPICI	14		
Vote for Two	Andrew T. SIBILIA	15	Tracy A. CAVALLARO	15		

PUBLIC QUESTIONS	TO BE VOTED UPON
<section-header><section-header><section-header><text><text><text></text></text></text></section-header></section-header></section-header>	<section-header><section-header><section-header><section-header><section-header></section-header></section-header></section-header></section-header></section-header>
YES 26 NO 26	YES 26 NO


OFFICIAL MACHINE BALLOT - GENERAL ELECTION TUESDAY, NOVEMBER 5, 2013, SOMERSET COUNTY, NEW JERSEY BOROUGH OF RARITAN

N N	NOMINATION BY PETITION Column 4	NOMINATION BY PETITION Column 5	NOMINATION BY PETITION Column 6	NOMINATION BY PETITION Column 7
7	Kenneth R. KAPLAN Brenda Bell Libertarian Party	Jeff 7 BOSS Robert B. Thorne NSA Did 911	Steven WELZER Patricia Alessandrini Green Party	Diane W. SARE Bruce Todd Glass-Steagall Now
9				



	NOMINATION BY PETITION Column 8	PERSONAL CHOICE	
7	Hank SCHROEDER Patricia Moschella Don't Look Back	7 Write In (Use keyboard below)	7
		Write In (Use keyboard below)	,
		Write In (Use keyboard below)	0
		Write In (Use keyboard below)1	1
		Write In (Use keyboard below)	2
		Write In (Use keyboard below)	3
		Write In (Use keyboard below)	4
		Write In (Use keyboard below)	5

1 Press the square □ to the right of the candidate of your choice. A green arrow will appear signifying your selection.								
2 To vote in favor of a question, press the square □ to the right of the word "YES." To vote against it, press the square □ to the right of the word "NO." A green arrow ← will appear next to your selection.								
3 To change any selection, press the square □ again. The green arrow will disappear and you may make a new selection.								
4 After you have completed all your selections, then press the cast vote button located in the lower right hand corner of the machine. This electronically records all of your votes.								
5 Part the curtains and exit the voting booth.								
WARNING that an improperly cast write-in vote will be void and not counted. When choosing a personal choice (write-in), whatever office you choose to put in a personal choice for, that is the only office to which the vote will be counted. Any improperly cast vote will not be counted. Please read the face of the ballot carefully before taking this option. Should you have any questions regarding the personal choice, please ask the district board worker before entering the voting booth.								
PERSONAL CHOICE (WRITE-IN) INSTRUCTIONS The following is a step-by-step procedure for casting a write-in vote.								
1 UPON ENTERING THE VOTING BOOTH, LOCATE THE OFFICE YOU WISH TO VOTE FOR (OFFICES WILL BE LISTED TO THE LEFT OF THE BALLOT) AND FOLLOW THIS ROW ACROSS TO THE PERSONAL CHOICE COLUMN AND PRESS THE BUTTON.								
2 A GREEN ARROW ← WILL BEGIN TO FLASH. (NOTE: THE "←" WILL CONTINUE TO FLASH UNTIL THE WRITE-IN IS COMPLETED).								
${f 3}$ at the bottom of the ballot is the maroon write-in Keypad, which is								
APPROXIMATELY WAIST HIGH. TYPE IN THE FIRST NAME OF THE CANDIDATE FOR WHOM YOU WISH TO VOTE. USE THE ARROW KEY FOR THE SPACE. THEN TYPE IN THE LAST NAME. NOW PRESS "ENTER" WHICH IS LOCATED ON THE PAD.								
WHOM YOU WISH TO VOTE. USE THE ARROW KEY FOR THE SPACE. THEN TYPE IN								
WHOM YOU WISH TO VOTE. USE THE ARROW KEY FOR THE SPACE. THEN TYPE IN THE LAST NAME. NOW PRESS "ENTER" WHICH IS LOCATED ON THE PAD. IF AN ERROR ON THE WRITE-IN IS MADE - BEFORE YOU PRESS "ENTER" ON THE WRITE-IN KEYPAD - PRESS THE ARROW KEY TO THE LEFT UNTIL THE ERROR IS CLEARED AND THEN RE-TYPE THE NAME. TO MAKE A SPACE, PRESS THE ARROW								
 WHOM YOU WISH TO VOTE. USE THE ARROW KEY FOR THE SPACE. THEN TYPE IN THE LAST NAME. NOW PRESS "ENTER" WHICH IS LOCATED ON THE PAD. IF AN ERROR ON THE WRITE-IN IS MADE - BEFORE YOU PRESS "ENTER" ON THE WRITE-IN KEYPAD - PRESS THE ARROW KEY TO THE LEFT UNTIL THE ERROR IS CLEARED AND THEN RE-TYPE THE NAME. TO MAKE A SPACE, PRESS THE ARROW KEY TO THE RIGHT. AFTER YOU HAVE COMPLETED VOTING THE ENTIRE BALLOT, PRESS THE ORANGE CAST 								
 WHOM YOU WISH TO VOTE. USE THE ARROW KEY FOR THE SPACE. THEN TYPE IN THE LAST NAME. NOW PRESS "ENTER" WHICH IS LOCATED ON THE PAD. IF AN ERROR ON THE WRITE-IN IS MADE - BEFORE YOU PRESS "ENTER" ON THE WRITE-IN KEYPAD - PRESS THE ARROW KEY TO THE LEFT UNTIL THE ERROR IS CLEARED AND THEN RE-TYPE THE NAME. TO MAKE A SPACE, PRESS THE ARROW KEY TO THE RIGHT. AFTER YOU HAVE COMPLETED VOTING THE ENTIRE BALLOT, PRESS THE ORANGE CAST VOTE" BUTTON LOCATED ON YOUR LOWER RIGHT-HAND SIDE. DO NOT PRESS THE CAST VOTE BUTTON UNTIL YOU ARE SURE YOU ARE FINISHED 								







 \bigcirc

General Election	REPUBLICAN Column 1		DEMOCRATIC Column 2	,	NOMINATION BY PETITION Column 3
Governor and Lieutenant Governor Vote for One Slate	Chris CHRISTIE Kimberly M. Guadagno	7	Barbara BUONO Milly Silva	7	William ARAUJO Maria Salamanca Peace and Freedom
State Senate 16th District Vote for One	Christopher "Kip" BATEMAN	9	Christian R. MASTONDREA	9	
New Jersey Assembly 16th District	Jack M. CIATTARELLI	10	Marie CORFIELD	10	
Vote for Two	Donna M. SIMON	11	Ida OCHOTECO	11	
Sheriff Vote for One	Frank PROVENZANO	12	Richard E. ARLINE	12	
Board of Chosen Freeholders Vote for One	Patricia WALSH	13	Keiona R. MILLER	13	
Borough Council	No Nomination Made		No Nomination Made		William "Billy" DAWSON One Rocky Hill
Vote for Two	No Nomination Made		No Nomination Made		Philip KARTSONIS One Rocky Hill

PUBLIC QUESTIONS	TO BE VOTED UPON
<section-header><section-header><text><text><section-header><text></text></section-header></text></text></section-header></section-header>	<section-header><section-header><section-header><text><text><text></text></text></text></section-header></section-header></section-header>
YES 26 NO 26	YES 26 NO

SCHOOL ELECTION - MONTGOMERY SCHOOL DISTRICT

School Election	NOMINATION BY PETITION	NOMINATION BY PETITION	NOMINATION BY PETITION
For Membership to the Board of Education Full Three Year Term Vote for Three	Dharmesh DOSHI 34	Shalini BHARGAVA 34	Nicholas HLADICK
For Membership to the Board of Education One Year Unexpired Term Vote for One	Lei YU 37		

OFFICIAL MACHINE BALLOT - GENERAL ELECTION TUESDAY, NOVEMBER 5, 2013, SOMERSET COUNTY, NEW JERSEY BOROUGH OF ROCKY HILL


	NOMINATION BY PETITION Column 4		NOMINATION BY PETITION Column 5		NOMINATIO BY PETITIO Column 6	N	NOMINATI BY PETITI Column	ON
7	Kenneth R. KAPLAN Brenda Bell Libertarian Party	7	Jeff BOSS Robert B. Thorne NSA Did 911	7	Steven WELZER Patricia Alessandrini Green Party	7	Diane W. SARE Bruce Todd Glass-Steagall Now	[
	Patrick McKNIGHT Libertarian Party	10						
14	Bob McKELVEY Independent-Incumbent	14						
15	Thomas BREMNER	15						



	NOMINATION BY PETITION	NOMINATION BY PETITION	PERSONAL CHOICE
34	Ramesh DURVASULA 34	Sandra M. DONNAY 34	Write In (Use keyboard below) 34
			Write In (Use keyboard below) 35
			Write In (Use keyboard below)
			Write In (Use keyboard below)

	NOMINATION BY PETITION Column 8	PERSONAL CHOICE	
7	Hank SCHROEDER Patricia Moschella Don't Look Back	7 Write In (Use keyboard below)	7
		Write In (Use keyboard below)	,
		Write In (Use keyboard below)	0
		Write In (Use keyboard below)1	1
		Write In (Use keyboard below)	2
		Write In (Use keyboard below)	3
		Write In (Use keyboard below)	4
		Write In (Use keyboard below)	5

1 Press the square □ to the right of the candidate of your choice. A green arrow will appear signifying your selection.						
2 To vote in favor of a question, press the square □ to the right of the word "YES." To vote against it, press the square □ to the right of the word "NO." A green arrow ← will appear next to your selection.						
3 To change any selection, press the square □ again. The green arrow will disappear and you may make a new selection.						
4 After you have completed all your selections, then press the cast vote button located in the lower right hand corner of the machine. This electronically records all of your votes.						
5 Part the curtains and exit the voting booth.						
WARNING that an improperly cast write-in vote will be void and not counted. When choosing a personal choice (write-in), whatever office you choose to put in a personal choice for, that is the only office to which the vote will be counted. Any improperly cast vote will not be counted. Please read the face of the ballot carefully before taking this option. Should you have any questions regarding the personal choice, please ask the district board worker before entering the voting booth.						
PERSONAL CHOICE (WRITE-IN) INSTRUCTIONS The following is a step-by-step procedure for casting a write-in vote.						
1 UPON ENTERING THE VOTING BOOTH, LOCATE THE OFFICE YOU WISH TO VOTE FOR (OFFICES WILL BE LISTED TO THE LEFT OF THE BALLOT) AND FOLLOW THIS ROW ACROSS TO THE PERSONAL CHOICE COLUMN AND PRESS THE BUTTON.						
2 A GREEN ARROW ← WILL BEGIN TO FLASH. (NOTE: THE "←" WILL CONTINUE TO FLASH UNTIL THE WRITE-IN IS COMPLETED).						
3 AT THE BOTTOM OF THE BALLOT IS THE MAROON WRITE-IN KEYPAD, WHICH IS APPROXIMATELY WAIST HIGH. TYPE IN THE FIRST NAME OF THE CANDIDATE FOR WHOM YOU WISH TO VOTE. USE THE ARROW KEY FOR THE SPACE. THEN TYPE IN						
WHOM YOU WISH TO VOTE. USE THE ARROW KEY FOR THE SPACE. THEN TYPE IN						
WHOM YOU WISH TO VOTE. USE THE ARROW KEY FOR THE SPACE. THEN TYPE IN THE LAST NAME. NOW PRESS "ENTER" WHICH IS LOCATED ON THE PAD. IF AN ERROR ON THE WRITE-IN IS MADE - BEFORE YOU PRESS "ENTER" ON THE WRITE-IN KEYPAD - PRESS THE ARROW KEY TO THE LEFT UNTIL THE ERROR IS CLEARED AND THEN RE-TYPE THE NAME. TO MAKE A SPACE, PRESS THE ARROW						
 WHOM YOU WISH TO VOTE. USE THE ARROW KEY FOR THE SPACE. THEN TYPE IN THE LAST NAME. NOW PRESS "ENTER" WHICH IS LOCATED ON THE PAD. IF AN ERROR ON THE WRITE-IN IS MADE - BEFORE YOU PRESS "ENTER" ON THE WRITE-IN KEYPAD - PRESS THE ARROW KEY TO THE LEFT UNTIL THE ERROR IS CLEARED AND THEN RE-TYPE THE NAME. TO MAKE A SPACE, PRESS THE ARROW KEY TO THE RIGHT. AFTER YOU HAVE COMPLETED VOTING THE ENTIRE BALLOT, PRESS THE ORANGE CAST 						
 WHOM YOU WISH TO VOTE. USE THE ARROW KEY FOR THE SPACE. THEN TYPE IN THE LAST NAME. NOW PRESS "ENTER" WHICH IS LOCATED ON THE PAD. IF AN ERROR ON THE WRITE-IN IS MADE - BEFORE YOU PRESS "ENTER" ON THE WRITE-IN KEYPAD - PRESS THE ARROW KEY TO THE LEFT UNTIL THE ERROR IS CLEARED AND THEN RE-TYPE THE NAME. TO MAKE A SPACE, PRESS THE ARROW KEY TO THE RIGHT. AFTER YOU HAVE COMPLETED VOTING THE ENTIRE BALLOT, PRESS THE ORANGE CAST VOTE" BUTTON LOCATED ON YOUR LOWER RIGHT-HAND SIDE. DO NOT PRESS THE CAST VOTE BUTTON UNTIL YOU ARE SURE YOU ARE FINISHED 						







 \bigcirc

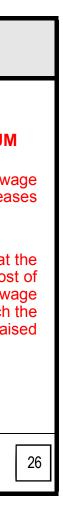
General Election	REPUBLICAN Column 1	DEMOCRAT Column 2		NOMINATION BY PETITION Column 3		NOMINATIC BY PETITIC Column 4	N	NOMINATIC BY PETITIC Column 5	N	NOMINATION BY PETITION Column 6	NOMINATION BY PETITION Column 7		NOMINATION BY PETITION Column 8	PERSONAL CHOICE
Governor and Lieutenant Governor Vote for One Slate	Chris CHRISTIE Kimberly M. Guadagno	7 Barbara BUONO Milly Silva	7	William ARAUJO Maria Salamanca Peace and Freedom	7	Kenneth R. KAPLAN Brenda Bell Libertarian Party	7	Jeff BOSS Robert B. Thorne NSA Did 911	7	Steven WELZER Patricia Alessandrini Green Party	Diane W. SARE Bruce Todd Glass-Steagall Now	7	Hank SCHROEDER Patricia Moschella Don't Look Back	7 Write In (Use keyboard below)
State Senate 23rd Legislative District Vote for One	Michael J. DOHERTY	9 Gerard R. BOWERS	9	Daniel Z. SEYLER Seyler. US	9									Write In (Use keyboard below)
New Jersey Assembly 23rd Legislative District Vote for Two	Erik PETERSON	John VALENTINE	10											Write In (Use keyboard below)10
Vote for Two	John DiMAIO	Ralph DRAKE	11											Write In (Use keyboard below)
Sheriff Vote for One	Frank PROVENZANO	12 Richard E. ARLINE	12											Write In (Use keyboard below)
Board of Chosen Freeholders Vote for One	Patricia WALSH	13 Keiona R. MILLER	13											Write In (Use keyboard below)
Borough Council Vote for Two	Anthony TIMPANO	14 Kathy CONNER	14											Write In (Use keyboard below)
Vote for Two	James HOLMES	15 Elizabeth M. KONKLE	15											Write In (Use keyboard below)

PUBLIC QUESTIONS	TO BE VOTED UPON
<section-header><section-header><section-header><text><text><text></text></text></text></section-header></section-header></section-header>	<section-header><section-header><section-header><section-header><section-header></section-header></section-header></section-header></section-header></section-header>
YES 26 NO 26	YES 26 NO

SCHOOL ELECTION - SOUTH BOUND BROOK SCHOOL DISTRICT

School Election	NOMINATION BY PETITION	NOMINATION BY PETITION	PERSONAL CHOIC
For Membership to the Board of Education	Sara Shirin RAZANI 34	Peter 34	Write In (Use keyboard below)
Full Three Year Term Vote for Two			Write In (Use keyboard below)

OFFICIAL MACHINE BALLOT - GENERAL ELECTION TUESDAY, NOVEMBER 5, 2013, SOMERSET COUNTY, NEW JERSEY BOROUGH OF SOUTH BOUND BROOK





 INSTRUCTIONS FOR VOTING Press the square to the right of the candidate of your choice. A green arrow will appear signifying your selection. 															
2 To vote in favor of a question, press the square □ to the right of the word "YES." To vote against it, press the square □ to the right of the word "NO." A green arrow ← will appear next to your selection.															
3 To change any selection, press the square \Box again. The green arrow will disappear and you may make a new selection.															
4 After you h the lower ri	-		-				-					ton			ed in
5 Part the cu	rtains and	l exit tl	he voi	ing b	ooth.										
WARNING that an improperly cast write-in vote will be void and not counted. When choosing a personal choice (write-in), whatever office you choose to put in a personal choice for, that is the only office to which the vote will be counted. Any improperly cast vote will not be counted. Please read the face of the ballot carefully before taking this option. Should you have any questions regarding the personal choice, please ask the district board worker before entering the voting booth.															
The followi	PERS				•						τιοι	NS			
1 UPON EN FOR (OFF ROW ACR	TERING ⁻ ICES WIL	THE V _L BE	/OTIN	ig b Ed t		H, LC HE LE	DCATI	E TH DF TH	E OF IE BA	FICE	T) AN	ID FC	OLLO	W 1	-
2 A GREEN FLASH UN							•	ΝΟΤΕ	E: TH	E "←	" WIL	L CC	ONTIN	NUE	то
3 AT THE B APPROXIN WHOM YO THE LAST	NATELY V OU WISH	VAIST TO VC	HIGH DTE. I	Η. ΤΥ JSE	/PE I THE	N TH ARR	e fif ow k	RST N KEY F	NAME	E OF THE S	THE SPAC	CANI E. TH	DIDAT	TE	FOR
THE LAST NAME. NOW PRESS "ENTER" WHICH IS LOCATED ON THE PAD. IF AN ERROR ON THE WRITE-IN IS MADE - BEFORE YOU PRESS "ENTER" ON THE WRITE-IN KEYPAD - PRESS THE ARROW KEY TO THE LEFT UNTIL THE ERROR IS CLEARED AND THEN RE-TYPE THE NAME. TO MAKE A SPACE, PRESS THE ARROW KEY TO THE RIGHT.															
AFTER YOU HAVE COMPLETED VOTING THE ENTIRE BALLOT, PRESS THE ORANGE															
DO NOT P VOTING.														NIS	HED
<pre> • II •</pre>	A B	C	D	Е	F	G	н	Ι	J	K	L	M	0)	0
ENTER	N O	Ρ	Q	R	S	Т	U	V	W	X	Y	Ζ	Θ)	0







Brett A Radi Brett A. Radi, County Clerk

 \bigcirc

General Election	REPUBLICAN Column 1		DEMOCRATIC Column 2		NOMINATIC BY PETITIC Column 3	N	NOMINATIO BY PETITIO Column 4		NOMINATIO BY PETITIO Column 5	ON	NOMINATIO BY PETITIO Column 6		NOMINATIO BY PETITIO Column 7	ON
Governor and Lieutenant Governor Vote for One Slate	Chris CHRISTIE Kimberly M. Guadagno	7	Barbara BUONO Milly Silva	7	William ARAUJO Maria Salamanca Peace and Freedom	7	Kenneth R. KAPLAN Brenda Bell Libertarian Party	7	Jeff BOSS Robert B. Thorne NSA Did 911	7	Steven WELZER Patricia Alessandrini Green Party	7	Diane W. SARE Bruce Todd Glass-Steagall Now	
State Senate 16th District Vote for One	Christopher "Kip" BATEMAN	9	Christian R. MASTONDREA	9										
New Jersey Assembly 16th District	Jack M. CIATTARELLI	10	Marie CORFIELD	10			Patrick McKNIGHT Libertarian Party	10						
Vote for Two	Donna M. SIMON	11	Ida OCHOTECO	11										
Sheriff Vote for One	Frank PROVENZANO	12	Richard E. ARLINE	12										
Board of Chosen Freeholders Vote for One	Patricia WALSH	13	Keiona R. MILLER	13										
Borough Council	Philip J. DECKER	14	Jane KOBUTA	14										
Vote for Two	Jason KRASKA	15	Ken G. UTTER	15										
Borough Council Unexpired Term Vote for One	Cynthia A. CROTHERS BLUMENKRANTZ	16	Dennis SULLIVAN	16										

PUBLIC QUESTIONS	TO BE VOTED UPON
<section-header><section-header><text><text><section-header><text></text></section-header></text></text></section-header></section-header>	State Public Question No. 2 Constitutional Amendment To Set A State Minimum Wate of at least \$8.25 per hour? The amendment also requires annual increases in that rate if there are annual increases in the cost of living. Difference of the State Constitution to set a State minimum wate of at least \$8.25 per hour? The amendment also requires annual increases in that rate if there are annual increases in the cost of living. Difference of the State Constitution sets the State minimum wate of the State Constitution sets the State minimum wate of living increases would be added each year. Also, if the federal minimum wate is raised above the State rate, the State rate would be raised to match federal rate. Future cost of living increases then would be added to that rate is raised above the State rate, the State rate would be added to that rate.
YES 26 NO 26	YES 26 NO

SCHOOL ELECTION - SOMERVILLE SCHOOL DISTRICT

School Election	NOMINATION BY PETITION		NOMINATION BY PETITION		NOMINATION BY PETITION
For Momborship to the	Melissa W. SADIN	34	Lucien "Luc" SERGILE, Jr.	34	Hossam "Sam" BAYOUMY
For Membership to the Board of Education Full Three Year Term Vote for Three					
For Membership to the Board of Education	Daniel J. PUNTILLO, Jr.	37			
Two Year Unexpired Term Vote for One					

\bigcirc \bigcirc **OFFICIAL MACHINE BALLOT - GENERAL ELECTION** TUESDAY, NOVEMBER 5, 2013, SOMERSET COUNTY, NEW JERSEY **BOROUGH OF SOMERVILLE**



	NOMINATION BY PETITION	NOMINATION BY PETITION	PERSONAL CHOICE
34	James 34	Linda S. OLSON 34	Write In (Use keyboard below)
			Write In (Use keyboard below) 35
			Write In (Use keyboard below) 36
			Write In (Use keyboard below)

	NOMINATION BY PETITION Column 8	PERSONAL CHOICE
7	Hank SCHROEDER Patricia Moschella Don't Look Back	Write In (Use keyboard below)
		Write In (Use keyboard below)9
		Write In (Use keyboard below)10
		Write In (Use keyboard below)11
		Write In (Use keyboard below)
		Write In (Use keyboard below)16

INSTRUCTIONS FOR VOTING 1 Press the square □ to the right of the candidate of your choice. A green arrow will appear significant your collection										
 signifying your selection. 2 To vote in favor of a question, press the square □ to the right of the word "YES." To vote against it, press the square □ to the right of the word "NO." A green arrow ← will appear next to your selection. 										
3 To change any selection, press the square □ again. The green arrow will disappear and you may make a new selection.										
4 After you have completed all your selections, then press the cast vote button located in the lower right hand corner of the machine. This electronically records all of your votes.										
5 Part the curtains and exit the voting booth.										
WARNING that an improperly cast write-in vote will be void and not counted. When choosing a personal choice (write-in), whatever office you choose to put in a personal choice for, that is the only office to which the vote will be counted. Any improperly cast vote will not be counted. Please read the face of the ballot carefully before taking this option. Should you have any questions regarding the personal choice, please ask the district board worker before entering the voting booth.										
PERSONAL CHOICE (WRITE-IN) INSTRUCTIONS										
 The following is a step-by-step procedure for casting a write-in vote. 1 UPON ENTERING THE VOTING BOOTH, LOCATE THE OFFICE YOU WISH TO VOTE FOR (OFFICES WILL BE LISTED TO THE LEFT OF THE BALLOT) AND FOLLOW THIS ROW ACROSS TO THE PERSONAL CHOICE COLUMN AND PRESS THE BUTTON. 										
2 A GREEN ARROW ← WILL BEGIN TO FLASH. (NOTE: THE "←" WILL CONTINUE TO FLASH UNTIL THE WRITE-IN IS COMPLETED).										
3 AT THE BOTTOM OF THE BALLOT IS THE MAROON WRITE-IN KEYPAD, WHICH IS APPROXIMATELY WAIST HIGH. TYPE IN THE FIRST NAME OF THE CANDIDATE FOR WHOM YOU WISH TO VOTE. USE THE ARROW KEY FOR THE SPACE. THEN TYPE IN THE LAST NAME. NOW PRESS "ENTER" WHICH IS LOCATED ON THE PAD.										
IF AN ERROR ON THE WRITE-IN IS MADE - BEFORE YOU PRESS "ENTER" ON THE WRITE-IN KEYPAD - PRESS THE ARROW KEY TO THE LEFT UNTIL THE ERROR IS CLEARED AND THEN RE-TYPE THE NAME. TO MAKE A SPACE, PRESS THE ARROW KEY TO THE RIGHT.										
AFTER YOU HAVE COMPLETED VOTING THE ENTIRE BALLOT, PRESS THE ORANGE										
DO NOT PRESS THE CAST VOTE BUTTON UNTIL YOU ARE SURE YOU ARE FINISHED VOTING.										
I I ► A B C D E F G H I J K L M O O										
ENTER N O P Q R S T U V W X Y Z O O										







Drett A Radi. Brett A. Radi, County Clerk

 \bigcirc


General Election	REPUBLICAN Column 1		DEMOCRATIC Column 2		NOMINATION BY PETITION Column 3		NOMINATIC BY PETITIC Column 4		NOMINATIO BY PETITIO Column 5	N	NOMINATION BY PETITION Column 6		NOMINATIC BY PETITIC Column 7	DN	NOMINATION BY PETITION Column 8	PERSONAL CHOICE
Governor and Lieutenant Governor Vote for One Slate	Chris CHRISTIE Kimberly M. Guadagno	7	Barbara BUONO Milly Silva	7	William ARAUJO Maria Salamanca Peace and Freedom	7	Kenneth R. KAPLAN Brenda Bell Libertarian Party	7	Jeff BOSS Robert B. Thorne NSA Did 911	7	Steven WELZER Patricia Alessandrini Green Party	7	Diane W. SARE Bruce Todd Glass-Steagall Now	7	Hank SCHROEDER Patricia Moschella Don't Look Back	7 Write In (Use keyboard below)
State Senate 21st Legislative District Vote for One	Thomas H. KEAN, Jr.	9	Michael KOMONDY	9												Write In (Use keyboard below)
New Jersey Assembly 21st Legislative District	Jon BRAMNICK	10	Norman W. ALBERT	10												Write In (Use keyboard below)
21st Legislative District Vote for Two	Nancy MUNOZ	11	Jill Anne LAZARE	11												Write In (Use keyboard below)
Sheriff Vote for One	Frank PROVENZANO	12	Richard E. ARLINE	12												Write In (Use keyboard below)
Board of Chosen Freeholders Vote for One	Patricia WALSH	13	Keiona R. MILLER	13												Write In (Use keyboard below)
Township Committee Vote for One	Carolann GARAFOLA	14	No Nomination Made													Write In (Use keyboard below)

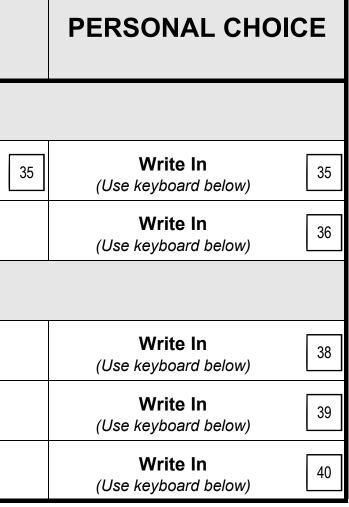
PUBLIC QUESTIONS	TO BE VOTED UPON
<section-header><section-header><text><text><section-header><text></text></section-header></text></text></section-header></section-header>	State Public Question No. 2 Constitution A Mendment To Set A State Minimum Mage With Annual Cost Of Living Increases Do you approve amending the State Constitution to set a State minimum we rate of at least \$8.25 per hour? The amendment also requires annual increases in that rate if there are annual increases in the cost of living. Difference are annual increases in the cost of living. Difference are annual increases in the cost of living. Difference are annual increases in the cost of living. Difference are annual increases in the cost of living. Difference are annual increases in the cost of living. Difference are annual increases in the cost of living. Difference are annual increases in the cost of living. Difference are annual increases in the cost of living. Difference are annual increases in the cost of living. Difference are annual increases in the cost of living increases would be added each year. Also, if the federal minimum we rate is raised above the State rate, the State rate would be raised to match federal rate. Future cost of living increases then would be added to that rate rate.
YES 26 NO 26	YES 26 NO

SCHOOL ELECTION - WARREN / WATCHUNG HILLS REGIONAL HIGH SCHOOL DISTRICT

School Election	NOMINATION BY PETITION	NOMINATION BY PETITION	NOMINATION BY PETITION	
	WATCH	IUNG HILLS REGIONAL HIGH S	SCHOOL	
For Membership to the Board of Education Full Three Year Term Vote for Two	Peter B. FALLON 35	Robert B. MORRISON 35	Anthony SARDIS	
		TOWNSHIP OF WARREN		
	James SENA 38	No Petition Filed	No Petition Filed	
For Membership to the Board of Education Full Three Year Term Vote for Three				


\bigcirc \bigcirc **OFFICIAL MACHINE BALLOT - GENERAL ELECTION** TUESDAY, NOVEMBER 5, 2013, SOMERSET COUNTY, NEW JERSEY **TOWNSHIP OF WARREN**





 1 Press the square □ to the right of the candidate of your choice. A green arrow will appear signifying your selection. 2 To vote in favor of a question, press the square □ to the right of the word "NO." A green arrow - will appear next to your selection. 3 To change any selection, press the square □ again. The green arrow will disappear and you may make a new selection. 4 After you have completed all your selections, then press the cast vote button ^{Control} located in the lower right hand corner of the machine. This electronically records all of your votes. 5 Part the curtains and exit the voting booth. WARNING that an improperly cast write-in vote will be void and not counted. When choosing a personal choice (write-in), whatever office you choose to put in a personal choice for that is the only office to which the vote will be counted. Any improperly cast vote will not be counted. Please read the face of the ballot carefully before taking this option. Should you have any questions regarding the personal choice, please ask the district board worker before entering the voting booth. PERSONAL CHOICE (WRITE-IN) INSTRUCTIONS The following is a step-by-step procedure for casting a write-in vote. 1 UPON ENTERING THE VOTING BOOTH, LOCATE THE OFFICE YOU WISH TO VOTE FOR (OFFICES WILL BE LISTED TO THE LEFT OF THE BALLOT) AND FOLLOW THIS ROW ACROSS TO THE PERSONAL CHOICE COLUMN AND PRESS THE BUTTON. 2 A GREEN ARROW - WILL BEGIN TO FLASH. (NOTE: THE "" WILL CONTINUE TO FLASH UNTIL THE WRITE-IN IS COMPLETED). 3 AT THE BOTTOM OF THE BALLOT IS THE MAROON WRITE-IN KEYPAD, WHICH IS APPROXIMATELY WAIST HIGH. TYPE IN THE FIRST NAME OF THE CANDIDATE FOR WHOM YOU WISH TO VOTE. USE THE ARROW KEY FOR THE SPACE, THEN TYPE IN THE LAST NAME. NOW PRESS "ENTER" WHICH IS LOCATED ON THE WRITE-IN KEYPAD - PRESS THE ARROW KEY TO THE DEFT UNTIL THE ERROR IS CLEARED AND THEN WRITE-IN KEYPAD - PRESS THE ARROW KEY TO THE LEFT UNTIL THE ERROR IS CLE	AFTER YC CAST VOTE "CAS" DO NOT P VOTING.										
 signifying your selection. 2 To vote in favor of a question, press the square in the right of the word "YES." To vote against it, press the square in the right of the word "NO." A green arrow - will appear next to your selection. 3 To change any selection, press the square in again. The green arrow will disappear and you may make a new selection. 4 After you have completed all your selections, then press the cast vote button in the lower right hand corner of the machine. This electronically records all of your votes. 5 Part the curtains and exit the voting booth. WARNING that an improperly cast write-in vote will be void and not counted. When choosing a personal choice (write-in), whatever office you choose to put in a personal choice for, that is the only office to which the vote will be counted. Any improperly cast vote will not be counted. Please read the face of the ballot carefully before taking this option. Should you have any questions regarding the personal choice, please ask the district board worker before entering the voting booth. PERSONAL CHOICE (WRITE-IN) INSTRUCTIONS The following is a step-by-step procedure for casting a write-in vote. 1 UPON ENTERING THE VOTING BOOTH, LOCATE THE OFFICE YOU WISH TO VOTE FOR (OFFICES WILL BE LISTED TO THE LEFT OF THE BALLOT) AND FOLLOW THIS ROW ACROSS TO THE PERSONAL CHOICE COLUMN AND PRESS THE BUTTON. 2 A GREEN ARROW - WILL BEGIN TO FLASH. (NOTE: THE "-" WILL CONTINUE TO FLASH UNTIL THE WRITE-IN IS COMPLETED). 3 AT THE BOTTOM OF THE BALLOT IS THE MAROON WRITE-IN KEYPAD, WHICH IS APPROXIMATELY WAIST HIGH. TYPE IN THE FIRST NAME OF THE CANDIDATE FOR WHOM YOU WISH TO VOTE. USE THE ARROW KEY FOR THE SPACE. THEN TYPE IN THE LARST NAME. OF THE CANDIDATE FOR WHOM YOU WISH TO VOTE. USE THE ARROW KEY FOR THE SPACE. THEN TYPE IN THE LARST NAME. OF THE CANDIDATE FOR WHOM YOU WISH TO VOTE. USE THE ARROW KEY FOR THE SPACE. THEN TYPE IN THE LARST NAME. OF THE CANDIDATE FOR WHOM	AFTER YC CAST VOTE "CAST DO NOT P										
 signifying your selection. 2 To vote in favor of a question, press the square to the right of the word "YES." To vote against it, press the square to the right of the word "NO." A green arrow will appear next to your selection. 3 To change any selection, press the square again. The green arrow will disappear and you may make a new selection. 4 After you have completed all your selections, then press the cast vote button will appear in the lower right hand corner of the machine. This electronically records all of your votes. 5 Part the curtains and exit the voting booth. WARNING that an improperly cast write-in vote will be void and not counted. When choosing a personal choice (write-in), whatever office you choose to put in a personal choice of, that is the only office to which the vote will be counted. Any improperly cast vote will not be counted. Please read the face of the ballot carefully before taking this option. Should you have any questions regarding the personal choice, please ask the district board worker before entering the voting booth. PERSONAL CHOICE (WRITE-IN) INSTRUCTIONS The following is a step-by-step procedure for casting a write-in vote. 1 UPON ENTERING THE VOTING BOOTH, LOCATE THE OFFICE YOU WISH TO VOTE FOR (OFFICES WILL BE LISTED TO THE LEFT OF THE BALLOT) AND FOLLOW THIS ROW ACROSS TO THE PERSONAL CHOICE COLUMN AND PRESS THE BUTTON. 2 A GREEN ARROW – WILL BEGIN TO FLASH. (NOTE: THE "-" WILL CONTINUE TO FLASH UNTIL THE WRITE-IN IS COMPLETED). 3 AT THE BOTTOM OF THE BALLOT IS THE MAROON WRITE-IN KEYPAD, WHICH IS APPROXIMATELY WAIST HIGH. TYPE IN THE FIRST NAME OF THE CANDIDATE FOR WHOM YOU WISH TO VOTE. USE THE ARROW KEY FOR THE SPACE. THEN TYPE IN THE LAST NAME. NOW PRESS "ENTER" WHICH IS LOCATED ON THE PAD. IF AN ERROR ON THE WRITE-IN IS MADE - BEFORE YOU PRESS "ENTER" ON THE WRITE-IN KEYPAD - PRESS THE ARROW KEY TO THE LEFT ON THE CANDIDATE FOR YOU HAVE. COMPLETED VOTING THE ENTIRE	AFTER YC										
 signifying your selection. 2 To vote in favor of a question, press the square is to the right of the word "NO." A green arrow will appear next to your selection, press the square again. The green arrow will disappear and you may make a new selection. 3 To change any selection, press the square again. The green arrow will disappear and you may make a new selection. 4 After you have completed all your selections, then press the cast vote button against it press the square of the machine. This electronically records all of your votes. 5 Part the curtains and exit the voting booth. WARNING that an improperly cast write-in vote will be void and not counted. When choosing a personal choice (write-in), whatever office you choose to put in a personal choice for, that is the oonly office to which the vote will be counted. Any improperly cast vote will not be counted. Please read the face of the ballot carefully before taking this option. Should you have any questions regarding the personal choice, please ask the district board worker before entering the voting booth. PERSONAL CHOICE (WRITE-IN) INSTRUCTIONS The following is a step-by-step procedure for casting a write-in vote. UPON ENTERING THE VOTING BOOTH , LOCATE THE OFFICE YOU WISH TO VOTE FOR (OFFICES WILL BE LISTED TO THE LEFT OF THE BALLOT) AND FOLLOW THIS ROW ACROSS TO THE PERSONAL CHOICE COLUMN AND PRESS THE BUTTON. 2 A GREEN ARROW - WILL BEGIN TO FLASH. (NOTE: THE "-" WILL CONTINUE TO FLASH UNTIL THE WRITE-IN IS COMPLETED). 3 AT THE BOTTOM OF THE BALLOT IS THE MAROON WRITE-IN KEYPAD, WHICH IS APPROXIMATELY WAIST HIGH. TYPE IN THE FIRST NAME OF THE SANDIDATE FOR WHOM YOU WISH TO VOTE. USE THE ARROW KEY FOR THE SPACE. THEN TYPE IN THE LAST NAME. NOW PRESS "ENTER" WHICH IS LOCATED ON THE PAD. IF AN ERROR ON THE WRITE-IN IS MADE - BEFORE YOU PRESS "ENTER" ON THE WRITE-IN KEYPAD - PRESS THE ARROW KEY FO THE LEFT OF THE BALLOT IS THE ARROW KEY TO THE RIGHT	AFTER YC										
 signifying your selection. 2 To vote in favor of a question, press the square □ to the right of the word "YES." To vote against it, press the square □ to the right of the word "NO." A green arrow → will appear next to your selection. 3 To change any selection, press the square □ again. The green arrow will disappear and you may make a new selection. 4 After you have completed all your selections, then press the cast vote button ^{CAST} located in the lower right hand corner of the machine. This electronically records all of your votes. 5 Part the curtains and exit the voting booth. WARNING that an improperly cast write-in vote will be void and not counted. When choosing a personal choice (write-in), whatever office you choose to put in a personal choice for, that is the only office to which the vote will be counted. Any improperly cast vote will not be counted. Please read the face of the ballot carefully before taking this option. Should you have any questions regarding the personal choice, please ask the district board worker before entering the voting booth. PERSONAL CHOICE (WRITE-IN) INSTRUCTIONS The following is a step-by-step procedure for casting a write-in vote. UPON ENTERING THE VOTING BOOTH, LOCATE THE OFFICE YOU WISH TO VOTE FOR (OFFICES WILL BE LISTED TO THE LEFT OF THE BALLOT) AND FOLLOW THIS ROW ACROSS TO THE PERSONAL CHOICE COLUMN AND PRESS THE BUTTON. 2 A GREEN ARROW → WILL BEGIN TO FLASH. (NOTE: THE "-" WILL CONTINUE TO FLASH UNTIL THE WRITE-IN IS COMPLETED). 3 AT THE BOTTOM OF THE BALLOT IS THE MAROON WRITE-IN KEYPAD, WHICH IS APPROXIMATELY WAIST HIGH. TYPE IN THE FIRST NAME OF THE CANDIDATE FOR WHOM YOU WISH TO VOTE. USE THE ARROW KEY FOR THE SPACE. THEN TYPE IN THE LAST NAME. NOW PRESS "ENTER" WHICH IS LOCATED ON THE PAD. IF AN ERROR ON THE WRITE-IN IS MADE - BEFORE YOU PRESS "THE ARROW KEY TO THE RIGHT. 	_										
 signifying your selection. To vote in favor of a question, press the square □ to the right of the word "YES." To vote against it, press the square □ to the right of the word "NO." A green arrow → will appear next to your selection. To change any selection, press the square □ again. The green arrow will disappear and you may make a new selection. After you have completed all your selections, then press the cast vote button will disappear and you may make a new selection. After you have completed all your selections, then press the cast vote button will disappear and you may make a new selection. After you have completed all your selections, then press the cast vote button will be cated in the lower right hand corner of the machine. This electronically records all of your votes. Part the curtains and exit the voting booth. 											
 signifying your selection. 2 To vote in favor of a question, press the square to the right of the word "YES." To vote against it, press the square to the right of the word "NO." A green arrow will appear next to your selection. 3 To change any selection, press the square again. The green arrow will disappear and you may make a new selection. 4 After you have completed all your selections, then press the cast vote button against it, press the square of the machine. This electronically records all of your votes. 5 Part the curtains and exit the voting booth. WARNING that an improperly cast write-in vote will be void and not counted. When choosing a personal choice (write-in), whatever office you choose to put in a personal choice for, that is the only office to which the vote will be counted. Any improperly cast vote will not be counted. Please read the face of the ballot carefully before taking this option. Should you have any questions regarding the personal choice, please ask the district board worker before entering the voting booth. PERSONAL CHOICE (WRITE-IN) INSTRUCTIONS The following is a step-by-step procedure for casting a write-in vote. 1 UPON ENTERING THE VOTING BOOTH, LOCATE THE OFFICE YOU WISH TO VOTE FOR (OFFICES WILL BE LISTED TO THE LEFT OF THE BALLOT) AND FOLLOW THIS ROW ACROSS TO THE PERSONAL CHOICE COLUMN AND PRESS THE BUTTON. 2 A GREEN ARROW – WILL BEGIN TO FLASH. (NOTE: THE "-" WILL CONTINUE TO FLASH UNTIL THE WRITE-IN IS COMPLETED). 3 A THE BOTTOM OF THE BALLOT IS THE MAROON WRITE-IN KEYPAD, WHICH IS APPROXIMATELY WAIST HIGH. TYPE IN THE FIRST NAME OF THE CANDIDATE FOR WHOM YOU WISH TO VOTE. USE THE ARROW KEY FOR THE SPACE. THEN TYPE IN THE LAST NAME. NOW PRESS "ENTER" WHICH IS LOCATED ON THE PAD. IF AN ERROR ON THE WRITE-IN IS MADE - BEFORE YOU PRESS "ENTER" ON THE	CLEARED										
 signifying your selection. 2 To vote in favor of a question, press the square □ to the right of the word "YES." To vote against it, press the square □ to the right of the word "NO." A green arrow - will appear next to your selection. 3 To change any selection, press the square □ again. The green arrow will disappear and you may make a new selection. 4 After you have completed all your selections, then press the cast vote button ^{CAST}/_{VOTE} located in the lower right hand corner of the machine. This electronically records all of your votes. 5 Part the curtains and exit the voting booth. WARNING that an improperly cast write-in vote will be void and not counted. When choosing a personal choice (write-in), whatever office you choose to put in a personal choice for, that is the only office to which the vote will be counted. Any improperly cast vote will not be counted. Please read the face of the ballot carefully before taking this option. Should you have any questions regarding the personal choice, please ask the district board worker before entering the voting booth. PERSONAL CHOICE (WRITE-IN) INSTRUCTIONS The following is a step-by-step procedure for casting a write-in vote. UPON ENTERING THE VOTING BOOTH, LOCATE THE OFFICE YOU WISH TO VOTE FOR (OFFICES WILL BE LISTED TO THE LEFT OF THE BALLOT) AND FOLLOW THIS ROW ACROSS TO THE PERSONAL CHOICE COLUMN AND PRESS THE BUTTON. 2 A GREEN ARROW - WILL BEGIN TO FLASH. (NOTE: THE "-" WILL CONTINUE TO FLASH UNTIL THE WRITE-IN IS COMPLETED). 3 AT THE BOTTOM OF THE BALLOT IS THE MAROON WRITE-IN KEYPAD, WHICH IS APPROXIMATELY WAIST HIGH. TYPE IN THE FIRST NAME OF THE CANDIDATE FOR WHOM YOU WISH TO VOTE. USE THE ARROW KEY FOR THE SPACE. THEN TYPE IN THE LAST NAME. NOW PRESS "ENTER" WHICH IS LOCATED ON THE PAD. 											
 signifying your selection. 2 To vote in favor of a question, press the square □ to the right of the word "YES." To vote against it, press the square □ to the right of the word "NO." A green arrow → will appear next to your selection. 3 To change any selection, press the square □ again. The green arrow will disappear and you may make a new selection. 4 After you have completed all your selections, then press the cast vote button votes. 5 Part the curtains and exit the voting booth. WARNING that an improperly cast write-in vote will be void and not counted. When choosing a personal choice (write-in), whatever office you choose to put in a personal choice for, that is the only office to which the vote will be counted. Any improperly cast vote will not be counted. Please read the face of the ballot carefully before taking this option. Should you have any questions regarding the personal choice, please ask the district board worker before entering the voting booth. PERSONAL CHOICE (WRITE-IN) INSTRUCTIONS The following is a step-by-step procedure for casting a write-in vote. UPON ENTERING THE VOTING BOOTH, LOCATE THE OFFICE YOU WISH TO VOTE FOR (OFFICES WILL BE LISTED TO THE LEFT OF THE BALLOT) AND FOLLOW THIS ROW ACROSS TO THE PERSONAL CHOICE COLUMN AND PRESS THE BUTTON. 2 A GREEN ARROW → WILL BEGIN TO FLASH. (NOTE: THE "-" WILL CONTINUE TO FLASH UNTIL THE WRITE-IN IS COMPLETED). 3 AT THE BOTTOM OF THE BALLOT IS THE MAROON WRITE-IN KEYPAD, WHICH IS APPROXIMATELY WAIST HIGH. TYPE IN THE FIRST NAME OF THE CANDIDATE FOR											
 signifying your selection. 2 To vote in favor of a question, press the square □ to the right of the word "YES." To vote against it, press the square □ to the right of the word "NO." A green arrow - will appear next to your selection. 3 To change any selection, press the square □ again. The green arrow will disappear and you may make a new selection. 4 After you have completed all your selections, then press the cast vote button votes. 5 Part the curtains and exit the voting booth. WARNING that an improperly cast write-in vote will be void and not counted. When choosing a personal choice (write-in), whatever office you choose to put in a personal choice for, that is the only office to which the vote will be counted. Any improperly cast vote will not be counted. Please read the face of the ballot carefully before taking this option. Should you have any questions regarding the personal choice, please ask the district board worker before entering the voting booth. PERSONAL CHOICE (WRITE-IN) INSTRUCTIONS The following is a step-by-step procedure for casting a write-in vote. 1 UPON ENTERING THE VOTING BOOTH, LOCATE THE OFFICE YOU WISH TO VOTE FOR (OFFICES WILL BE LISTED TO THE LEFT OF THE BALLOT) AND FOLLOW THIS ROW ACROSS TO THE PERSONAL CHOICE COLUMN AND PRESS THE BUTTON. 2 A GREEN ARROW – WILL BEGIN TO FLASH. (NOTE: THE "-" WILL CONTINUE TO FLASH UNTIL THE WRITE-IN IS COMPLETED). 3 AT THE BOTTOM OF THE BALLOT IS THE MAROON WRITE-IN KEYPAD, WHICH IS	-										
 signifying your selection. 2 To vote in favor of a question, press the square to the right of the word "NO." A green arrow will appear next to your selection. 3 To change any selection, press the square again. The green arrow will disappear and you may make a new selection. 4 After you have completed all your selections, then press the cast vote button against it he lower right hand corner of the machine. This electronically records all of your votes. 5 Part the curtains and exit the voting booth. WARNING that an improperly cast write-in vote will be void and not counted. When choosing a personal choice (write-in), whatever office you choose to put in a personal choice for, that is the only office to which the vote will be counted. Any improperly cast vote will not be counted. Please read the face of the ballot carefully before taking this option. Should you have any questions regarding the personal choice, please ask the district board worker before entering the voting booth. PERSONAL CHOICE (WRITE-IN) INSTRUCTIONS The following is a step-by-step procedure for casting a write-in vote. 1 UPON ENTERING THE VOTING BOOTH, LOCATE THE OFFICE YOU WISH TO VOTE FOR (OFFICES WILL BE LISTED TO THE LEFT OF THE BALLOT) AND FOLLOW THIS ROW ACROSS TO THE PERSONAL CHOICE COLUMN AND PRESS THE BUTTON. 2 A GREEN ARROW — WILL BEGIN TO FLASH. (NOTE: THE "-" WILL CONTINUE TO	3 AT THE B										
 signifying your selection. 2 To vote in favor of a question, press the square □ to the right of the word "YES." To vote against it, press the square □ to the right of the word "NO." A green arrow ← will appear next to your selection. 3 To change any selection, press the square □ again. The green arrow will disappear and you may make a new selection. 4 After you have completed all your selections, then press the cast vote button ^{CAST} located in the lower right hand corner of the machine. This electronically records all of your votes. 5 Part the curtains and exit the voting booth. WARNING that an improperly cast write-in vote will be void and not counted. When choosing a personal choice (write-in), whatever office you choose to put in a personal choice for, that is the only office to which the vote will be counted. Any improperly cast vote will not be counted. Please read the face of the ballot carefully before taking this option. Should you have any questions regarding the personal choice, please ask the district board worker before entering the voting booth. PERSONAL CHOICE (WRITE-IN) INSTRUCTIONS The following is a step-by-step procedure for casting a write-in vote. 1 UPON ENTERING THE VOTING BOOTH, LOCATE THE OFFICE YOU WISH TO VOTE FOR (OFFICES WILL BE LISTED TO THE LEFT OF THE BALLOT) AND FOLLOW THIS 											
 signifying your selection. 2 To vote in favor of a question, press the square □ to the right of the word "YES." To vote against it, press the square □ to the right of the word "NO." A green arrow ← will appear next to your selection. 3 To change any selection, press the square □ again. The green arrow will disappear and you may make a new selection. 4 After you have completed all your selections, then press the cast vote button ^{CAST} located in the lower right hand corner of the machine. This electronically records all of your votes. 5 Part the curtains and exit the voting booth. WARNING that an improperly cast write-in vote will be void and not counted. When choosing a personal choice (write-in), whatever office you choose to put in a personal choice for, that is the only office to which the vote will be counted. Any improperly cast vote will not be counted. Please read the face of the ballot carefully before taking this option. Should you have any questions regarding the personal choice, please ask the district board worker before entering the voting booth. PERSONAL CHOICE (WRITE-IN) INSTRUCTIONS The following is a step-by-step procedure for casting a write-in vote. 1 UPON ENTERING THE VOTING BOOTH, LOCATE THE OFFICE YOU WISH TO VOTE 	•										
 signifying your selection. 2 To vote in favor of a question, press the square □ to the right of the word "YES." To vote against it, press the square □ to the right of the word "NO." A green arrow - will appear next to your selection. 3 To change any selection, press the square □ again. The green arrow will disappear and you may make a new selection. 4 After you have completed all your selections, then press the cast vote button ^{CAST}/_{VOTE} located in the lower right hand corner of the machine. This electronically records all of your votes. 5 Part the curtains and exit the voting booth. WARNING that an improperly cast write-in vote will be void and not counted. When choosing a personal choice (write-in), whatever office you choose to put in a personal choice for, that is the only office to which the vote will be counted. Any improperly cast vote will not be counted. Please read the face of the ballot carefully before taking this option. Should you have any questions regarding the personal choice, please ask the district board worker before entering the voting booth. 											
 signifying your selection. 2 To vote in favor of a question, press the square to the right of the word "YES." To vote against it, press the square to the right of the word "NO." A green arrow will appear next to your selection. 3 To change any selection, press the square again. The green arrow will disappear and you may make a new selection. 4 After you have completed all your selections, then press the cast vote button against the lower right hand corner of the machine. This electronically records all of your votes. 5 Part the curtains and exit the voting booth. 	The followi										
 signifying your selection. 2 To vote in favor of a question, press the square □ to the right of the word "YES." To vote against it, press the square □ to the right of the word "NO." A green arrow ← will appear next to your selection. 3 To change any selection, press the square □ again. The green arrow will disappear and you may make a new selection. 4 After you have completed all your selections, then press the cast vote button ^{CAST} located in the lower right hand corner of the machine. This electronically records all of your votes. 5 Part the curtains and exit the voting booth. WARNING that an improperly cast write-in vote will be void and not counted. When choosing a personal choice (write-in), whatever office you choose to put in a personal choice for, that is the only office to which the vote will be counted. Any improperly cast vote will not be counted. Please read the face of the ballot carefully before taking this option. Should you have any questions regarding the personal choice, please ask the district board worker before entering 											
 signifying your selection. 2 To vote in favor of a question, press the square is to the right of the word "YES." To vote against it, press the square is to the right of the word "NO." A green arrow will appear next to your selection. 3 To change any selection, press the square is again. The green arrow will disappear and you may make a new selection. 4 After you have completed all your selections, then press the cast vote button is located in the lower right hand corner of the machine. This electronically records all of your votes. 5 Part the curtains and exit the voting booth. 	Please read questions reg										
 signifying your selection. 2 To vote in favor of a question, press the square □ to the right of the word "YES." To vote against it, press the square □ to the right of the word "NO." A green arrow ← will appear next to your selection. 3 To change any selection, press the square □ again. The green arrow will disappear and you may make a new selection. 4 After you have completed all your selections, then press the cast vote button ^{CAST}/_{VOTE} located in the lower right hand corner of the machine. This electronically records all of your votes. 5 Part the curtains and exit the voting booth. 	personal choi										
 signifying your selection. 2 To vote in favor of a question, press the square □ to the right of the word "YES." To vote against it, press the square □ to the right of the word "NO." A green arrow ← will appear next to your selection. 3 To change any selection, press the square □ again. The green arrow will disappear and you may make a new selection. 4 After you have completed all your selections, then press the cast vote button CAST VOTE located in the lower right hand corner of the machine. This electronically records all of your votes. 											
 signifying your selection. 2 To vote in favor of a question, press the square □ to the right of the word "YES." To vote against it, press the square □ to the right of the word "NO." A green arrow ← will appear next to your selection. 3 To change any selection, press the square □ again. The green arrow will disappear and you may make a new selection. 4 After you have completed all your selections, then press the cast vote button VOTE located in 	_										
 signifying your selection. 2 To vote in favor of a question, press the square □ to the right of the word "YES." To vote against it, press the square □ to the right of the word "NO." A green arrow ← will appear next to your selection. 3 To change any selection, press the square □ again. The green arrow will disappear and you may make a new selection. 	4 After you have completed all your selections, then press the cast vote button vote located in										
 signifying your selection. 2 To vote in favor of a question, press the square □ to the right of the word "YES." To vote against it, press the square □ to the right of the word "NO." A green arrow ← will appear next to your selection. 	may make a new selection.										
signifying your selection.	-										
	2 To vote in against it, p										

INSTRUCTIONS FOR VOTING







Brett A Radi. Brett A. Radi, County Clerk

 \bigcirc

General Election	REPUBLICAN Column 1	J	DEMOCRATIC Column 2	NOMINATION BY PETITION Column 3	
Governor and Lieutenant Governor Vote for One Slate	Chris CHRISTIE Kimberly M. Guadagno	7	Barbara BUONO Milly Silva	7	William ARAUJO Maria Salamanca Peace and Freedom
State Senate 21st Legislative District Vote for One	Thomas H. KEAN, Jr.	9	Michael KOMONDY	9	
New Jersey Assembly 21st Legislative District	Jon BRAMNICK	10	Norman W. ALBERT	10	
Vote for Two	Nancy MUNOZ	11	Jill Anne LAZARE	11	
Sheriff Vote for One	Frank PROVENZANO	12	Richard E. ARLINE	12	
Board of Chosen Freeholders Vote for One	Patricia WALSH	13	Keiona R. MILLER	13	
Mayor Unexpired Term Vote for One	Stephen K. POTE	14	No Nomination Made		
Borough Council	William NEHLS	15	No Nomination Made		
Vote for Two	Dianna BECK-CLEMENS	16	No Nomination Made		
Borough Council Unexpired Term Vote for One	Robert L. GIBBS	17	No Nomination Made		

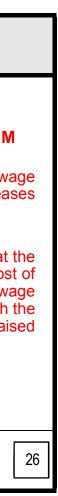
PUBLIC QUESTIONS TO BE VOTED UPON							
<section-header><section-header><section-header><text><text><text></text></text></text></section-header></section-header></section-header>	<section-header><section-header><section-header><text><text><text></text></text></text></section-header></section-header></section-header>						
YES 26 NO 26	YES 26 NO						

SCHOOL ELECTION - WATCHUNG SCHOOL DISTRICT

School Election NOMINATION BY PETITION		NOMINATION BY PETITION	NOMINATION BY PETITION	NOMINATION BY PETITION	PERSONAL CHOICE	
		BOROUGH O	F WATCHUNG			
	Jeffrey BONNER 35	Thomas P. SICOLA 35	Georgia GLASSER-NEHLS 35	David F. SCHARF 35	Write In (Use keyboard below)35	
For Membership to the Board of Education Full Three Year Term Vote for Three					Write In (Use keyboard below)	
Vote for Three					Write In (Use keyboard below)	

\bigcirc \bigcirc **OFFICIAL MACHINE BALLOT - GENERAL ELECTION** TUESDAY, NOVEMBER 5, 2013, SOMERSET COUNTY, NEW JERSEY **BOROUGH OF WATCHUNG**

	NOMINATION BY PETITION Column 4	NOMINATION BY PETITION Column 5	NOMINATION BY PETITION Column 6	NOMINATION BY PETITION Column 7
7	Kenneth R. KAPLAN Brenda Bell Libertarian Party	Jeff BOSS Robert B. Thorne NSA Did 911	Steven 7 WELZER Patricia Alessandrini Green Party	Diane W. SARE Bruce Todd Glass-Steagall Now



	NOMINATION BY PETITION Column 8	PERSONAL CHOIC	CE
7	Hank SCHROEDER Patricia Moschella Don't Look Back	Write In (Use keyboard below)	7
		Write In (Use keyboard below)	9
		Write In (Use keyboard below)	10
		Write In (Use keyboard below)	11
		Write In (Use keyboard below)	12
		Write In (Use keyboard below)	13
		Write In (Use keyboard below)	14
		Write In (Use keyboard below)	15
		Write In (Use keyboard below)	16
		Write In (Use keyboard below)	17

INSTRUCTIONS FOR VOTING										
1 Press the square □ to the right of the candidate of your choice. A green arrow will appear signifying your selection.										
2 To vote in favor of a question, press the square □ to the right of the word "YES." To vote against it, press the square □ to the right of the word "NO." A green arrow ← will appear next to your selection.										
3 To change any selection, press the square \Box again. The green arrow will disappear and you may make a new selection.										
4 After you have completed all your selections, then press the cast vote button located in the lower right hand corner of the machine. This electronically records all of your votes.										
5 Part the curtains and exit the voting booth.										
WARNING that an improperly cast write-in vote will be void and not counted. When choosing a personal choice (write-in), whatever office you choose to put in a personal choice for, that is the only office to which the vote will be counted. Any improperly cast vote will not be counted. Please read the face of the ballot carefully before taking this option. Should you have any questions regarding the personal choice, please ask the district board worker before entering the voting booth.										
PERSONAL CHOICE (WRITE-IN) INSTRUCTIONS The following is a step-by-step procedure for casting a write-in vote.										
1 UPON ENTERING THE VOTING BOOTH, LOCATE THE OFFICE YOU WISH TO VOTE FOR (OFFICES WILL BE LISTED TO THE LEFT OF THE BALLOT) AND FOLLOW THIS ROW ACROSS TO THE PERSONAL CHOICE COLUMN AND PRESS THE BUTTON.										
2 A GREEN ARROW ← WILL BEGIN TO FLASH. (NOTE: THE "←" WILL CONTINUE TO FLASH UNTIL THE WRITE-IN IS COMPLETED).										
3 AT THE BOTTOM OF THE BALLOT IS THE MAROON WRITE-IN KEYPAD, WHICH IS APPROXIMATELY WAIST HIGH. TYPE IN THE FIRST NAME OF THE CANDIDATE FOR WHOM YOU WISH TO VOTE. USE THE ARROW KEY FOR THE SPACE. THEN TYPE IN THE LAST NAME. NOW PRESS "ENTER" WHICH IS LOCATED ON THE PAD.										
IF AN ERROR ON THE WRITE-IN IS MADE - BEFORE YOU PRESS "ENTER" ON THE WRITE-IN KEYPAD - PRESS THE ARROW KEY TO THE LEFT UNTIL THE ERROR IS CLEARED AND THEN RE-TYPE THE NAME. TO MAKE A SPACE, PRESS THE ARROW KEY TO THE RIGHT.										
AFTER YOU HAVE COMPLETED VOTING THE ENTIRE BALLOT, PRESS THE ORANGE										
DO NOT PRESS THE CAST VOTE BUTTON UNTIL YOU ARE SURE YOU ARE FINISHED VOTING.										
∢ II → A B C D E F G H I J K L M O O										
ENTER N O P Q R S T U V W X Y Z O O										

